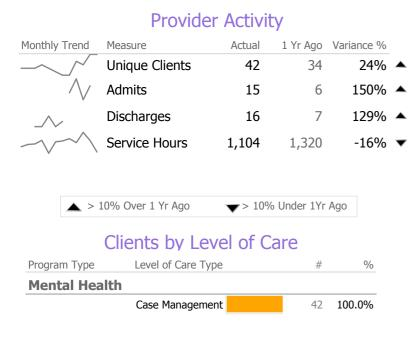
Community Health Center Inc.

Middletown, CT

Reporting Period: July 2017 - June 2018 (Data as of Sep 18, 2018)



Consumer Satisfaction Survey (Based on 20 FY17 Surveys)



Client Demographics

Age 18-25 || 26-34 || 35-44 || 45-54 || 55-64 ||

Ethnicity Non-Hispanic Unknown Hispanic-Other Hispanic-Cuban Hispanic-Mexican Hisp-Puerto Rican

	#	# % St		te Avg	Gender		#	%	State Avg	
	2	5%		13%	Female		25	60%	۸	40%
	7	17%		24%	Male		17	40%	\mathbf{v}	60%
	6	14%		20%	Transgender					0%
	8	19%		21%						
	17	40%		16%						
	2	5%		5%	Race		#	%	Sta	ate Avg
					White/Caucasian		35	83%		64%
	#	%	State	e Avg	Black/African American		6	14%		17%
L	39	93%		72%	Multiple Races		1	2%		1%
	2	5%		7%	Am. Indian/Native Alaskan					1%
	1	2%		7%	Asian					1%
				0%	Hawaiian/Other Pacific Islander					0%
					Other				▼	13%
				1%	Unknown					4%
			▼	12%						
_										
	Unique C	lients	Sta	te Avg	\Rightarrow 10% Over State Avg \forall > 10% Under State Avg				Avg	

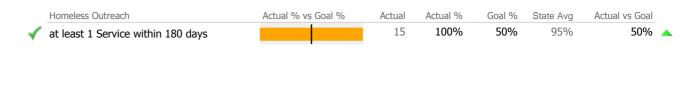
Case Management 302294

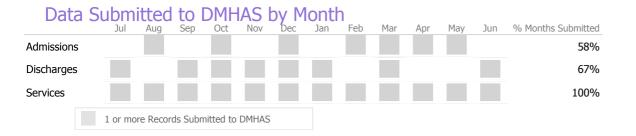
Community Health Center Inc. Mental Health - Case Management - Outreach & Engagement

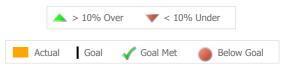
Program Activity

Measure	Actual	1 Yr Ago	Variance %	
Unique Clients	42	34	24%	▲
Admits	15	6	150%	
Discharges	16	7	129%	
Service Hours	1,104	1,320	-16%	•

Service Engagement







* State Avg based on 39 Active Outreach & Engagement Programs