Connecticut Dept of Mental Health and Addiction Services
Provider Quality Dashboard

Reporting Period: July 2017 - June 2018 (Data as of Sep 18, 2018)

Provider Activity

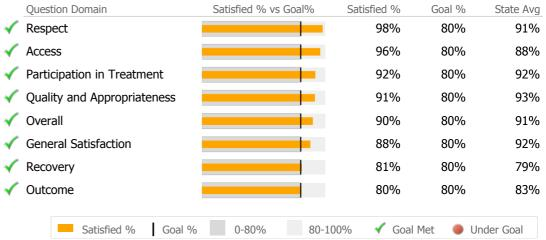




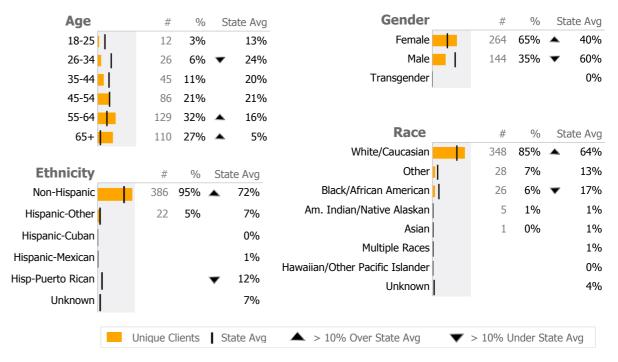
Clients by Level of Care

Program Type	Level of Care Type	#	%
Mental Health			
	Outpatient	408	100.0%

Consumer Satisfaction Survey (Based on 49 FY17 Surveys)



Client Demographics



326 Washington St. OP 401-210

Backus Hospital

Mental Health - Outpatient - Standard Outpatient

Connecticut Dept of Mental Health and Addiction Services Program Quality Dashboard

Reporting Period: July 2017 - June 2018 (Data as of Sep 18, 2018)

Program Activity

Measure	Actual	1 Yr Ago	Variance %	
Unique Clients	408	448	-9%	
Admits	28	47	-40%	•
Discharges	26	69	-62%	•
Service Hours	723	3,674	-80%	•

Data Submission Quality

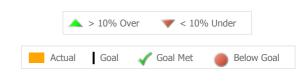
Data Entry	Actual	State Avg
Valid NOMS Data	84%	94%
On-Time Periodic	Actual	State Avg
6 Month Updates	0%	69%
Cooccurring	Actual	State Avg
✓ MH Screen Complete	100%	88%
✓ SA Screen Complete	100%	88%
,		
Diagnosis	Actual	State Avg
✓ Valid Axis I Diagnosis	100%	97%
√ Valid Axis V GAF Score	99%	89%

Discharge Outcomes



Data Submitted to DMHAS by Month





^{*} State Avg based on 93 Active Standard Outpatient Programs