#### **Applied Behavioral Rehab Research Institute Inc**

Bridgeport, CT

Connecticut Dept of Mental Health and Addiction Services Provider Quality Dashboard

Reporting Period: July 2017 - June 2018 (Data as of Sep 18, 2018)

#### **Provider Activity Client Demographics** 1 Yr Ago Variance % Monthly Trend Measure Actual Gender Age State Avg State Avg **Unique Clients** 11 6 83% 🔺 18-25 11 100% 60% 13% Male 600% Admits 7 1 40% 26-34 24% Female Discharges 6 2 200% Transgender 0% 35-44 20% 45-54 55% 21% Service Hours 55-64 3 **27%** 16% Bed Days **-11%** ▼ 1,626 1,822 Race % State Avg 65+ 5% Black/African American 17% **Ethnicity** White/Caucasian 64% State Avg > 10% Under 1Yr Ago > 10% Over 1 Yr Ago Other 18% 13% Non-Hispanic 7 64% 72% Multiple Races 9% 1% Hisp-Puerto Rican 27% 12% Clients by Level of Care Am. Indian/Native Alaskan 1% Hispanic-Mexican 9% 1% Program Type Level of Care Type % Asian 1% Hispanic-Cuban 0% Hawaiian/Other Pacific Islander 0% **Mental Health** 7% Hispanic-Other Unknown 4% **Residential Services** 11 100.0% Unknown 7% Unique Clients State Avg ▲ > 10% Over State Avg > 10% Under State Avg

Survey Data Not Available

#### Homes for the Brave 134-250

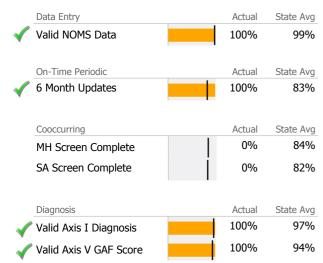
Applied Behavioral Rehab Research Institute Inc Mental Health - Residential Services - Supervised Apartments Connecticut Dept of Mental Health and Addiction Services Program Quality Dashboard

Reporting Period: July 2017 - June 2018 (Data as of Sep 18, 2018)

## **Program Activity**

Measure	Actual	1 Yr Ago	Variance %	
Unique Clients	11	6	83%	•
Admits	7	1	600%	•
Discharges	6	2	200%	•
Bed Days	1,626	1,822	-11%	•

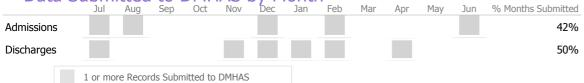
# **Data Submission Quality**

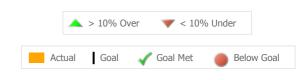


### **Discharge Outcomes**



Data Submitted to DMHAS by Month





<sup>\*</sup> State Avg based on 62 Active Supervised Apartments Programs