Alliance For Living

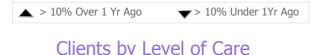
New London, CT

Connecticut Dept of Mental Health and Addiction Services Provider Quality Dashboard

Reporting Period: July 2017 - June 2018 (Data as of Sep 18, 2018)

Provider Activity


Monthly Trend	Measure	Actual	1 Yr Ago	Variance %	
	Unique Clients	10	10	0%	
	Admits	2	3	-33%	•
	Discharges		2	-100%	•
\\\\\\\\\\\\\\\\\\\\\\\\\\\\\\\\\\\\\\	Service Hours	326	160	104%	•



Program Type	Level of Care Type		#	%
Mental Health				
	Case Management		10	100.0%



Client Demographics



BOS 193 Units New London

Alliance For Living

Mental Health - Case Management - Supportive Housing - Scattered Site

Connecticut Dept of Mental Health and Addiction Services Program Quality Dashboard

Reporting Period: July 2017 - June 2018 (Data as of Sep 18, 2018)

Program Activity

Measure	Actual	1 Yr Ago	Variance %	
Unique Clients	10	10	0%	
Admits	2	3	-33%	7
Discharges	-	2	-100%	7
Service Hours	326	160	104% 🔺	

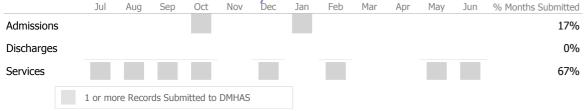
Recovery

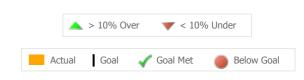
	National Recovery Measures (NOMS)	Actual % vs Goal %	Actual	Actual %	Goal %	State Avg	Actual vs Goal
\	Stable Living Situation		9	90%	85%	85%	5%
	Service Utilization						
		Actual % vs Goal %	Actual	Actual %	Goal %	State Avg	Actual vs Goal
	Clients Receiving Services		10	100%	90%	96%	10%

Data Submission Quality

Data Entry	Actual	State Avg
Valid NOMS Data	96%	98%
On-Time Periodic	Actual	State Avg
6 Month Updates	89%	85%

Data Submitted to DMHAS by Month





^{*} State Avg based on 74 Active Supportive Housing – Scattered Site Programs