Thames Valley Council for Comm Action Inc

Jewett City, CT

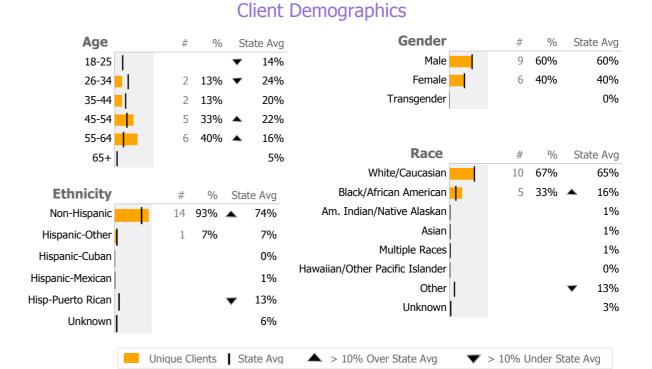
Connecticut Dept of Mental Health and Addiction Services Provider Quality Dashboard

Reporting Period: July 2016 - June 2017 (Data as of Sep 13, 2017)

Provider Activity 1 Yr Ago Variance % Monthly Trend Measure Actual **Unique Clients** 15 15 0% Admits Discharges Service Hours 807 790 2% > 10% Over 1 Yr Ago > 10% Under 1Yr Ago Clients by Level of Care Program Type Level of Care Type % **Mental Health**

Case Management

15 100.0%



Survey Data Not Available

Next Step Supportive Hsg301551

Thames Valley Council for Comm Action Inc

Mental Health - Case Management - Supportive Housing - Scattered Site

Connecticut Dept of Mental Health and Addiction Services Program Quality Dashboard

Reporting Period: July 2016 - June 2017 (Data as of Sep 13, 2017)

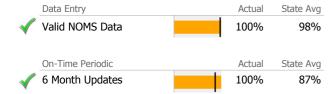
Program Activity

Measure	Actual	1 Yr Ago	Variance %	
Unique Clients	15	15	0%	
Admits	-	-		
Discharges	-	-		
Service Hours	807	790	2%	

Recovery

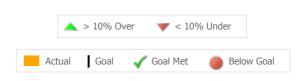
	National Recovery Measures (NOMS)	Actual % vs Goal %	Actual	Actual %	Goal %	State Avg	Actual vs Goal
1	Stable Living Situation		15	100%	85%	85%	15%
	Service Utilization						
		Actual % vs Goal %	Actual	Actual %	Goal %	State Avg	Actual vs Goal
1	Clients Receiving Services		15	100%	90%	97%	10%

Data Submission Quality



Data Submitted to DMHAS by Month





^{*} State Avg based on 69 Active Supportive Housing – Scattered Site Programs