Thames River Community Services

Norwich, CT

Connecticut Dept of Mental Health and Addiction Services Provider Quality Dashboard

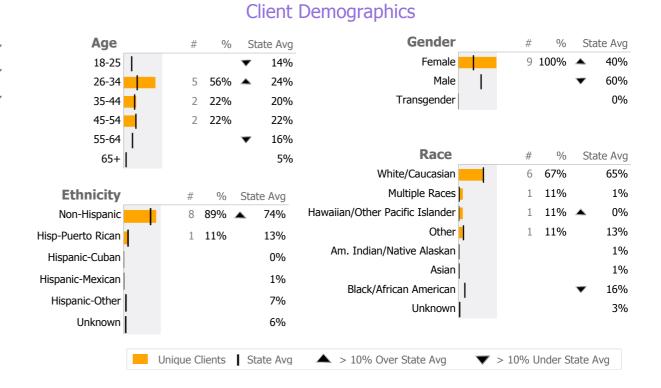
Reporting Period: July 2016 - June 2017 (Data as of Sep 13, 2017)

Provider Activity Monthly Trend 1 Yr Ago Variance % Measure Actual **Unique Clients** 9 11 -18% ▼ **-100%** ▼ Admits 2 Discharges **-100%** ▼ Service Hours -7% 283 304 > 10% Over 1 Yr Ago > 10% Under 1Yr Ago Clients by Level of Care Program Type Level of Care Type % **Mental Health**

Case Management

9

100.0%



Survey Data Not Available

Next Step Scattered Site Program

Thames River Community Services

Mental Health - Case Management - Supportive Housing - Scattered Site

Connecticut Dept of Mental Health and Addiction Services Program Quality Dashboard

Reporting Period: July 2016 - June 2017 (Data as of Sep 13, 2017)

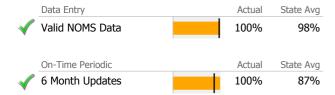
Program Activity

Measure	Actual	1 Yr Ago	Variance %	
Unique Clients	9	11	-18%	\blacksquare
Admits	-	2	-100%	•
Discharges	-	2	-100%	•
Service Hours	283	304	-7%	

Recovery

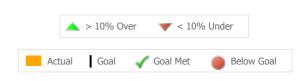
1	Clients Receiving Services		9	100%	90%	97%	10%	
		Actual % vs Goal %	Actual	Actual %	Goal %	State Avg	Actual vs Goal	
	Service Utilization							
1	Stable Living Situation		9	100%	85%	85%	15%	4
	National Recovery Measures (NOMS)	Actual % vs Goal %	Actual	Actual %	Goal %	State Avg	Actual vs Goal	

Data Submission Quality



Data Submitted to DMHAS by Month





^{*} State Avg based on 69 Active Supportive Housing – Scattered Site Programs