Supportive Environmental Living Facility Inc-SELF

Waterbury, CT

Connecticut Dept of Mental Health and Addiction Services Provider Quality Dashboard

Reporting Period: July 2016 - June 2017 (Data as of Sep 13, 2017)

Provider Activity





Clients by Level of Care

Program Type	Level of Care Type	#	%
Mental Health			
	Residential Services	56	100.0%

Consumer Satisfaction Survey (Based on 49 FY16 Surveys)



Client Demographics

Age	#	%	S	tate Avg	Gender	#	%	State	Avg
18-25			•	14%	Male	35	63%	(60%
26-34	3	5%	•	24%	Female	21	38%	4	40%
35-44	13	23%		20%	Transgender				0%
45-54	17	30%		22%					
55-64	18	32%	•	16%					
65+	5	9%		5%	Race	#	%	State	Avg
,					White/Caucasian	40	71%	(65%
Ethnicity	#	%	Sta	te Avg	Black/African American	15	27%	^	16%
Non-Hispanic	52	93%	_	74%	Other	1	2%	▼ :	13%
Hispanic-Other	2	4%		7%	Am. Indian/Native Alaskan				1%
Hisp-Puerto Rican	1	2%	•	13%	Asian				1%
Unknown	1	2%		6%	Multiple Races				1%
·	1	2 /0			Hawaiian/Other Pacific Islander				0%
Hispanic-Cuban				0%	Unknown				3%
Hispanic-Mexican				1%					
,									
	Unique C	Clients	Si	tate Avg	▲ > 10% Over State Avg	▼ > 10% l	Jnder S	tate Avg	9

19 Fourth St.ResSup 518-260

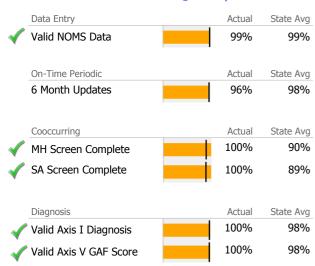
Supportive Environmental Living Facility Inc-SELF Mental Health - Residential Services - Residential Support Connecticut Dept of Mental Health and Addiction Services Program Quality Dashboard

Reporting Period: July 2016 - June 2017 (Data as of Sep 13, 2017)

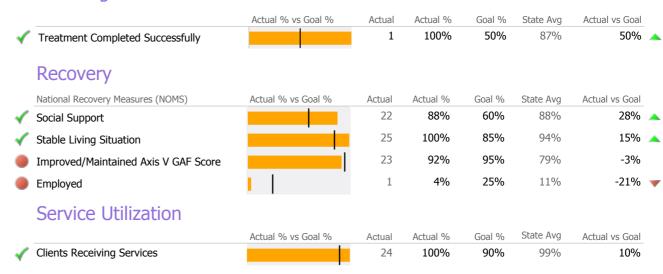
Program Activity

Measure	Actual	1 Yr Ago	Variance %
Unique Clients	25	25	0%
Admits	1	1	0%
Discharges	1	1	0%
Service Hours	2,311	3,412	-32% 🔻

Data Submission Quality

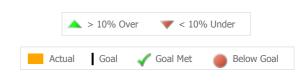


Discharge Outcomes



Data Submitted to DMHAS by Month





^{*} State Avg based on 39 Active Residential Support Programs

19 Fourth St. SupRes 518-251

Supportive Environmental Living Facility Inc-SELF

Mental Health - Residential Services - Supervised Apartments

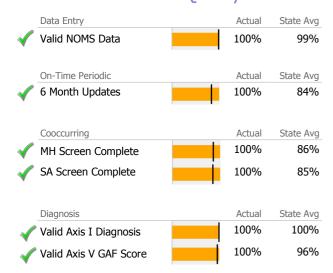
Connecticut Dept of Mental Health and Addiction Services Program Quality Dashboard

Reporting Period: July 2016 - June 2017 (Data as of Sep 13, 2017)

Program Activity

Measure	Actual	1 Yr Ago	Variance %	
Unique Clients	17	16	6%	
Admits	4	4	0%	
Discharges	5	3	67%	•
Bed Days	4,450	4,400	1%	

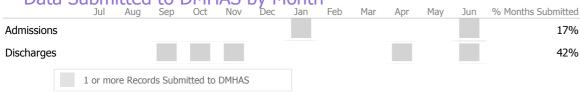
Data Submission Quality

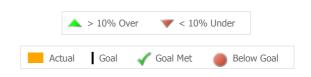


Discharge Outcomes



Data Submitted to DMHAS by Month





^{*} State Avg based on 70 Active Supervised Apartments Programs

47 PierpontStGeriSupRes518-252

Supportive Environmental Living Facility Inc-SELF

Mental Health - Residential Services - Supervised Apartments

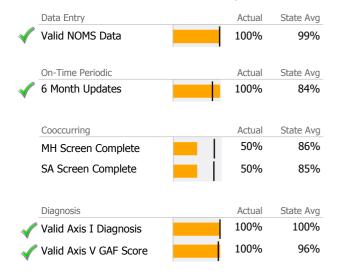
Connecticut Dept of Mental Health and Addiction Services Program Quality Dashboard

Reporting Period: July 2016 - June 2017 (Data as of Sep 13, 2017)

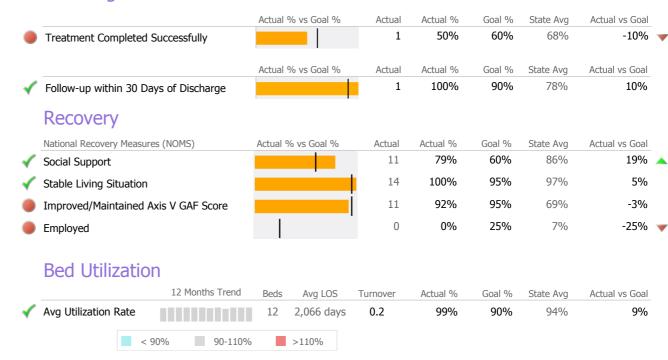
Program Activity

Measure	Actual	1 Yr Ago	Variance %	
Unique Clients	14	12	17%	•
Admits	2	-		
Discharges	2	-		
Bed Days	4,328	4,392	-1%	

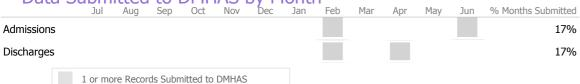
Data Submission Quality



Discharge Outcomes



Data Submitted to DMHAS by Month





^{*} State Avg based on 70 Active Supervised Apartments Programs