Stafford Family Services

Stafford, CT

Connecticut Dept of Mental Health and Addiction Services Provider Quality Dashboard

Reporting Period: July 2016 - June 2017 (Data as of Sep 13, 2017)

Provider Activity





Clients by Level of Care

Program Type	Level of Care Type	#	%
Addiction			
	Outpatient	104	100.0%

Consumer Satisfaction Survey (Based on 31 FY16 Surveys)



Client Demographics

Age	#	%	State Avg	Gender	#	%	State Avg
18-25	18	18%	14%	Male	57	55%	60%
26-34	24	24%	24%	Female	47	45%	40%
35-44	25	25%	20%	Transgender			0%
45-54	22	22%	22%				
55-64	7	7%	16%				
65+	5	5%	5%	Race	#	%	State Avg
				White/Caucasian	99	95%	▲ 65%
Ethnicity	#	%	State Avg	Asian	2	2%	1%
Non-Hispanic	102	98%	▲ 74%	Other	2	2%	▼ 13%
Hispanic-Other	1	1%	7%	Black/African American	1	1%	▼ 16%
Unknown	1	1%	6%	Am. Indian/Native Alaskan			1%
Hispanic-Cuban			0%	Multiple Races			1%
·				Hawaiian/Other Pacific Islander			0%
Hispanic-Mexican			1%	Unknown			3%
Hisp-Puerto Rican			▼ 13%				
_	Unique C	Clients	State Avg	▲ > 10% Over State Avg	▼ > 10% U	Jnder S	tate Avg

Substance Abuse Outpt. 947200

Stafford Family Services

Addiction - Outpatient - Standard Outpatient

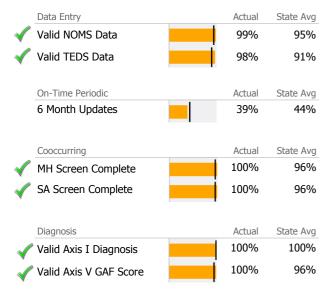
Connecticut Dept of Mental Health and Addiction Services Program Quality Dashboard

Reporting Period: July 2016 - June 2017 (Data as of Sep 13, 2017)

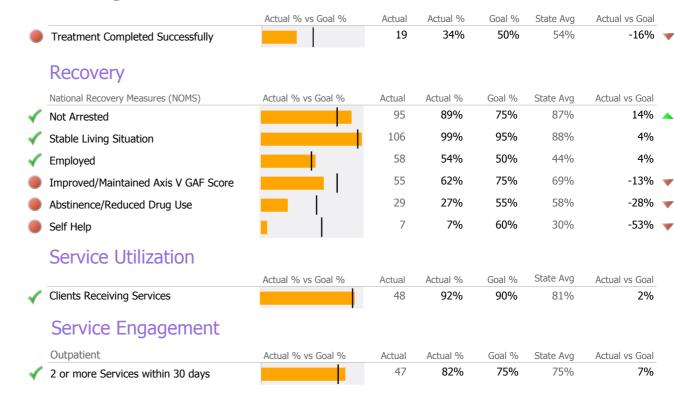
Program Activity

Measure	Actual	1 Yr Ago	Variance %	
Unique Clients	104	103	1%	
Admits	57	75	-24%	•
Discharges	56	57	-2%	
Service Hours	1,027	935	10%	

Data Submission Quality

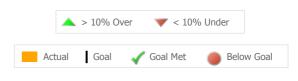


Discharge Outcomes



Data Submitted to DMHAS by Month

		Jul	Aug	Sep	Oct	Nov	Dec	Jan	Feb	Mar	Apr	May	Jun	% Months Submitted
Admissions														100%
Discharges														100%
Services														75%
	1 (or more	e Recor	ds Subr	nitted to	DMHAS								



^{*} State Avg based on 113 Active Standard Outpatient Programs