Connecticut Dept of Mental Health and Addiction Services Provider Quality Dashboard

Reporting Period: July 2016 - June 2017 (Data as of Sep 13, 2017)

Provider Activity

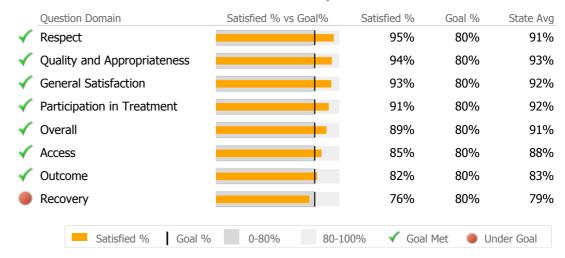




Clients by Level of Care

Program Type	Level of Care Type	#	%
Mental Healt	h		
	Case Management	352	24.3%
	Community Support	343	23.6%
	Residential Services	253	17.4%
	Social Rehabilitation	192	13.2%
	Employment Services	153	10.5%
	Recovery Support	73	5.0%
	Education Support	50	3.4%
	Housing Services	35	2.4%

Consumer Satisfaction Survey (Based on 152 FY16 Surveys)



Client Demographics

Age	#	%	State Avg	Gender	#	%	State Avg
18-25	89	10%	14%	Male	497	54%	60%
26-34	143	15%	24%	Female	428	46%	40%
35-44	146	16%	20%	Transgender			0%
45-54	264	29%	22%				
55-64	246	27%	▲ 16%				
65+	37	4%	5%	Race	#	%	State Avg
,				White/Caucasian	658	71%	65%
Ethnicity	#	%	State Avg	Black/African American	134	14%	16%
Non-Hispanic	802	87%	^ 74%	Other	74	8%	13%
Hisp-Puerto Rican	59	6%	13%	Multiple Races	23	2%	1%
Unknown	33	4%	6%	Am. Indian/Native Alaskan	19	2%	1%
Hispanic-Other	31	3%	7%	Unknown	11	1%	3%
	31	370		Asian	4	0%	1%
Hispanic-Cuban			0%	Hawaiian/Other Pacific Islander	2	0%	0%
Hispanic-Mexican			1%				
	Unique (Clients	State Avg	▲ > 10% Over State Avg	> 10% L	Inder St	ate Avg

ABI Case Management

Reliance Health, Inc.

Mental Health - Case Management - Standard Case Management

Connecticut Dept of Mental Health and Addiction Services Program Quality Dashboard

Reporting Period: July 2016 - June 2017 (Data as of Sep 13, 2017)

Program Activity

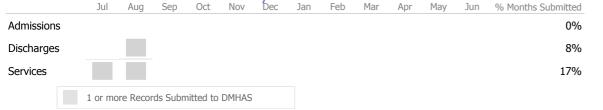
Measure	Actual	1 Yr Ago	Variance %	
Unique Clients	1	11	-91%	•
Admits	-	2	-100%	•
Discharges	1	10	-90%	•
Service Hours	-	169	-100%	•

Data Submission Quality

Data Entry	А	Actual	State Avg
√ Valid NOMS Data	10	00%	96%
On-Time Periodic	А	Actual	State Avg
6 Month Updates		N/A	73%

Discharge Outcomes







^{*} State Avg based on 31 Active Standard Case Management Programs

Bozrah 409-256

Reliance Health, Inc.

Mental Health - Residential Services - Supervised Apartments

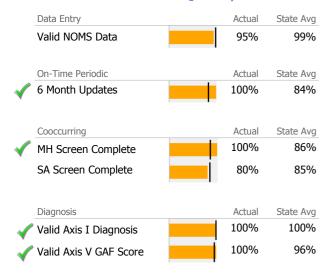
Connecticut Dept of Mental Health and Addiction Services Program Quality Dashboard

Reporting Period: July 2016 - June 2017 (Data as of Sep 13, 2017)

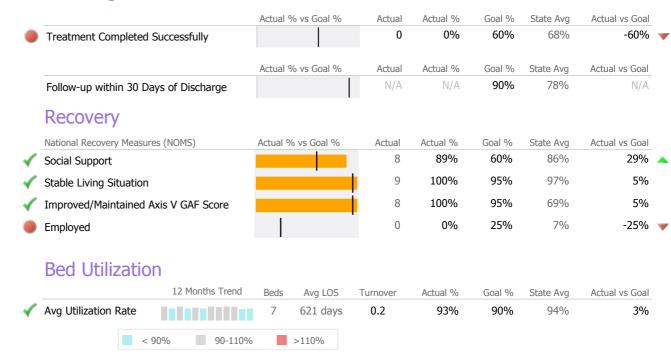
Program Activity

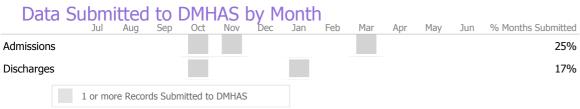
Measure	Actual	1 Yr Ago	Variance %
Unique Clients	9	10	-10%
Admits	3	4	-25% ▼
Discharges	2	4	-50% ▼
Bed Days	2,367	2,337	1%

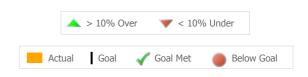
Data Submission Quality



Discharge Outcomes







^{*} State Avg based on 70 Active Supervised Apartments Programs

Bridge & Residential

Reliance Health, Inc.

Mental Health - Residential Services - Supervised Apartments

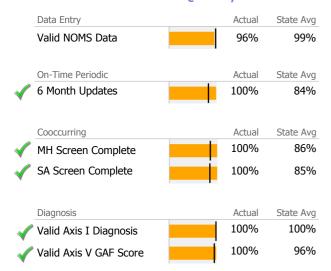
Connecticut Dept of Mental Health and Addiction Services Program Quality Dashboard

Reporting Period: July 2016 - June 2017 (Data as of Sep 13, 2017)

Program Activity

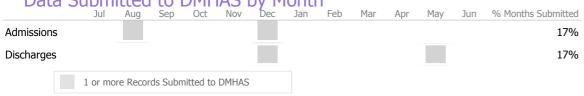
Measure	Actual	1 Yr Ago	Variance %	
Unique Clients	11	11	0%	
Admits	2	1	100%	•
Discharges	2	2	0%	
Bed Days	3,523	3,515	0%	

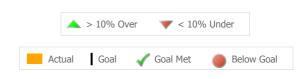
Data Submission Quality



Discharge Outcomes







^{*} State Avg based on 70 Active Supervised Apartments Programs

Career Services 409-270

Reliance Health, Inc.

Mental Health - Employment Services - Employment Services

Connecticut Dept of Mental Health and Addiction Services Program Quality Dashboard

Reporting Period: July 2016 - June 2017 (Data as of Sep 13, 2017)

Program Activity

Measure	Actual	1 Yr Ago	Variance %	
Unique Clients	153	125	22%	•
Admits	87	67	30%	•
Discharges	78	58	34%	•
Service Hours	2,583	1,408	83%	•

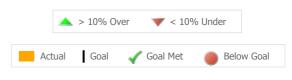
Recovery



Data Submission Quality

Data Entry	Actual	State Avg
√ Valid NOMS Data	97%	97%
On-Time Periodic	Actual	State Avg
√ 6 Month Updates	96%	92%

	Jul		Sep	Oct	Nov	Dec	Jan	Feb	Mar	Apr	May	Jun	% Months Submitted
Admissions													100%
Discharges													100%
Services													100%
	1 or n	nore Recor	ds Subi	mitted to	DMHAS	5							



^{*} State Avg based on 40 Active Employment Services Programs

Community Apt.Program 409-251

Reliance Health, Inc.

Mental Health - Residential Services - Supervised Apartments

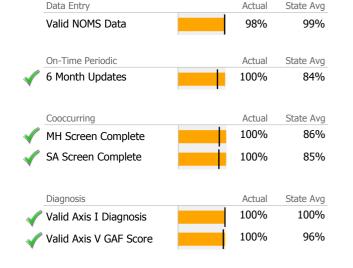
Connecticut Dept of Mental Health and Addiction Services Program Quality Dashboard

Reporting Period: July 2016 - June 2017 (Data as of Sep 13, 2017)

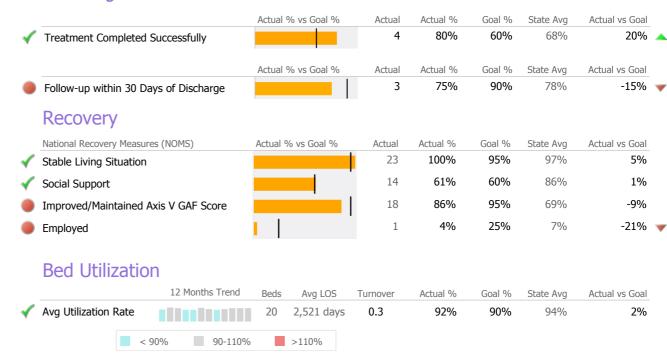
Program Activity

Measure	Actual	1 Yr Ago	Variance %	
Unique Clients	23	20	15%	•
Admits	4	1	300%	•
Discharges	5	1	400%	•
Bed Days	6,709	7,220	-7%	

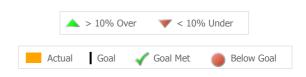
Data Submission Quality



Discharge Outcomes







^{*} State Avg based on 70 Active Supervised Apartments Programs

Community Support Program/RP

Reliance Health, Inc.

Mental Health - Community Support - CSP

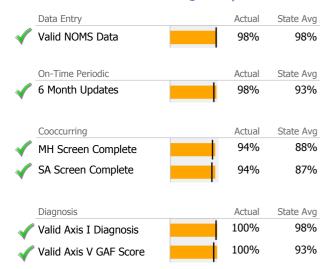
Connecticut Dept of Mental Health and Addiction Services Program Quality Dashboard

Reporting Period: July 2016 - June 2017 (Data as of Sep 13, 2017)

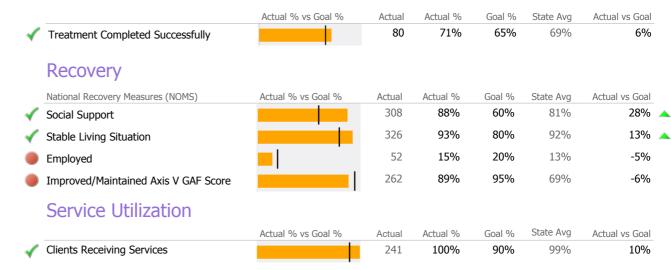
Program Activity

Measure	Actual	1 Yr Ago	Variance %	
Unique Clients	343	168	104%	•
Admits	234	55	325%	•
Discharges	113	52	117%	•
Service Hours	8,976	3,985	125%	•

Data Submission Quality



Discharge Outcomes



	Jul	Aug	Sep	Oct	Nov	Dec	Jan	Feb	Mar	Apr	May	Jun	% Months Submitted
Admissions													100%
Discharges													100%
Services													100%
	1 or mo	re Record	ds Subn	nitted to	DMHAS	;							



^{*} State Avg based on 48 Active CSP Programs

Critical Time Intervention

Reliance Health, Inc.

Mental Health - Case Management - Supportive Housing - Scattered Site

Connecticut Dept of Mental Health and Addiction Services Program Quality Dashboard

Reporting Period: July 2016 - June 2017 (Data as of Sep 13, 2017)

Program Activity

Measure	Actual	1 Yr Ago	Variance %	
Unique Clients	57	13	338%	•
Admits	44	13	238%	•
Discharges	2	-		

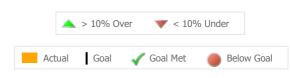
Recovery

Stable Living Situation		21	37%	85%	85%	-48%	_
National Recovery Measures (NOMS)	Actual % vs Goal %	Actual	Actual %	Goal %	State Avg	Actual vs Goal	

Data Submission Quality

6 Month Updates	61%	87%
On-Time Periodic	Actual	State Avg
Valid NOMS Data	98%	98%
Data Entry	Actual	State Avg

	Jul		Sep	Oct	Nov	Dec	Jan	Feb	Mar	Apr	May	Jun	% Months Submitted
Admissions													92%
Discharges													17%
	1 or r	more Reco	ords Sub	mitted to	DMHA:	S							



^{*} State Avg based on 69 Active Supportive Housing – Scattered Site Programs

Doreen's Place 409258

Reliance Health, Inc.

Mental Health - Residential Services - Supervised Apartments

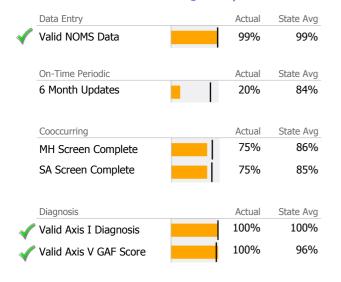
Connecticut Dept of Mental Health and Addiction Services Program Quality Dashboard

Reporting Period: July 2016 - June 2017 (Data as of Sep 13, 2017)

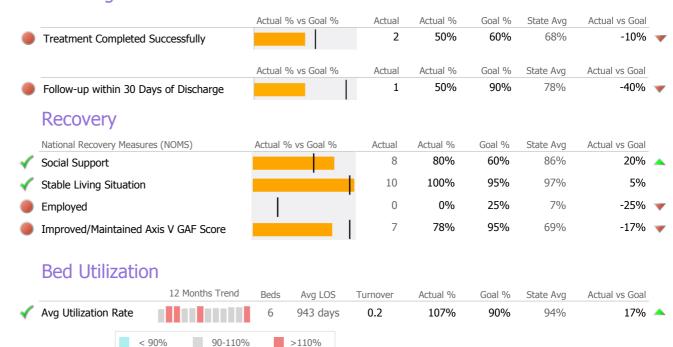
Program Activity

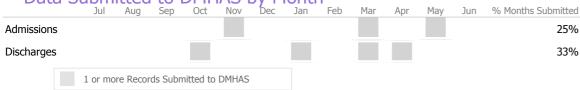
Measure	Actual	1 Yr Ago	Variance %	
Unique Clients	10	10	0%	
Admits	3	4	-25%	•
Discharges	4	3	33%	•
Bed Days	2,354	2,361	0%	

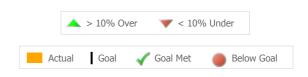
Data Submission Quality



Discharge Outcomes







^{*} State Avg based on 70 Active Supervised Apartments Programs

FUSE - Norwich, New London Site

Reliance Health, Inc.

Mental Health - Case Management - Supportive Housing - Scattered Site

Connecticut Dept of Mental Health and Addiction Services
Program Quality Dashboard

Reporting Period: July 2016 - June 2017 (Data as of Sep 13, 2017)

Goal %

State Avg

Actual vs Goal

Actual %

Actual

Program Activity

Measure	Actual	1 Yr Ago	Variance %	
Unique Clients	11	10	10%	
Admits	1	5	-80% 🔻	-
Discharges	1	-		
Service Hours	539	349	55% 🔺	

Recovery

National Recovery Measures (NOMS)

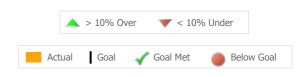


Actual % vs Goal %

Data Submission Quality







^{*} State Avg based on 69 Active Supportive Housing – Scattered Site Programs

Hsg Serv & Com Outreach409-295

Reliance Health, Inc.

Mental Health - Housing Services - Housing Coordination

Connecticut Dept of Mental Health and Addiction Services Program Quality Dashboard

Reporting Period: July 2016 - June 2017 (Data as of Sep 13, 2017)

Program Activity

Measure	Actual	1 Yr Ago	Variance %	
Unique Clients	35	49	-29%	•
Admits	12	21	-43%	•
Discharges	18	24	-25%	•
Service Hours	1	15	-91%	•

		Jul	Aug	Sep	Oct	Nov	Dec	Jan	Feb	Mar	Apr	May	Jun	% Months Submitted
Admission	S													58%
Discharges	S													67%
Services														25%
	1 or more Records Submitted to DMHAS													



^{*} State Avg based on 6 Active Housing Coordination Programs

Individual supports Program (ISP) 409-259

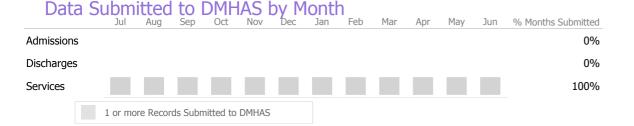
Reliance Health, Inc.

Mental Health - Residential Services - Residential Support

Connecticut Dept of Mental Health and Addiction Services Program Quality Dashboard

Reporting Period: July 2016 - June 2017 (Data as of Sep 13, 2017)

Program Activity Discharge Outcomes Measure Actual 1 Yr Ago Variance % Actual vs Goal Actual % vs Goal % Actual Actual % Goal % State Avg 2 2 Unique Clients 0% N/A N/A 50% 87% N/A Treatment Completed Successfully Admits Recovery Discharges National Recovery Measures (NOMS) Actual % vs Goal % Actual Actual % Goal % State Avg Actual vs Goal Service Hours 837 514 63% 85% 2 100% 94% 15% 🔺 Stable Living Situation 50% 60% 88% -10% Social Support **Data Submission Quality** 0 0% 25% -25% 🔻 **Employed** 11% Data Entry State Avg Service Utilization Valid NOMS Data 100% 99% State Avg Actual % vs Goal % Actual Actual % Goal % Actual vs Goal Clients Receiving Services 100% 90% 99% 10% On-Time Periodic Actual State Avg 6 Month Updates 100% 98%





^{*} State Avg based on 39 Active Residential Support Programs

Mental Health - Residential Services - Supervised Apartments

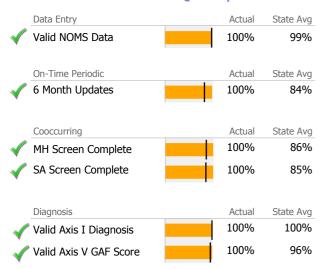
Connecticut Dept of Mental Health and Addiction Services Program Quality Dashboard

Reporting Period: July 2016 - June 2017 (Data as of Sep 13, 2017)

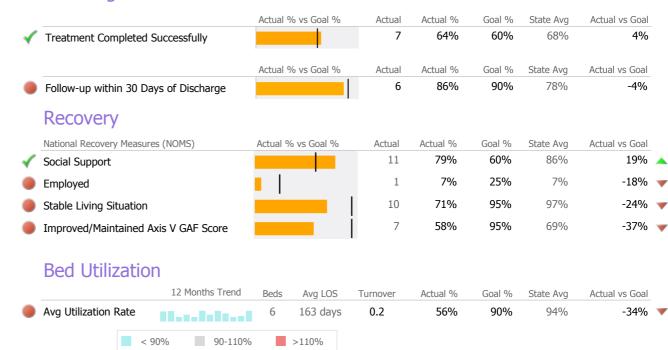
Program Activity

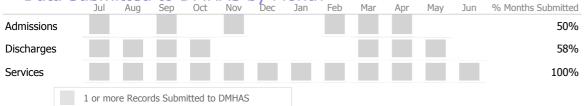
Measure	Actual	1 Yr Ago	Variance %	
Unique Clients	14	12	17%	•
Admits	11	10	10%	
Discharges	11	9	22%	•
Service Hours	1,725	1,150	50%	•
Bed Days	1,233	873	41%	•

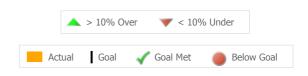
Data Submission Quality



Discharge Outcomes







^{*} State Avg based on 70 Active Supervised Apartments Programs

LEAP - YAS L661409301

Reliance Health, Inc.

Mental Health - Residential Services - Supervised Apartments

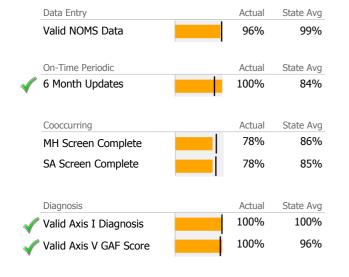
Connecticut Dept of Mental Health and Addiction Services Program Quality Dashboard

Reporting Period: July 2016 - June 2017 (Data as of Sep 13, 2017)

Program Activity

Measure	Actual	1 Yr Ago	Variance %	
Unique Clients	10	11	-9%	
Admits	6	7	-14%	•
Discharges	7	7	0%	
Bed Days	1,634	1,750	-7%	

Data Submission Quality



Discharge Outcomes







^{*} State Avg based on 70 Active Supervised Apartments Programs

Mental Health - Residential Services - Supervised Apartments

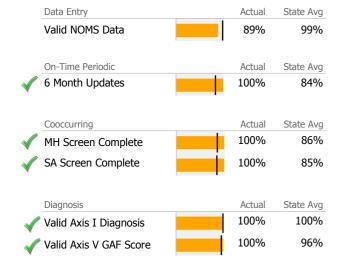
Connecticut Dept of Mental Health and Addiction Services Program Quality Dashboard

Reporting Period: July 2016 - June 2017 (Data as of Sep 13, 2017)

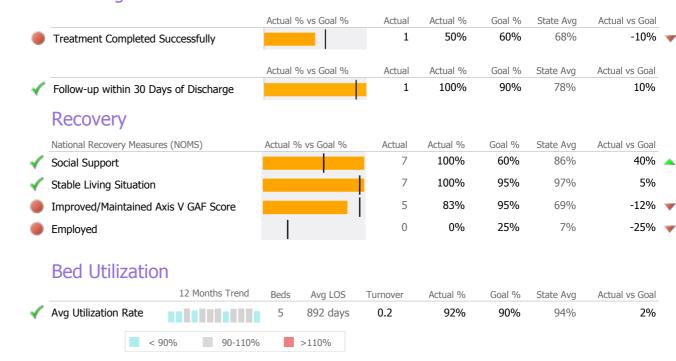
Program Activity

Measure	Actual	1 Yr Ago	Variance %	
Unique Clients	7	8	-13%	\blacksquare
Admits	2	3	-33%	•
Discharges	2	3	-33%	•
Bed Days	1,677	1,680	0%	


Data Submission Quality



Discharge Outcomes







^{*} State Avg based on 70 Active Supervised Apartments Programs

Next Step Legion & NSP 409550

Reliance Health, Inc.

Mental Health - Case Management - Supportive Housing - Development

Connecticut Dept of Mental Health and Addiction Services Program Quality Dashboard

Goal %

State Avg

Actual vs Goal

Reporting Period: July 2016 - June 2017 (Data as of Sep 13, 2017)

Actual %

Actual

Program Activity

Measure	Actual	1 Yr Ago	Variance %	
Unique Clients	25	23	9%	
Admits	5	5	0%	
Discharges	5	3	67%	•
Service Hours	633	565	12%	_

Recovery

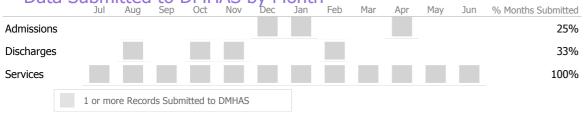
National Recovery Measures (NOMS)

\checkmark	Stable Living Situation		23	92%	85%	91%	7%
	Service Utilization						
		Actual % vs Goal %	Actual	Actual %	Goal %	State Avg	Actual vs Goal
1	Clients Receiving Services		20	100%	90%	91%	10%

Actual % vs Goal %

Data Submission Quality

Data Entry	Actual	State Avg
Valid NOMS Data	95%	98%
On-Time Periodic	Actual	State Avg
6 Month Updates	100%	82%





^{*} State Avg based on 53 Active Supportive Housing – Development Programs

Next Steps Supp Housing 409-551

Reliance Health, Inc.

Mental Health - Case Management - Supportive Housing - Scattered Site

Connecticut Dept of Mental Health and Addiction Services Program Quality Dashboard

Reporting Period: July 2016 - June 2017 (Data as of Sep 13, 2017)

Program Activity

Measure	Actual	1 Yr Ago	Variance %	
Unique Clients	38	38	0%	
Admits	5	8	-38%	•
Discharges	7	5	40%	•
Service Hours	1,643	1,666	-1%	

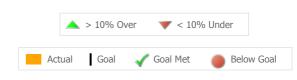
Recovery



Data Submission Quality

Data Entry	Actual	State Avg
Valid NOMS Data	96%	98%
On-Time Periodic	Actual	State Avg
6 Month Updates	100%	87%





^{*} State Avg based on 69 Active Supportive Housing – Scattered Site Programs

Outreach to Homeless 409-294

Reliance Health, Inc.

Mental Health - Case Management - Outreach & Engagement

Connecticut Dept of Mental Health and Addiction Services Program Quality Dashboard

Reporting Period: July 2016 - June 2017 (Data as of Sep 13, 2017)

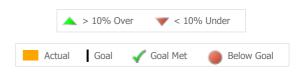
Program Activity

Measure	Actual	1 Yr Ago	Variance %	
Unique Clients	130	35	271%	•
Admits	120	31	287%	•
Discharges	99	17	482%	•
Service Hours	982	168		

Service Engagement



	Jui	Aug	Sep	Oct	IVOV	Dec	Jan	reb	Mar	Apr	May	Jun	% Months Submitted
Admissions													100%
Discharges													100%
Services													33%
	1 or more Records Submitted to DMHAS												



^{*} State Avg based on 39 Active Outreach & Engagement Programs

PATH - Outreach and Eng

Reliance Health, Inc.

Mental Health - Case Management - Outreach & Engagement

Connecticut Dept of Mental Health and Addiction Services Program Quality Dashboard

Reporting Period: July 2016 - June 2017 (Data as of Sep 13, 2017)

Program Activity

Measure	Actual	1 Yr Ago	Variance %	
Unique Clients	165	149	11%	•
Admits	127	171	-26%	•
Discharges	164	122	34%	•
Service Hours	762	606	26%	•

Service Engagement



	Jul	Aug	Sep	Oct	Nov	Dec	Jan	Feb	Mar	Apr	May	Jun	% Months Submitted
Admission	s												92%
Discharge	s												100%
Services													100%
1 or more Records Submitted to DMHAS													



^{*} State Avg based on 39 Active Outreach & Engagement Programs

Penobscot Place 409-285

Reliance Health, Inc.

Mental Health - Social Rehabilitation - Social Rehabilitation

Connecticut Dept of Mental Health and Addiction Services Program Quality Dashboard

Reporting Period: July 2016 - June 2017 (Data as of Sep 13, 2017)

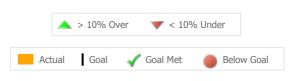
Program Activity

Measure	Actual	1 Yr Ago	Variance %	
Unique Clients	52	40	30%	•
Admits	26	16	63%	•
Discharges	20	15	33%	•
Service Hours	18	-		
Social Rehab/PHP/IOP Days	1,827	1,823	0%	

Service Utilization



		Jul	Aug	Sep	Oct	Nov	Dec	Jan	Feb	Mar	Apr	May	Jun	% Months Submitted
Admission	S													92%
Discharge	S													67%
Services														100%
	1 or more Records Submitted to DMHAS													



^{*} State Avg based on 35 Active Social Rehabilitation Programs

PILOTS Development 409-555

Reliance Health, Inc.

Service Hours

Mental Health - Case Management - Supportive Housing - Development

Connecticut Dept of Mental Health and Addiction Services Program Quality Dashboard

90%

91%

10%

Reporting Period: July 2016 - June 2017 (Data as of Sep 13, 2017)

100%

Program Activity Recovery National Recovery Measures (NOMS) Actual % vs Goal % Actual % Goal % State Avg Actual vs Goal Actual Measure Actual 1 Yr Ago Variance % 100% 85% 91% 15% Stable Living Situation 4 0% Unique Clients Admits Service Utilization Discharges State Avg Actual % vs Goal % Actual Actual % Goal % Actual vs Goal

Clients Receiving Services

Data Submission Quality

Data Entry	Actual	State Avg
Valid NOMS Data	96%	98%
On-Time Periodic	Actual	State Avg
6 Month Updates	100%	82%

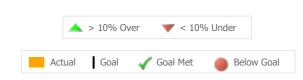
171

191

Data Submitted to DMHAS by Month



-11%



^{*} State Avg based on 53 Active Supportive Housing – Development Programs

Pilots Supp. Housing 409-552Y

Reliance Health, Inc.

Mental Health - Case Management - Supportive Housing - Scattered Site

Connecticut Dept of Mental Health and Addiction Services Program Quality Dashboard

Goal %

State Avg

Actual vs Goal

Reporting Period: July 2016 - June 2017 (Data as of Sep 13, 2017)

Actual %


Actual

Program Activity

Measure	Actual	1 Yr Ago	Variance %	
Unique Clients	18	17	6%	
Admits	2	2	0%	
Discharges	-	1	-100%	•
Service Hours	1,438	866	66%	•

Recovery

National Recovery Measures (NOMS)

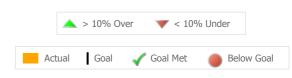


Actual % vs Goal %

Data Submission Quality

Data Entry	Actual	State Avg
Valid NOMS Data	97%	98%
On-Time Periodic	Actual	State Avg
√ 6 Month Updates	100%	87%





^{*} State Avg based on 69 Active Supportive Housing – Scattered Site Programs

Pre-Release - Joe's Place

Reliance Health, Inc.

Forensic MH - Case Management - Standard Case Management

1 or more Records Submitted to DMHAS

Connecticut Dept of Mental Health and Addiction Services Program Quality Dashboard

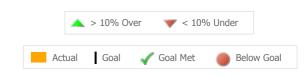
Reporting Period: July 2016 - June 2017 (Data as of Sep 13, 2017)

Program Activity Discharge Outcomes Measure 1 Yr Ago Variance % Actual vs Goal Actual Actual % vs Goal % Actual Actual % Goal % State Avg Unique Clients N/A N/A 50% 11% N/A Treatment Completed Successfully Admits Recovery Discharges National Recovery Measures (NOMS) Actual % vs Goal % Actual Actual % Goal % State Avg Actual vs Goal Service Hours N/A N/A 20% 4% -20% 🔻 **Employed** 60% 96% -60% 🔻 N/A N/A Self Help **Data Submission Quality** 40% Social Support N/A N/A 60% -60% 🔻 Data Entry Actual State Avg 80% 65% -80% 🔻 N/A N/A Stable Living Situation Valid NOMS Data N/A 91% Service Utilization On-Time Periodic Actual State Avg Actual % vs Goal % Actual % Goal % State Avg Actual vs Goal Actual 82% 6 Month Updates Clients Receiving Services N/A 90% 98% N/A N/A 🔻

Data Submitted to DMHAS by Month
Jul Aug Sep Oct Nov Dec Jan Feb Mar Apr May Jun % Months Submitted

Admissions
Discharges

O%



^{*} State Avg based on 4 Active Standard Case Management Programs

Rspite Apartment 409-201

Reliance Health, Inc.

Mental Health - Residential Services - Residential Support

Connecticut Dept of Mental Health and Addiction Services Program Quality Dashboard

Reporting Period: July 2016 - June 2017 (Data as of Sep 13, 2017)

Program Activity

Measure	Actual	1 Yr Ago	Variance %	
Unique Clients	21	14	50%	•
Admits	18	11	64%	•
Discharges	18	11	64%	•
Service Hours	181	127	42%	•
Bed Days	1,338	1,364	-2%	

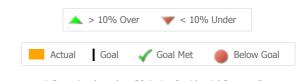
Data Submission Quality

Data Entry	Actual	State Avg
Valid NOMS Data	98%	99%
On-Time Periodic	Actual	State Avg
6 Month Updates	N/A	98%

Discharge Outcomes







^{*} State Avg based on 39 Active Residential Support Programs

Scattered Site Apt.Prog.409252

Reliance Health, Inc.

Mental Health - Residential Services - Residential Support

Connecticut Dept of Mental Health and Addiction Services Program Quality Dashboard

Reporting Period: July 2016 - June 2017 (Data as of Sep 13, 2017)

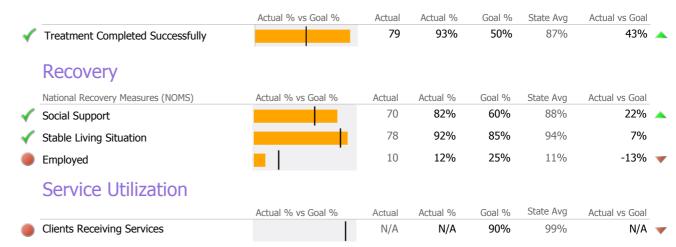
Program Activity

Measure	Actual	1 Yr Ago	Variance %	
Unique Clients	85	137	-38%	•
Admits	8	66	-88%	•
Discharges	85	63	35%	•
Service Hours	856	4,065	-79%	•

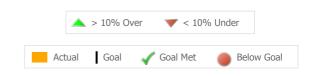
Data Submission Quality

Data Entry	Actua	al State Avg
Valid NOMS Data	97%	6 99%
On-Time Periodic	Actua	al State Avg
6 Month Updates	N/A	98%

Discharge Outcomes







^{*} State Avg based on 39 Active Residential Support Programs

Supported Education 409-271

Reliance Health, Inc.

Mental Health - Education Support - Education Support

Connecticut Dept of Mental Health and Addiction Services Program Quality Dashboard

Reporting Period: July 2016 - June 2017 (Data as of Sep 13, 2017)

Program Activity

Measure	Actual	1 Yr Ago	Variance %	
Unique Clients	50	44	14%	•
Admits	23	17	35%	•
Discharges	22	17	29%	_
Service Hours	752	603	25%	•

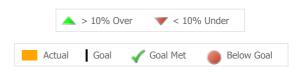
Recovery

	National Recovery Measures (NOMS)	Actual % vs Goal %	Actual	Actual %	Goal %	State Avg	Actual vs Goal
1	Enrolled in Educational Program		27	52%	35%	67%	17%
	Service Utilization						
		Actual % vs Goal %	Actual	Actual %	Goal %	State Avg	Actual vs Goal
√	Clients Receiving Services		30	100%	90%	99%	10%

Data Submission Quality

Data Entry	Actual	State Avg
Valid NOMS Data	97%	99%
On-Time Periodic	Actual	State Avg
√ 6 Month Updates	100%	99%

	Jul	Aug	Sep	Oct	Nov	Dec	Jan	Feb	Mar	Apr	May	Jun	% Months Submitted
Admissions													92%
Discharges													92%
Services													100%
	1 or mo	re Record	ls Subn	nitted to	DMHAS	5							



^{*} State Avg based on 5 Active Education Support Programs

Teamworks 409-280

Reliance Health, Inc.

Mental Health - Social Rehabilitation - Social Rehabilitation

Connecticut Dept of Mental Health and Addiction Services Program Quality Dashboard

Reporting Period: July 2016 - June 2017 (Data as of Sep 13, 2017)


Program Activity

Measure	Actual	1 Yr Ago	Variance %	
Unique Clients	157	174	-10%	
Admits	63	88	-28%	•
Discharges	74	78	-5%	
Service Hours	142	13		
Social Rehab/PHP/IOP Davs	4,036	4,092	-1%	

Service Utilization



	Jul	Aug	Sep	Oct	Nov	Dec	Jan	Feb	Mar	Apr	May	Jun	% Months Submitted
Admissions													100%
Discharges													42%
Services													100%
	1 or m	ore Reco	rds Subn	nitted to	DMHAS								



^{*} State Avg based on 35 Active Social Rehabilitation Programs

Trans. Living Community09-553Y

Reliance Health, Inc.

Mental Health - Residential Services - Supervised Apartments

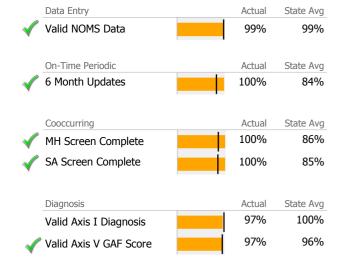
Connecticut Dept of Mental Health and Addiction Services Program Quality Dashboard

Reporting Period: July 2016 - June 2017 (Data as of Sep 13, 2017)

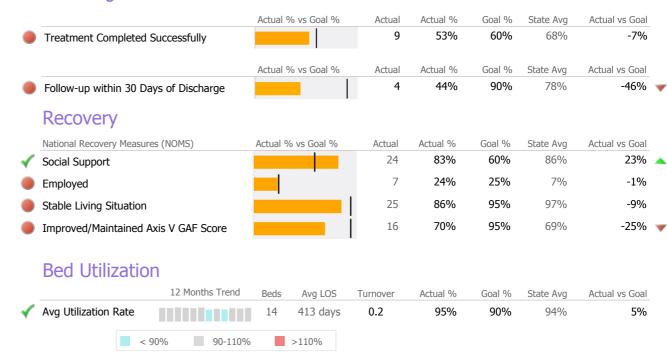
Program Activity

Measure	Actual	1 Yr Ago	Variance %	
Unique Clients	29	26	12%	•
Admits	15	12	25%	•
Discharges	17	12	42%	•
Bed Days	4,858	4,930	-1%	


Data Submission Quality



Discharge Outcomes



	Jul	Aug	Sep	Oct	Nov	Dec	Jan	Feb	Mar	Apr	May	Jun	% Months Submitted
Admissions													67%
Discharges													75%
1 or more Records Submitted to DMHAS													



^{*} State Avg based on 70 Active Supervised Apartments Programs

Transitional Apt.Program409250

Reliance Health, Inc.

Mental Health - Residential Services - Residential Support

Connecticut Dept of Mental Health and Addiction Services Program Quality Dashboard

Reporting Period: July 2016 - June 2017 (Data as of Sep 13, 2017)

Program Activity

Measure	Actual	1 Yr Ago	Variance %	
Unique Clients	31	42	-26%	\blacksquare
Admits	4	12	-67%	•
Discharges	31	18	72%	•
Service Hours	344	1,922	-82%	•

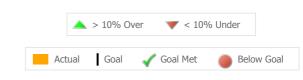
Data Submission Quality

Data Entry	Actual	State Avg
Valid NOMS Data	98%	99%
On-Time Periodic	Actual	State Avg
6 Month Updates	N/A	98%

Discharge Outcomes







^{*} State Avg based on 39 Active Residential Support Programs

Transportation 409-729

Reliance Health, Inc.

Mental Health - Recovery Support - Transportation

Connecticut Dept of Mental Health and Addiction Services Program Quality Dashboard

Reporting Period: July 2016 - June 2017 (Data as of Sep 13, 2017)

Program Activity

Measure	Actual	1 Yr Ago	Variance %	
Unique Clients	73	92	-21%	•
Admits	23	34	-32%	•
Discharges	34	42	-19%	•

		IIICCCU		$\nu_{\rm III}$	17 10	$\boldsymbol{\omega}$	IOIIC						
	Jul	Aug	Sep	Oct	Nov	Dec	Jan	Feb	Mar	Apr	May	Jun	% Months Submitted
Admissions													100%
Discharges													50%
1 or more Records Submitted to DMHAS													



^{*} State Avg based on 2 Active Transportation Programs

Young Adult Serv 409300

Reliance Health, Inc.

Mental Health - Residential Services - Supervised Apartments

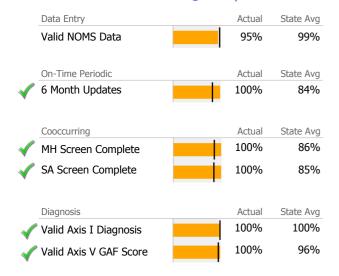
Connecticut Dept of Mental Health and Addiction Services Program Quality Dashboard

Reporting Period: July 2016 - June 2017 (Data as of Sep 13, 2017)

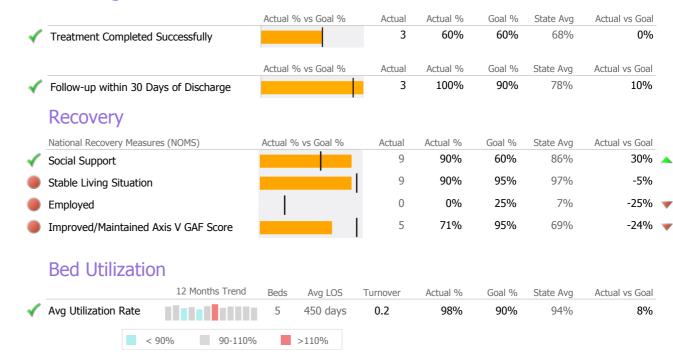
Program Activity

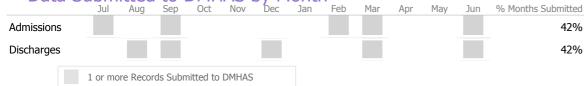
Measure	Actual	1 Yr Ago	Variance %	
Unique Clients	10	8	25%	•
Admits	5	3	67%	•
Discharges	5	3	67%	•
Bed Days	1,793	1,751	2%	


Data Submission Quality



Discharge Outcomes







^{*} State Avg based on 70 Active Supervised Apartments Programs