#### **Office of Forensic Evaluation**

Middletown, CT

Connecticut Dept of Mental Health and Addiction Services Provider Quality Dashboard

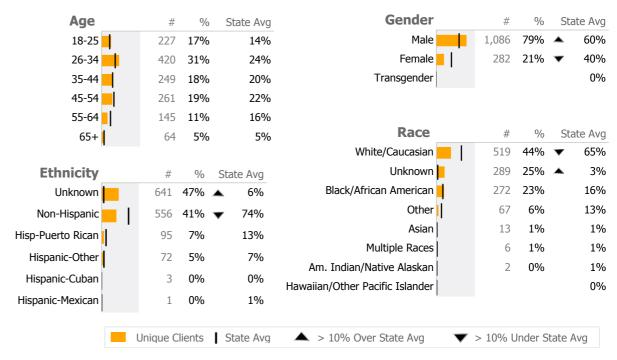
Reporting Period: July 2016 - June 2017 (Data as of Sep 13, 2017)

# **Provider Activity**

Monthly Trend	Measure	Actual	1 Yr Ago	Variance %
~~	Unique Clients	1,368	1,403	-2%
	Admits	1,065	1,120	-5%
$\wedge$	Discharges	1,032	1,079	-4%
	Service Hours		-	



# **Client Demographics**



Survey Data Not Available

### **OFE - Bridgeport**

Office of Forensic Evaluation

Forensic MH - Forensics Community-based - Office of Forensic Evaluation

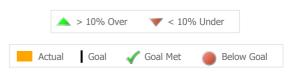
Connecticut Dept of Mental Health and Addiction Services Program Quality Dashboard

Reporting Period: July 2016 - June 2017 (Data as of Sep 13, 2017)

# **Program Activity**

Measure	Actual	1 Yr Ago	Variance %	
Unique Clients	324	313	4%	
Admits	325	321	1%	
Discharges	348	309	13% 🔺	

Dutt	Jul	Aug	Sep	Oct	Nov	Dec	Jan	Feb	Mar	Apr	May	Jun	% Months Submitted
Admissions													100%
Discharges													100%
1 or more Records Submitted to DMHAS													



<sup>\*</sup> State Avg based on 7 Active Office of Forensic Evaluation Programs

### **OFE - Bridgeport2**

Office of Forensic Evaluation

Mental Health - Forensics Community-based - Office of Forensic Evaluation

Connecticut Dept of Mental Health and Addiction Services Program Quality Dashboard

Reporting Period: July 2016 - June 2017 (Data as of Sep 13, 2017)

# **Program Activity**

Measure	Actual	1 Yr Ago	Variance %	
Unique Clients	7	2	250%	•
Admits	7	2	250%	•
Discharges	5	2	150%	•

Date	Jul Jul	Aua	Sep	Oct	Nov	Dec	Jan	Feb	Mar	Apr	Mav	Jun	% Months Submitted
Admissions		Aug	ЭСР	OCC	1100	Dec	3011	1 CD	indi	Api	ridy	Juli	42%
Discharges													42%
1 or more Records Submitted to DMHAS													



<sup>\*</sup> State Avg based on 0 Active Office of Forensic Evaluation Programs

### **OFE - Bridgeport3**

Office of Forensic Evaluation

Mental Health - Forensics Community-based - Office of Forensic Evaluation

Connecticut Dept of Mental Health and Addiction Services Program Quality Dashboard

Reporting Period: July 2016 - June 2017 (Data as of Sep 13, 2017)

# **Program Activity**

Measure	Actual	1 Yr Ago	Variance %
Unique Clients	0		
Admits	-	-	
Discharges	-	-	

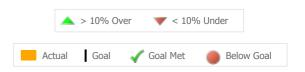
Data Submitted to DMHAS by Month Sep Oct Nov Dec Jan Feb

Admissions

Jul Aug Sep Oct Nov Dec Jan Feb Mar Apr May Jun % Months Submitted

O%

Discharges



<sup>\*</sup> State Avg based on 0 Active Office of Forensic Evaluation Programs

### **OFE - Central Ops**

Office of Forensic Evaluation

Forensic MH - Forensics Community-based - Office of Forensic Evaluation

Connecticut Dept of Mental Health and Addiction Services Program Quality Dashboard

Reporting Period: July 2016 - June 2017 (Data as of Sep 13, 2017)

# **Program Activity**

Measure	Actual	1 Yr Ago	Variance %
Unique Clients	2	2	0%
Admits	-	-	
Discharges	-	-	

Data Submitted to DMHAS by Month Sep Oct Nov Dec Jan Feb

Admissions

Jul Aug Sep Oct Nov Dec Jan Feb Mar Apr May Jun % Months Submitted

O%

Discharges



<sup>\*</sup> State Avg based on 7 Active Office of Forensic Evaluation Programs

### **OFE - Central Ops 3**

Office of Forensic Evaluation

Mental Health - Forensics Community-based - Office of Forensic Evaluation

Connecticut Dept of Mental Health and Addiction Services Program Quality Dashboard

Reporting Period: July 2016 - June 2017 (Data as of Sep 13, 2017)

# **Program Activity**

Measure	Actual	1 Yr Ago	Variance %
Unique Clients	0		
Admits	-	-	
Discharges	-	-	

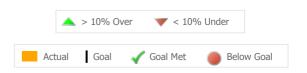
Data Submitted to DMHAS by Month Sep Oct Nov Dec Jan Feb

Admissions

Jul Aug Sep Oct Nov Dec Jan Feb Mar Apr May Jun % Months Submitted

O%

Discharges



<sup>\*</sup> State Avg based on 0 Active Office of Forensic Evaluation Programs

### **OFE - Central Ops2**

Office of Forensic Evaluation

Mental Health - Forensics Community-based - Office of Forensic Evaluation

Connecticut Dept of Mental Health and Addiction Services Program Quality Dashboard

Reporting Period: July 2016 - June 2017 (Data as of Sep 13, 2017)

# **Program Activity**

Measure	Actual	1 Yr Ago	Variance %
Unique Clients	0		
Admits	-	-	
Discharges	-	-	

Data Submitted to DMHAS by Month Sep Oct Nov Dec Jan Feb

Admissions

Discharges

Discha



<sup>\*</sup> State Avg based on 0 Active Office of Forensic Evaluation Programs

#### **OFE - Hartford**

Office of Forensic Evaluation

Forensic MH - Forensics Community-based - Office of Forensic Evaluation

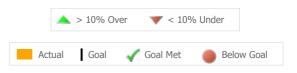
Connecticut Dept of Mental Health and Addiction Services Program Quality Dashboard

Reporting Period: July 2016 - June 2017 (Data as of Sep 13, 2017)

# **Program Activity**

Measure	Actual	1 Yr Ago	Variance %
Unique Clients	422	421	0%
Admits	318	343	-7%
Discharges	292	331	-12% 🔻

Data	Jul	Aua	Sep	Oct	Nov	Dec	Jan	Feb	Mar	Apr	Mav	Jun	% Months Submitted
Admissions	341	7 tag	ВСР		1101	Dec	Jan	1 65	T IGI	7 (51	riay	Juli	100%
Discharges													100%
	1 or more Records Submitted to DMHAS												



<sup>\*</sup> State Avg based on 7 Active Office of Forensic Evaluation Programs

#### **OFE - Hartford2**

Office of Forensic Evaluation

Mental Health - Forensics Community-based - Office of Forensic Evaluation

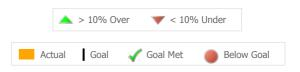
Connecticut Dept of Mental Health and Addiction Services Program Quality Dashboard

Reporting Period: July 2016 - June 2017 (Data as of Sep 13, 2017)

# **Program Activity**

Measure	Actual	1 Yr Ago	Variance %	
Unique Clients	22	31	-29%	•
Admits	18	28	-36%	•
Discharges	14	30	-53%	•

Data	Jubii	IILLCU	tO	וויוט		Dy I.							
	Jul	Aug	Sep	Oct	Nov	Dec	Jan	Feb	Mar	Apr	May	Jun	% Months Submitted
Admissions													92%
Discharges													58%
	1 or m	ore Recor	ds Sub	mitted to	DMHA:	S							



<sup>\*</sup> State Avg based on 0 Active Office of Forensic Evaluation Programs

#### **OFE - Hartford3**

Office of Forensic Evaluation

Mental Health - Forensics Community-based - Office of Forensic Evaluation

Connecticut Dept of Mental Health and Addiction Services Program Quality Dashboard

Reporting Period: July 2016 - June 2017 (Data as of Sep 13, 2017)

# **Program Activity**

Measure	Actual	1 Yr Ago	Variance %	
Unique Clients	5	6	-17%	•
Admits	3	6	-50%	•
Discharges	2	4	-50%	•





<sup>\*</sup> State Avg based on 0 Active Office of Forensic Evaluation Programs

### **OFE - New Haven**

Office of Forensic Evaluation

Forensic MH - Forensics Community-based - Office of Forensic Evaluation

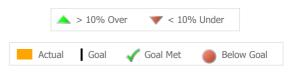
Connecticut Dept of Mental Health and Addiction Services Program Quality Dashboard

Reporting Period: July 2016 - June 2017 (Data as of Sep 13, 2017)

# **Program Activity**

Measure	Actual	1 Yr Ago	Variance %	
Unique Clients	567	543	4%	
Admits	220	204	8%	
Discharges	206	185	11%	•

	Jubii	II CCCG			17 NO	$\boldsymbol{\omega}$							
	Jul	Aug	Sep	Oct	Nov	Dec	Jan	Feb	Mar	Apr	May	Jun	% Months Submitted
Admissions													100%
Discharges													100%
	1 or m	ore Record	ds Sub	mitted to	DMHAS	S							



<sup>\*</sup> State Avg based on 7 Active Office of Forensic Evaluation Programs

### **OFE - New Haven2**

Office of Forensic Evaluation

Mental Health - Forensics Community-based - Office of Forensic Evaluation

Connecticut Dept of Mental Health and Addiction Services
Program Quality Dashboard

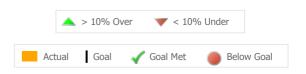
Reporting Period: July 2016 - June 2017 (Data as of Sep 13, 2017)

## **Program Activity**

Measure	Actual	1 Yr Ago	Variance %	
Unique Clients	0	1		•
Admits	-	1	-100%	•
Discharges	-	1	-100%	•

Data Submitted to DMHAS by Month

Data	Jul	Aug	Oct	Nov	Dec	Jan	Feb	Mar	Apr	May	Jun	% Months Submitted
Admissions												0%
Discharges												0%



<sup>\*</sup> State Avg based on 0 Active Office of Forensic Evaluation Programs

### **OFE - New Haven3**

Office of Forensic Evaluation

Mental Health - Forensics Community-based - Office of Forensic Evaluation

Connecticut Dept of Mental Health and Addiction Services Program Quality Dashboard

Reporting Period: July 2016 - June 2017 (Data as of Sep 13, 2017)

# **Program Activity**

Measure	Actual	1 Yr Ago	Variance %
Unique Clients	0		
Admits	-	-	
Discharges	-	-	


Data Submitted to DMHAS by Month Sep Oct Nov Dec Jan Feb

Admissions

Jul Aug Sep Oct Nov Dec Jan Feb Mar Apr May Jun % Months Submitted

O%

Discharges



<sup>\*</sup> State Avg based on 0 Active Office of Forensic Evaluation Programs

### **OFE - Norwich**

Office of Forensic Evaluation

Forensic MH - Forensics Community-based - Office of Forensic Evaluation

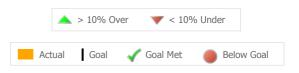
Connecticut Dept of Mental Health and Addiction Services Program Quality Dashboard

Reporting Period: July 2016 - June 2017 (Data as of Sep 13, 2017)

# **Program Activity**

Measure	Actual	1 Yr Ago	Variance %	
Unique Clients	169	208	-19%	•
Admits	164	211	-22%	•
Discharges	156	214	-27%	•

Data	Jul	Aug	Sep	Oct	Nov	Dec	Jan	Feb	Mar	Apr	May	Jun	% Months Submitted
Admissions													100%
Discharges													100%
	1 or mo	ore Record	ds Sub	mitted to	DMHAS	S							



<sup>\*</sup> State Avg based on 7 Active Office of Forensic Evaluation Programs

### **OFE - Norwich 2**

Office of Forensic Evaluation

Mental Health - Forensics Community-based - Office of Forensic Evaluation

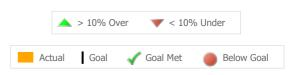
Connecticut Dept of Mental Health and Addiction Services Program Quality Dashboard

Reporting Period: July 2016 - June 2017 (Data as of Sep 13, 2017)

# **Program Activity**

Measure	Actual	1 Yr Ago	Variance %	
Unique Clients	10	4	150%	•
Admits	9	4	125%	•
Discharges	9	3	200%	•





<sup>\*</sup> State Avg based on 0 Active Office of Forensic Evaluation Programs

### **OFE - Norwich 3**

Office of Forensic Evaluation

Mental Health - Forensics Community-based - Office of Forensic Evaluation

Connecticut Dept of Mental Health and Addiction Services Program Quality Dashboard

Reporting Period: July 2016 - June 2017 (Data as of Sep 13, 2017)

# **Program Activity**

Measure	Actual	1 Yr Ago	Variance %
Unique Clients	1		
Admits	1	-	
Discharges	-	-	

Data Submitted to DMHAS by Month

Jul Aug Sep Oct Nov Dec Jan Feb Mar Apr May Jun % Months Submitted

Admissions

Bischarges

O%



<sup>\*</sup> State Avg based on 0 Active Office of Forensic Evaluation Programs