### **Natchaug Hospital**

Mansfield Center, CT

Connecticut Dept of Mental Health and Addiction Services Provider Quality Dashboard

Reporting Period: July 2016 - June 2017 (Data as of Sep 13, 2017)

# **Provider Activity**

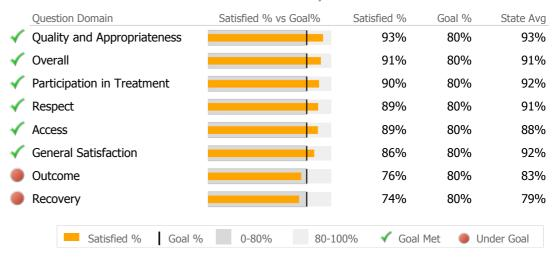




### Clients by Level of Care

Program Type	Level of Care Type	#	%
<b>Mental Health</b>			
	Inpatient Services	23	100.0%

### Consumer Satisfaction Survey (Based on 152 FY16 Surveys)



### **Client Demographics**

Age		#	%	S	State Avg	Gender	#	%	Sta	te Avg
18-25		8	35%	_	14%	Female Female	13	57%	_	40%
26-34		4	17%		24%	Male	10	43%	•	60%
35-44		1	4%	•	20%	Transgender				0%
45-54		5	22%		22%					
55-64	1	4	17%		16%					
65+	ĺ	1	4%		5%	Race	#	%	Sta	te Avg
,	•					White/Caucasian	18	78%	_	65%
<b>Ethnicity</b>		#	%	Sta	ate Avg	Black/African American	4	17%		16%
Non-Hispanic		20	87%	_	74%	Unknown	1	4%		3%
Hispanic-Other	Ι.	2	9%		7%	Am. Indian/Native Alaskan				1%
Unknown	! 	1	4%		6%	Asian				1%
	ı	_	.,,		0%	Multiple Races				1%
Hispanic-Cuban						Hawaiian/Other Pacific Islander				0%
Hispanic-Mexican					1%	Other			•	13%
Hisp-Puerto Rican				▼	13%					
		Unique C	lients	S	tate Avg	▲ > 10% Over State Avg	> 10% l	Jnder S	tate A	vg

#### 189 Storrs Rd. AIP 849-110

Natchaug Hospital

Mental Health - Inpatient Services - Acute Psychiatric

Connecticut Dept of Mental Health and Addiction Services Program Quality Dashboard

Reporting Period: July 2016 - June 2017 (Data as of Sep 13, 2017)

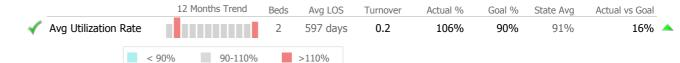
# **Program Activity**

Measure	Actual	1 Yr Ago	Variance %	
Unique Clients	3	7	-57%	$\blacksquare$
Admits	1	5	-80%	•
Discharges	1	5	-80%	•
Bed Days	771	528	46%	•

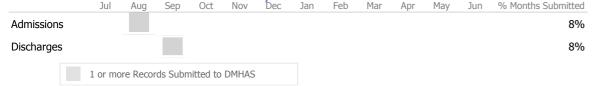
## **Discharge Outcomes**

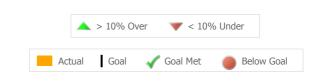


### **Bed Utilization**



Data Submitted to DMHAS by Month





<sup>\*</sup> State Avg based on 29 Active Acute Psychiatric Programs

#### 23 Hour Obs Flex Bed 704602

Natchaug Hospital

Addiction - Inpatient Services - Observation Bed

Connecticut Dept of Mental Health and Addiction Services Program Quality Dashboard

Reporting Period: July 2016 - June 2017 (Data as of Sep 13, 2017)

# **Program Activity**

Measure	Actual	1 Yr Ago	Variance %
Unique Clients	0		
Admits	-	-	
Discharges	_	_	

### **Data Submission Quality**

Data Entry	Actual	State Avg
Valid NOMS Data	N/A	NaN
Valid TEDS Data	N/A	NaN
On-Time Periodic	Actual	State Avg
6 Month Updates	N/A	N/A
Cooccurring	Actual	State Avg
MH Screen Complete	N/A	N/A
SA Screen Complete	N/A	N/A

Data Submitted to DMHAS by Month
Jul Aug Sep Oct Nov Dec Jan Feb

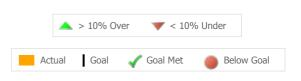
Admissions

Discharges

Jul Aug Sep Oct Nov Dec Jan Feb Mar Apr May Jun % Months Submitted

0%

1 or more Records Submitted to DMHAS



<sup>\*</sup> State Avg based on 0 Active Observation Bed Programs

#### **Intermediate Care Contract**

Natchaug Hospital

Mental Health - Inpatient Services - Acute Pyschiatric - Intermediate

Connecticut Dept of Mental Health and Addiction Services Program Quality Dashboard

Reporting Period: July 2016 - June 2017 (Data as of Sep 13, 2017)

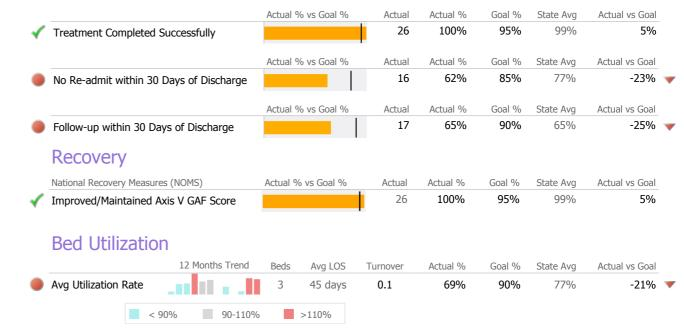
## **Program Activity**

Measure	Actual	1 Yr Ago	Variance %	
Unique Clients	20	27	-26%	$\blacksquare$
Admits	24	28	-14%	•
Discharges	26	28	-7%	
Bed Days	759	1,063	-29%	•

## **Data Submission Quality**

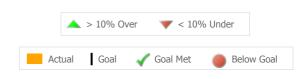
Data Entry	Act	ual State Avg
Valid NOMS Data	N	I/A NaN
ı		
On-Time Periodic	Act	ual State Avg
6 Month Updates	N	I/A N/A
Cooccurring	Act	ual State Avg
✓ MH Screen Complete	C	0%
✓ SA Screen Complete	C	0%
"		
Diagnosis	Act	ual State Avg
√ Valid Axis I Diagnosis	100	0% 100%
✓ Valid Axis V GAF Score	100	100%
*		

### **Discharge Outcomes**



Data Submitted to DMHAS by Month





<sup>\*</sup> State Avg based on 1 Active Acute Pyschiatric - Intermediate Programs