My People Clinical Services LLC

Hartford, CT

Connecticut Dept of Mental Health and Addiction Services Provider Quality Dashboard

Reporting Period: July 2016 - June 2017 (Data as of Sep 13, 2017)

Provider Activity

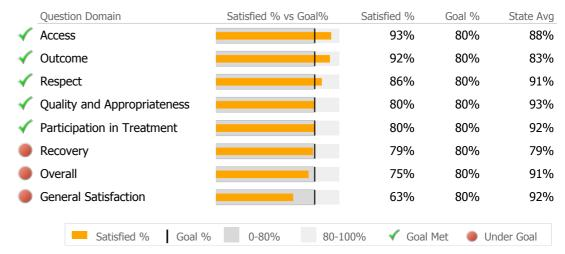




Clients by Level of Care

Program Type	Level of Care Type	#	%
Mental Health			
	Residential Services	25	100.0%

Consumer Satisfaction Survey (Based on 16 FY16 Surveys)



Client Demographics

Age		#	%	Sta	te Avg	Gender	#	%	Sta	ite Avg
18-25		23	92%	_	14%	Male	22	88%	_	60%
26-34	Ú.	2	8%	•	24%	Female	3	12%	•	40%
35-44	ĺ			•	20%	Transgender				0%
45-54				•	22%					
55-64				\blacksquare	16%					
65+					5%	Race	#	%	Sta	ite Avg
						Black/African American	9	36%	_	16%
Ethnicity		#	%	State	e Avg	Other 📙	6	24%	•	13%
Non-Hispanic		15	60%	•	74%	White/Caucasian 📙 📗	6	24%	▼	65%
Hispanic-Other		7	28%	_	7%	Unknown <mark> </mark>	3	12%		3%
Hisp-Puerto Rican	<u> </u>	3	12%		13%	Multiple Races	1	4%		1%
	ı				0%	Am. Indian/Native Alaskan				1%
Hispanic-Cuban						Asian				1%
Hispanic-Mexican					1%	Hawaiian/Other Pacific Islander				0%
Unknown					6%					
						Α.				
	l	Jnique C	lients	Sta	te Avg	▲ > 10% Over State Avg	> 10% U	nder S	tate A	vg

Bridgeway Supervised Apt Program

My People Clinical Services LLC

Mental Health - Residential Services - Supervised Apartments

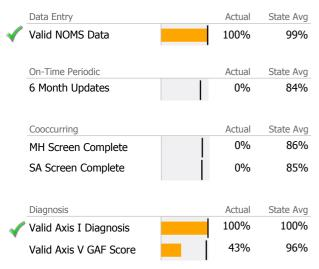
Connecticut Dept of Mental Health and Addiction Services Program Quality Dashboard

Reporting Period: July 2016 - June 2017 (Data as of Sep 13, 2017)

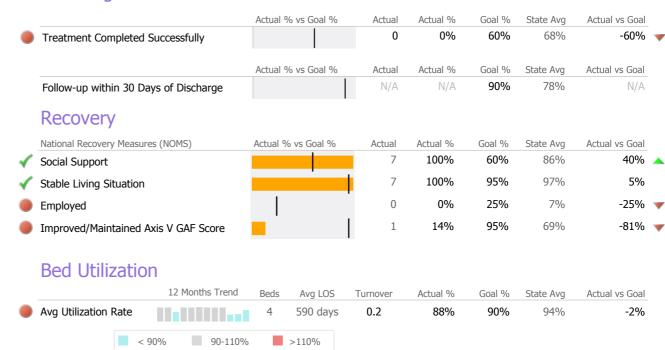
Program Activity

Measure	Actual	1 Yr Ago	Variance %	
Unique Clients	7	7	0%	
Admits	2	3	-33%	7
Discharges	3	2	50% 🔺	
Bed Days	1,285	1,399	-8%	

Data Submission Quality

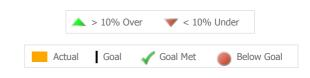


Discharge Outcomes



Data Submitted to DMHAS by Month





^{*} State Avg based on 70 Active Supervised Apartments Programs

Composite

My People Clinical Services LLC

Mental Health - Residential Services - Supervised Apartments

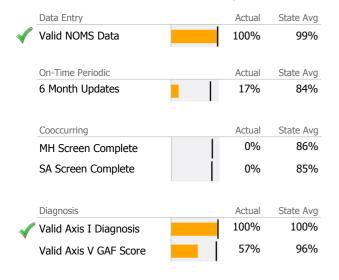
Connecticut Dept of Mental Health and Addiction Services Program Quality Dashboard

Reporting Period: July 2016 - June 2017 (Data as of Sep 13, 2017)

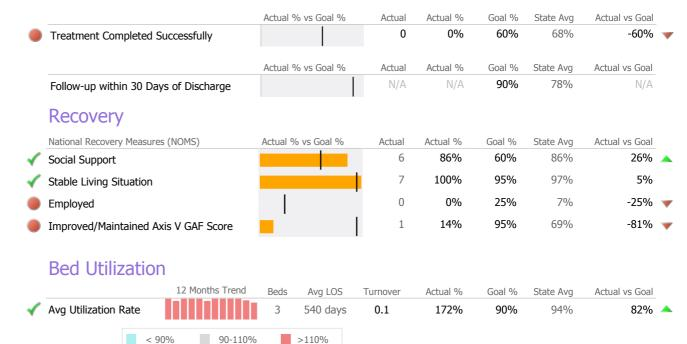
Program Activity

Measure	Actual	1 Yr Ago	Variance %	
Unique Clients	7	5	40%	•
Admits	3	2	50%	•
Discharges	1	1	0%	
Bed Days	1,887	1,239	52%	•

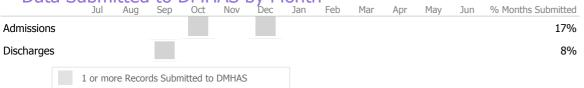
Data Submission Quality



Discharge Outcomes



Data Submitted to DMHAS by Month





^{*} State Avg based on 70 Active Supervised Apartments Programs

Standard 266

My People Clinical Services LLC

Mental Health - Residential Services - Supervised Apartments

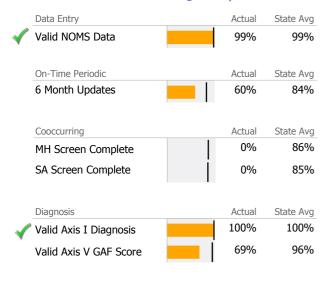
Connecticut Dept of Mental Health and Addiction Services Program Quality Dashboard

Reporting Period: July 2016 - June 2017 (Data as of Sep 13, 2017)

Program Activity

Measure	Actual	1 Yr Ago	Variance %	
Unique Clients	13	11	18%	•
Admits	5	6	-17%	•
Discharges	3	3	0%	
Bed Days	3,209	2,444	31%	•

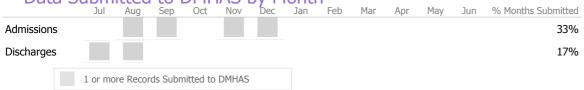
Data Submission Quality

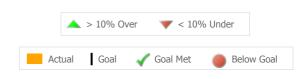


Discharge Outcomes



Data Submitted to DMHAS by Month





^{*} State Avg based on 70 Active Supervised Apartments Programs