Middlesex Hospital Mental Health Clinic

Middletown, CT

Connecticut Dept of Mental Health and Addiction Services Provider Quality Dashboard

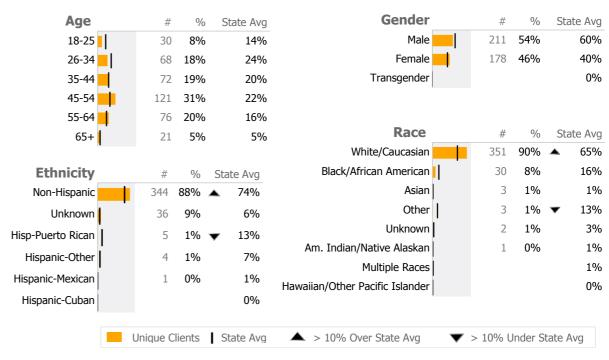
Reporting Period: July 2016 - June 2017 (Data as of Sep 13, 2017)

Provider Activity

Monthly Trend	Measure	Actual	1 Yr Ago	Variance %	
	Unique Clients	390	380	3%	
/	Admits	420	486	-14%	•
$\sqrt{}$	Discharges	429	603	-29%	•
	Service Hours	848	304	179%	•



Client Demographics



Survey Data Not Available

Case Management Program

Middlesex Hospital Mental Health Clinic

Mental Health - Case Management - Standard Case Management

Connecticut Dept of Mental Health and Addiction Services Program Quality Dashboard

Reporting Period: July 2016 - June 2017 (Data as of Sep 13, 2017)

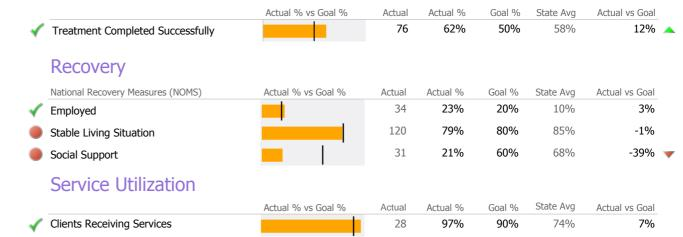
Program Activity

Measure	Actual	1 Yr Ago	Variance %	
Unique Clients	147	50	194%	•
Admits	114	44	159%	•
Discharges	123	13	846%	•
Service Hours	552	155		

Data Submission Quality

Data Entry	Actua	State Avg
Valid NOMS Data	79%	96%
On-Time Periodic	Actua	l State Avg
6 Month Updates	0%	73%

Discharge Outcomes



Data Submitted to DMHAS by Month

	Jul	Aug	Sep	Oct	Nov	Dec	Jan	Feb	Mar	Apr	May	Jun	% Months Submitted
Admissions													100%
Discharges													100%
Services													100%
	1 or mo	ore Reco	rds Subn	nitted to	DMHAS								



^{*} State Avg based on 31 Active Standard Case Management Programs

ED-Case Management-O+E

Middlesex Hospital Mental Health Clinic

Mental Health - Case Management - Outreach & Engagement

Connecticut Dept of Mental Health and Addiction Services Program Quality Dashboard

Reporting Period: July 2016 - June 2017 (Data as of Sep 13, 2017)

Program Activity

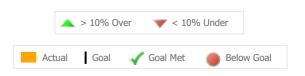
Measure	Actual	1 Yr Ago	Variance %	
Unique Clients	247	280	-12%	•
Admits	306	388	-21%	•
Discharges	306	388	-21%	•
Service Hours	296	1		

Service Engagement



Data Submitted to DMHAS by Month

	Jul	Aug	Sep	Oct	Nov	Dec	Jan	Feb	Mar	Apr	May	Jun	% Months Submitted
Admissions													92%
Discharges													92%
Services													67%
	1 or r	nore Reco	rds Subr	mitted to	DMHAS								



^{*} State Avg based on 39 Active Outreach & Engagement Programs