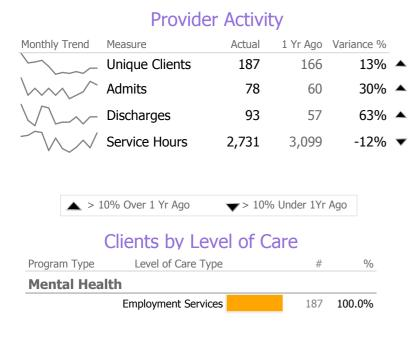
## Kuhn Employment Opportunities Inc. Meriden, CT

Connecticut Dept of Mental Health and Addiction Services Provider Quality Dashboard

Reporting Period: July 2016 - June 2017 (Data as of Sep 13, 2017)



### Consumer Satisfaction Survey (Based on 40 FY16 Surveys)



#### **Client Demographics**

Age	7	≠ %	State Avg	Gender	#	%	State Avg
18-25		7 4%	14%	Male 🗾	98	52%	60%
26-34	3	5 19%	24%	Female 📕	89	48%	40%
35-44	4	5 25%	20%	Transgender			0%
45-54	5	5 30%	22%				
55-64	3	9 21%	16%				
65+	4	4 2%	5%	Race	#	%	State Avg
•				White/Caucasian	138	74%	65%
Ethnicity	#	%	State Avg	Black/African American	32	17%	16%
Non-Hispanic	168	90%	▲ 74%	Other	9	5%	13%
Unknown	9	5%	6%	Asian	5	3%	1%
Hisp-Puerto Rican	7	4%	13%	Am. Indian/Native Alaskan	1	1%	1%
	3		7%	Hawaiian/Other Pacific Islander	1	1%	0%
Hispanic-Other	5	Ζ70		Unknown	1	1%	3%
Hispanic-Cuban			0%	Multiple Races			1%
Hispanic-Mexican			1%				
,							
	Unique	Clients	State Avg	▲ > 10% Over State Avg ▼	> 10% L	Inder St	ate Avg

#### Supported Employment 370270

Kuhn Employment Opportunities Inc.

Mental Health - Employment Services - Employment Services

#### Program Quality Dashboard

Reporting Period: July 2016 - June 2017 (Data as of Sep 13, 2017)

# Program Activity

Measure	Actual	1 Yr Ago	Variance %	
Unique Clients	178	157	13%	
Admits	75	59	27%	
Discharges	92	53	74%	
Service Hours	2,514	2,856	-12%	•

# Data Submission Quality

Data Entry		Actual	State Avg	
< Valid NOMS	Data	100%	97%	
On-Time Perio	odic	Actual	State Avg	
of Month Up	lates	100%	92%	

## Data Submitted to DMHAS by Month

	Jul	Aug	Sep	Oct	Nov	Dec	Jan	Feb	Mar	Apr	May	Jun	% Months Submitted
Admissions													100%
Discharges													100%
Services													100%
	4	D			DMUAC								

1 or more Records Submitted to DMHAS

## Recovery

National Recovery Measures (NOMS)	Actual % vs Goal %	Actual	Actual %	Goal %	State Avg	Actual vs Goal
Employed		69	38%	35%	43%	3%
Service Utilization						
	Actual % vs Goal %	Actual	Actual %	Goal %	State Avg	Actual vs Goal
Clients Receiving Services		97	100%	90%	97%	10%

	> 10% 0	ver 🔻 < 10%	6 Under	
Actual	Goal	🞻 Goal Met	Below Goa	al

\* State Avg based on 40 Active Employment Services Programs

#### Voc Mentor Program 307-272

Kuhn Employment Opportunities Inc.

Mental Health - Employment Services - Employment Services

#### Connecticut Dept of Mental Health and Addiction Services Program Quality Dashboard

Reporting Period: July 2016 - June 2017 (Data as of Sep 13, 2017)

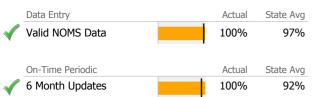
## **Program Activity**

Measure	Actual	1 Yr Ago	Variance %
Unique Clients	12	13	-8%
Admits	3	1	200% 🔺
Discharges	1	4	-75% 🔻
Service Hours	217	244	-11% 🔻

## Recovery

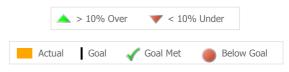
	National Recovery Measures (NOMS)	Actual % vs Goal %	Actual	Actual %	Goal %	State Avg	Actual vs Goal	
<	Employed		11	92%	35%	43%	57%	
	Service Utilization							
		Actual % vs Goal %	Actual	Actual %	Goal %	State Avg	Actual vs Goal	
$\checkmark$	Clients Receiving Services		11	100%	90%	97%	10%	

# Data Submission Quality



## Data Submitted to DMHAS by Month





\* State Avg based on 40 Active Employment Services Programs