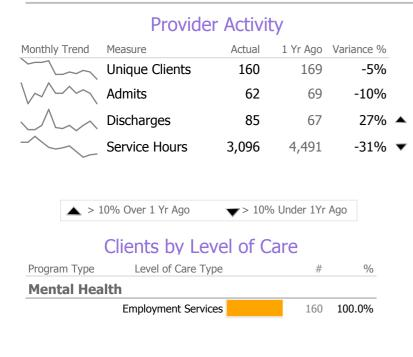
## Easter Seal Goodwill Ind. Rehab. Center Inc.

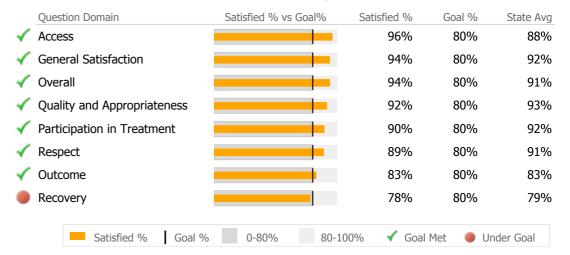
New Haven, CT

## Connecticut Dept of Mental Health and Addiction Services Provider Quality Dashboard

Reporting Period: July 2016 - June 2017 (Data as of Sep 13, 2017)



#### **Consumer Satisfaction Survey** (Based on 50 FY16 Surveys)



### **Client Demographics**

Age	#	%	State Avg	Gender	#	%	State Avg				
18-25 📕	18	11%	14%	Male 🗾	101	64%	60%				
26-34	36	23%	24%	Female	58	36%	40%				
35-44	35	22%	20%	Transgender			0%				
45-54	35	22%	22%								
55-64	32	20%	16%								
65+	3	2%	5%	Race	#	%	State Avg				
				White/Caucasian	72	45%	▼ 65%				
Ethnicity	#	%	State Avg	Black/African American	68	43%	<b>▲</b> 16%				
Non-Hispanic	139	87%	▲ 74%	Other <mark> </mark>	10	6%	13%				
Hisp-Puerto Rican	16	10%	13%	Multiple Races	7	4%	1%				
Hispanic-Other	4	3%	7%	Asian	2	1%	1%				
Unknown	1	1%	6%	Am. Indian/Native Alaskan	1	1%	1%				
, I	-	270		Hawaiian/Other Pacific Islander			0%				
Hispanic-Cuban			0%	Unknown			3%				
Hispanic-Mexican			1%								
Unique Clients ↓ State Avg ▲ > 10% Over State Avg ▼ > 10% Under State Avg											

Easter Seal Goodwill Ind. Rehab. Center Inc. Mental Health - Employment Services - Employment Services

#### Program Quality Dashboard

Reporting Period: July 2016 - June 2017 (Data as of Sep 13, 2017)

## **Program Activity**

Measure	Actual	1 Yr Ago	Variance %
Unique Clients	124	136	-9%
Admits	46	57	-19% 🔻
Discharges	68	55	24% 🔺
Service Hours	2,359	3,549	-34% 🔻

# Data Submission Quality

	Data Entry	Actual	State Avg
$\checkmark$	Valid NOMS Data	97%	97%
	On-Time Periodic	Actual	State Avg
$\checkmark$	6 Month Updates	100%	92%

### Data Submitted to DMHAS by Month

		Jul	Aug	Sep	Oct	Nov	Dec	Jan	Feb	Mar	Apr	May	Jun	% Months Submitted
Admissions	;													100%
Discharges														92%
Services														100%
		1 or mo	ore Reco	ds Subr	nitted to	DMHAS								

▲ > 10% Over ▼ < 10% Under</li>
Actual Goal ✓ Goal Met Below Goal

\* State Avg based on 40 Active Employment Services Programs

#### Recovery

	National Recovery Measures (NOMS)	Actual % vs Goal %	Actual	Actual %	Goal %	State Avg	Actual vs Goal
$\checkmark$	Employed		45	35%	35%	43%	0%
	Service Utilization						
		Actual % vs Goal %	Actual	Actual %	Goal %	State Avg	Actual vs Goal
$\checkmark$	Clients Receiving Services		64	100%	90%	97%	10%

Easter Seal Goodwill Ind. Rehab. Center Inc. Mental Health - Employment Services - Employment Services

#### Connecticut Dept of Mental Health and Addiction Services Program Quality Dashboard

Reporting Period: July 2016 - June 2017 (Data as of Sep 13, 2017)

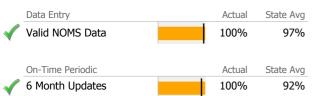
## **Program Activity**

Measure	Actual	1 Yr Ago	Variance %
Unique Clients	36	33	9%
Admits	16	12	33% 🔺
Discharges	17	12	42% 🔺
Service Hours	736	941	-22% 🔻

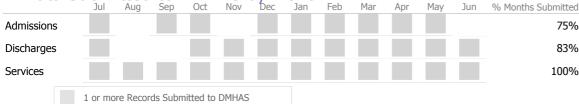
#### Recovery

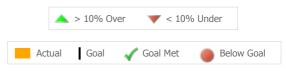
	National Recovery Measures (NOMS)	Actual % vs Goal %	Actual	Actual %	Goal %	State Avg	Actual vs Goal	
$\checkmark$	Employed		17	46%	35%	43%	11%	
	Service Utilization							
		Actual % vs Goal %	Actual	Actual %	Goal %	State Avg	Actual vs Goal	
$\checkmark$	Clients Receiving Services		20	100%	90%	97%	10%	

# Data Submission Quality



### Data Submitted to DMHAS by Month





\* State Avg based on 40 Active Employment Services Programs

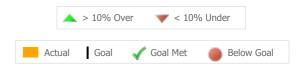
## **Program Activity**

Measure	Actual	1 Yr Ago	Variance %
Unique Clients	0		
Admits	-	-	
Discharges	-	-	
Service Hours	-	-	

## Data Submitted to DMHAS by Month

	Jul	Aug	Sep	Oct	Nov	Dec	Jan	Feb	Mar	Apr	May	Jun	% Months Submitted
Admissions													0%
Discharges													0%

1 or more Records Submitted to DMHAS



\* State Avg based on 39 Active Outreach & Engagement Programs