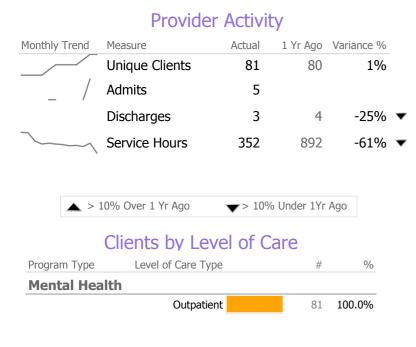
#### **Day Kimball Hospital**

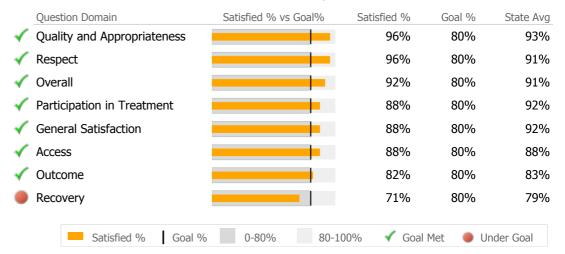
Putnam, CT

# Connecticut Dept of Mental Health and Addiction Services Provider Quality Dashboard

Reporting Period: July 2016 - June 2017 (Data as of Sep 13, 2017)



#### **Consumer Satisfaction Survey** (Based on 24 FY16 Surveys)



## **Client Demographics**

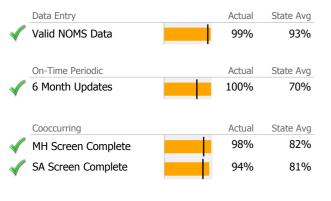
Age	#	%	State Avg	Gender	#	# % State Ave		te Avg
18-25	2	2%	▼ 14%	Female	58	72%	۸	40%
26-34	13	16%	24%	Male 📒 📔	23	28%	▼	60%
35-44	15	19%	20%	Transgender				0%
45-54	21	26%	22%					
55-64	16	20%	16%					
65+	14	17%	<b>▲</b> 5%	Race	#	%	Sta	te Avg
				White/Caucasian	73	90%		65%
Ethnicity	#	%	State Avg	Unknown	7	9%		3%
Non-Hispanic	68	84%	74%	Black/African American	1	1%	▼	16%
Unknown	13	16%	6%	Am. Indian/Native Alaskan				1%
Hispanic-Cuban			0%	Asian				1%
Hispanic-Mexican			1%	Multiple Races				1%
				Hawaiian/Other Pacific Islander				0%
Hispanic-Other			7%	Other			$\mathbf{v}$	13%
Hisp-Puerto Rican		,	▼ 13%					
<b>—</b> (	Jnique C	lients	State Avg	▲ > 10% Over State Avg ▼	> 10% U	nder S	tate A	vg

Reporting Period: July 2016 - June 2017 (Data as of Sep 13, 2017)

# **Program Activity**

Measure	Actual	1 Yr Ago	Variance %
Unique Clients	81	80	1%
Admits	5	-	
Discharges	3	4	-25% 🔻
Service Hours	352	892	-61% 🔻

# Data Submission Quality





# **Discharge Outcomes**

	Actual % vs Goal %	Actual	Actual %	Goal %	State Avg	Actual vs Goal	
Treatment Completed Successfully		0	0%	50%	45%	-50%	)
Recovery							
National Recovery Measures (NOMS)	Actual % vs Goal %	Actual	Actual %	Goal %	State Avg	Actual vs Goal	
Social Support		68	84%	60%	70%	24%	
Improved/Maintained Axis V GAF Score	· ·	66	85%	75%	59%	10%	
Stable Living Situation	· · · ·	77	95%	95%	86%	0%	1
Employed	<b>—</b>	16	20%	30%	23%	-10%	1
Service Utilization							
	Actual % vs Goal %	Actual	Actual %	Goal %	State Avg	Actual vs Goal	
Clients Receiving Services		54	69%	90%	90%	-21%	
Service Engagement							
Outpatient	Actual % vs Goal %	Actual	Actual %	Goal %	State Avg	Actual vs Goal	
outputient			0%	75%	65%	-75%	

### Data Submitted to DMHAS by Month





\* State Avg based on 92 Active Standard Outpatient Programs