Cornell Scott-Hill Health Corporation

New Haven, CT

Connecticut Dept of Mental Health and Addiction Services Provider Quality Dashboard

Reporting Period: July 2016 - June 2017 (Data as of Sep 13, 2017)

Provider Activity

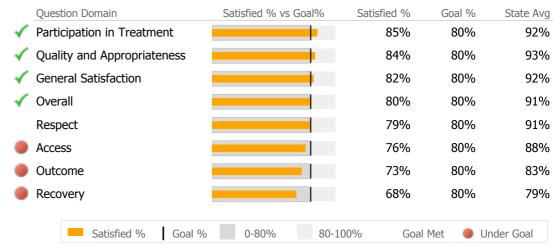




Clients by Level of Care

Program Type	Level of Care Type	#	%
Addiction			
	Residential Services	1,390	97.3%
Mental Healt	h		
riciitai ficale			
Mental Medic	Case Management	21	1.5%

Consumer Satisfaction Survey (Based on 445 FY16 Surveys)



Client Demographics

Age	#	%	State Avg	Gender	#	%	State Avg
18-25	130	9%	14%	Male	955	67%	60%
26-34	423	30%	24%	Female 📙	471	33%	40%
35-44	362	25%	20%	Transgender			0%
45-54	320	22%	22%				
55-64	176	12%	16%				
65+	14	1%	5%	Race	#	%	State Avg
				White/Caucasian	1,005	70%	65%
Ethnicity	#	%	State Avg	Other 	197	14%	13%
Non-Hispanic	1,189	83%	74%	Black/African American	196	14%	16%
Hisp-Puerto Rican	165	12%	13%	Unknown	14	1%	3%
Hispanic-Other	57	4%	7%	Am. Indian/Native Alaskan	6	0%	1%
Unknown	7	0%	6%	Asian	3	0%	1%
				Hawaiian/Other Pacific Islander	3	0%	0%
Hispanic-Mexican	5	0%	1%	Multiple Races	2	0%	1%
Hispanic-Cuban	3	0%	0%				
	Unique C	lients	State Avg	▲ > 10% Over State Avg ▼	> 10% \	Jnder St	ate Avg

Outreach & Engage.Srvs 915-294

Cornell Scott-Hill Health Corporation

Mental Health - Case Management - Outreach & Engagement

Connecticut Dept of Mental Health and Addiction Services Program Quality Dashboard

Reporting Period: July 2016 - June 2017 (Data as of Sep 13, 2017)

Program Activity

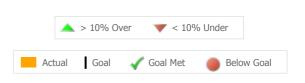
Measure	Actual	1 Yr Ago	Variance %	
Unique Clients	21	23	-9%	
Admits	11	3	267%	•
Discharges	5	13	-62%	▼
Service Hours	311	334	-7%	

Service Engagement



Data Submitted to DMHAS by Month
Jul Aug Sep Oct Nov Dec Jan Feb Mar Apr May Jun % Months Submitted

Admissions
Discharges
Services
1 or more Records Submitted to DMHAS



^{*} State Avg based on 39 Active Outreach & Engagement Programs

SBIRT Education

Cornell Scott-Hill Health Corporation

Addiction - Case Management - Outreach & Engagement

Connecticut Dept of Mental Health and Addiction Services Program Quality Dashboard

Reporting Period: July 2016 - June 2017 (Data as of Sep 13, 2017)

Program Activity

Measure	Actual	1 Yr Ago	Variance %
Unique Clients	0		
Admits	-	-	
Discharges	-	-	
Service Hours	-	_	

Data Submitted to DMHAS by Month

	Jul	Aug	Oct	Nov	Dec	Jan	Feb	Mar	Apr	May	Jun	% Months Submitted
Admissions												0%
Discharges												0%





^{*} State Avg based on 6 Active Outreach & Engagement Programs

SCRC Residential Detox 986600

Cornell Scott-Hill Health Corporation

Addiction - Residential Services - Medically Monitored Detox 3.7D

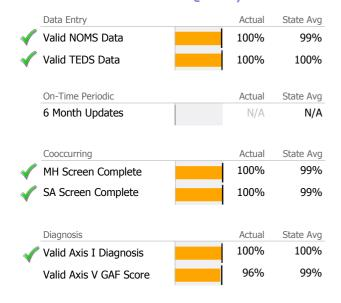
Connecticut Dept of Mental Health and Addiction Services Program Quality Dashboard

Reporting Period: July 2016 - June 2017 (Data as of Sep 13, 2017)

Program Activity

Measure	Actual	1 Yr Ago	Variance %
Unique Clients	1,390	1,361	2%
Admits	1,812	1,729	5%
Discharges	1,806	1,733	4%
Bed Days	7,091	6,627	7%

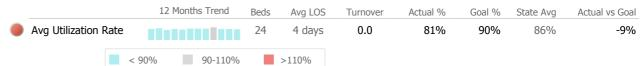
Data Submission Quality



Discharge Outcomes



Bed Utilization



Data Submitted to DMHAS by Month

	Ju	l Aug	Sep	Oct	Nov	Dec	Jan	Feb	Mar	Apr	May	Jun	% Months Submitted
Admissions	5												100%
Discharges	;												100%
	1 or	more Reco	rds Subr	nitted to	DMHAS								



^{*} State Avg based on 8 Active Medically Monitored Detox 3.7D Programs

Village of Power 915-280

Cornell Scott-Hill Health Corporation

Mental Health - Social Rehabilitation - Social Rehabilitation

Connecticut Dept of Mental Health and Addiction Services Program Quality Dashboard

Reporting Period: July 2016 - June 2017 (Data as of Sep 13, 2017)

Program Activity

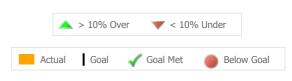
Measure	Actual	1 Yr Ago	Variance %	
Unique Clients	17	27	-37%	\blacksquare
Admits	4	10	-60%	•
Discharges	8	14	-43%	•
Service Hours	6,232	7,745	-20%	•
Social Rehab/PHP/IOP Days	0	0		

Service Utilization



Data Submitted to DMHAS by Month





^{*} State Avg based on 35 Active Social Rehabilitation Programs