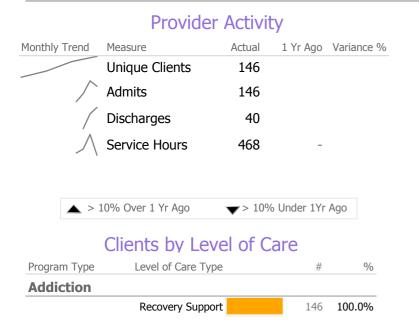
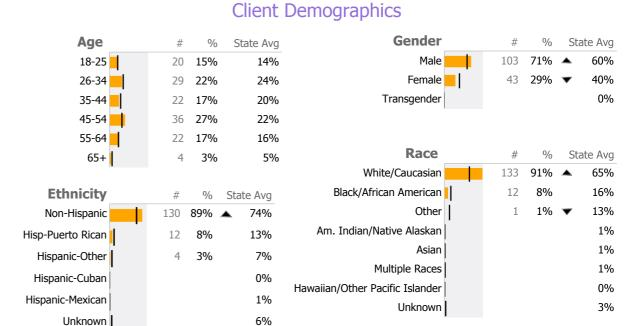
Reporting Period: July 2016 - June 2017 (Data as of Sep 13, 2017)





Survey Data Not Available

▲ > 10% Over State Avg

▼ > 10% Under State Avg

Unique Clients State Avg

Recovery Coaches in ED

CCAR

Addiction - Recovery Support - Advocacy Education

Connecticut Dept of Mental Health and Addiction Services Program Quality Dashboard

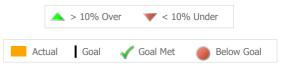
Reporting Period: July 2016 - June 2017 (Data as of Sep 13, 2017)

Program Activity

Measure	Actual	1 Yr Ago	Variance %
Unique Clients	146		
Admits	146	-	
Discharges	40	-	
Service Hours	468	-	

Data Submitted to DMHAS by Month

	Jul	Aug	Sep	Oct	Nov	Dec	Jan	Feb	Mar	Apr	May	Jun	% Months Submitted
Admissions													33%
Discharges													25%
Services													17%
	1 or m	ore Reco	rds Subn	nitted to	DMHAS								



^{*} State Avg based on 0 Active Advocacy Education Programs