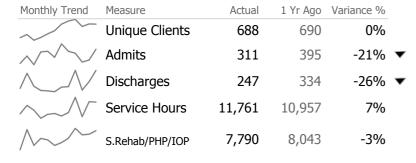
Catholic Charities of Fairfield County Inc.

Bridgeport, CT

Connecticut Dept of Mental Health and Addiction Services Provider Quality Dashboard

Reporting Period: July 2016 - June 2017 (Data as of Sep 13, 2017)

Provider Activity

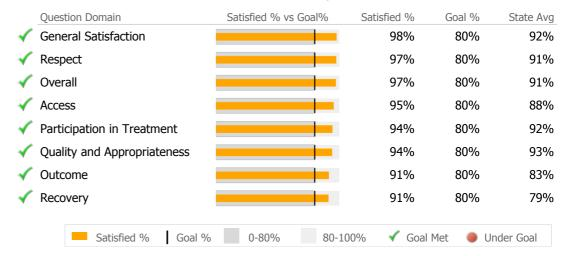




Clients by Level of Care

Program Type	Level of Care Type	#	%
Mental Health	1		
	Social Rehabilitation	345	44.5%
	Case Management	256	33.0%
	Community Support	175	22.6%

Consumer Satisfaction Survey (Based on 175 FY16 Surveys)



Client Demographics

Age	#	%	State Avg	Gender		#	%	State Avg
18-25	43	6%	14%	Male		409	59%	60%
26-34	94	14%	24%	Female		279	41%	40%
35-44	116	17%	20%	Transgender				0%
45-54	193	28%	22%					
55-64	182	27%	16%					
65+	55	8%	5%	Race		#	%	State Avg
,				White/Caucasian		469	68%	65%
Ethnicity	#	%	State Avg	Black/African American		140	20%	16%
Non-Hispanic	594	86%	1 74%	Other		52	8%	13%
Hispanic-Other	43	6%	7%	Asian		13	2%	1%
Hisp-Puerto Rican	41	6%	13%	Am. Indian/Native Alaskan		6	1%	1%
Unknown	6	1%	6%	Unknown		6	1%	3%
•				Multiple Races		1	0%	1%
Hispanic-Cuban	3	0%	0%	Hawaiian/Other Pacific Islander		1	0%	0%
Hispanic-Mexican	1	0%	1%					
	Unique C	lients	State Avg	▲ > 10% Over State Avg	▼ :	> 10% U	Inder St	ate Avg

CCR/FUSE

Catholic Charities of Fairfield County Inc.

Mental Health - Case Management - Supportive Housing - Development

Connecticut Dept of Mental Health and Addiction Services Program Quality Dashboard

Reporting Period: July 2016 - June 2017 (Data as of Sep 13, 2017)

Program Activity

Measure	Actual	1 Yr Ago	Variance %
Unique Clients	10		
Admits	10	-	
Discharges	-	-	
Service Hours	45	_	

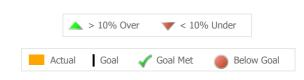
Recovery

National Recovery Measures (NOMS)	ACLUAI % VS GOAI %	ACLUdi	ACLUAI %	GOdi %	State Avg	Actual VS Goal	
Stable Living Situation		10	100%	85%	91%	15%	4
Service Utilization							
	Actual % vs Goal %	Actual	Actual %	Goal %	State Avg	Actual vs Goal	
Clients Receiving Services		10	100%	90%	91%	10%	

Data Submission Quality

Data Entry	Actual	State Avg
Valid NOMS Data	100%	98%
On-Time Periodic	Actual	State Avg
6 Month Updates	N/A	82%

		Jul	Aug	Sep	Oct	Nov	Dec	Jan	Feb	Mar	Apr	May	Jun	% Months Submitted
Admission	ns													8%
Discharge	:S													0%
Services														0%
	1	or mor	e Recor	ds Subm	itted to	DMHAS								



^{*} State Avg based on 53 Active Supportive Housing – Development Programs

Community Support 502285

Catholic Charities of Fairfield County Inc.

Mental Health - Community Support - CSP


Connecticut Dept of Mental Health and Addiction Services Program Quality Dashboard

Reporting Period: July 2016 - June 2017 (Data as of Sep 13, 2017)

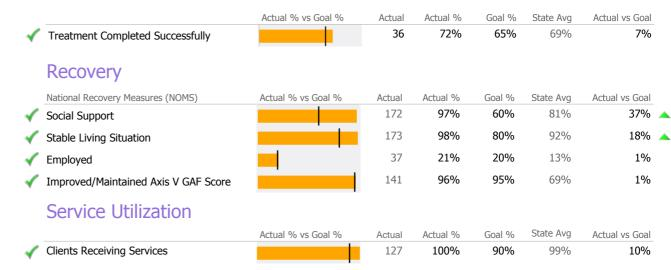
Program Activity

Measure	Actual	1 Yr Ago	Variance %
Unique Clients	175	174	1%
Admits	67	56	20% 🔺
Discharges	50	66	-24% ▼
Service Hours	5,403	4,890	10%

Data Submission Quality



Discharge Outcomes



	Jul	Aug	Sep	Oct	Nov	Dec	Jan	Feb	Mar	Apr	May	Jun	% Months Submitted
Admissions													100%
Discharges													75%
Services													100%
	1 or m	ore Reco	rds Subn	nitted to	DMHAS								



^{*} State Avg based on 48 Active CSP Programs

Conger House Next Step502562

Catholic Charities of Fairfield County Inc.

Mental Health - Case Management - Supportive Housing - Development

Connecticut Dept of Mental Health and Addiction Services Program Quality Dashboard

Reporting Period: July 2016 - June 2017 (Data as of Sep 13, 2017)

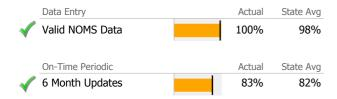
Program Activity

Measure	Actual	1 Yr Ago	Variance %	
Unique Clients	17	20	-15%	•
Admits	5	7	-29%	•
Discharges	2	8	-75%	•
Service Hours	1,535	840	83%	•

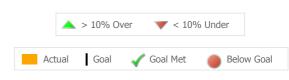
Recovery



Data Submission Quality







^{*} State Avg based on 53 Active Supportive Housing – Development Programs

FUSE 502557

Catholic Charities of Fairfield County Inc.

Mental Health - Case Management - Supportive Housing - Scattered Site

Connecticut Dept of Mental Health and Addiction Services
Program Quality Dashboard

Reporting Period: July 2016 - June 2017 (Data as of Sep 13, 2017)

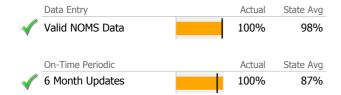
Program Activity

Measure	Actual	1 Yr Ago	Variance %	
Unique Clients	52	35	49%	•
Admits	21	10	110%	•
Discharges	19	4	375%	•
Service Hours	2,335	2,869	-19%	•

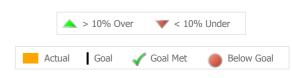
Recovery

	National Recovery Measures (NOMS)	Actual % vs Goal %	Actual	Actual %	Goal %	State Avg	Actual vs Goal
√	Stable Living Situation		44	85%	85%	85%	0%
	Service Utilization						
		Actual % vs Goal %	Actual	Actual %	Goal %	State Avg	Actual vs Goal
1	Clients Receiving Services		32	97%	90%	97%	7%

Data Submission Quality



	Jul	Aug	Sep	Oct	Nov	Dec	Jan	Feb	Mar	Apr	May	Jun	% Months Submitted
Admissions	5												67%
Discharges	5												50%
Services													100%
	1 or r	nore Reco	rds Subr	nitted to	DMHAS	5							



^{*} State Avg based on 69 Active Supportive Housing – Scattered Site Programs

Grass Plain St. HOT 502-294

Catholic Charities of Fairfield County Inc.

Mental Health - Case Management - Outreach & Engagement

Connecticut Dept of Mental Health and Addiction Services
Program Quality Dashboard

Reporting Period: July 2016 - June 2017 (Data as of Sep 13, 2017)

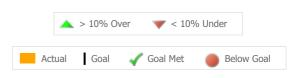
Program Activity

Measure	Actual	1 Yr Ago	Variance %	
Unique Clients	60	71	-15% ▼	
Admits	37	41	-10%	
Discharges	19	48	-60% ▼	
Service Hours	379	630	-40% ▼	

Service Engagement



		Jul	Aug	Sep	Oct	Nov	Dec	Jan	Feb	Mar	Apr	May	Jun	% Months Submitted
Admission	s													92%
Discharge	S													67%
Services														100%
	1 0	or more	e Recor	ds Subm	itted to	DMHAS								



^{*} State Avg based on 39 Active Outreach & Engagement Programs

HUD BOS - 134

Service Hours

Catholic Charities of Fairfield County Inc.

Mental Health - Case Management - Supportive Housing - Scattered Site

Connecticut Dept of Mental Health and Addiction Services Program Quality Dashboard

90%

97%

10%

Reporting Period: July 2016 - June 2017 (Data as of Sep 13, 2017)

100%

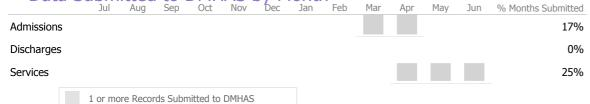
Program Activity Recovery National Recovery Measures (NOMS) Actual % vs Goal % Actual % Goal % State Avg Actual vs Goal Actual Measure 1 Yr Ago Variance % Actual 14% 85% 85% -71% 🔻 Stable Living Situation **Unique Clients** Admits 7 Service Utilization Discharges State Avg Actual % vs Goal % Actual Actual % Goal % Actual vs Goal

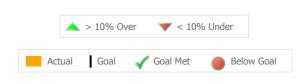
Clients Receiving Services

Data Submission Quality



91





^{*} State Avg based on 69 Active Supportive Housing – Scattered Site Programs

New Heights Soc Re 502-280

Catholic Charities of Fairfield County Inc.

Mental Health - Social Rehabilitation - Social Rehabilitation

Connecticut Dept of Mental Health and Addiction Services Program Quality Dashboard

Reporting Period: July 2016 - June 2017 (Data as of Sep 13, 2017)

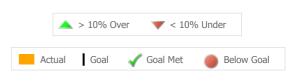
Program Activity

Measure	Actual	1 Yr Ago	Variance %	
Unique Clients	345	343	1%	
Admits	112	129	-13%	•
Discharges	95	108	-12%	•
Service Hours	-	-		
Social Rehab/PHP/IOP Days	7,790	8,043	-3%	

Service Utilization



		Jul	Aug	Sep	Oct	Nov	Dec	Jan	Feb	Mar	Apr	May	Jun	% Months Submitted
Admission	S													100%
Discharge	S													42%
Services														100%
		1 or mo	ore Reco	rds Subr	nitted to	DMHAS								



^{*} State Avg based on 35 Active Social Rehabilitation Programs

Next Steps Supportive Hsg, Bridgeport

Catholic Charities of Fairfield County Inc.

Mental Health - Case Management - Supportive Housing - Development

Connecticut Dept of Mental Health and Addiction Services Program Quality Dashboard

Goal %

State Avg

Actual vs Goal

Reporting Period: July 2016 - June 2017 (Data as of Sep 13, 2017)

Actual %

Actual

Program Activity

Measure	Actual	1 Yr Ago	Variance %	
Unique Clients	15	15	0%	
Admits	2	-		
Discharges	1	2	-50% 🔻	,
Service Hours	824	366	125% 🔺	

Recovery

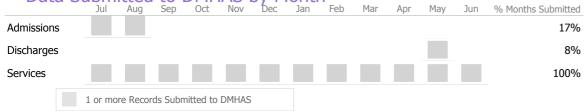
National Recovery Measures (NOMS)




Actual % vs Goal %

Data Submission Quality







^{*} State Avg based on 53 Active Supportive Housing – Development Programs

PATH - CM - Outreach and Eng

Catholic Charities of Fairfield County Inc.

Mental Health - Case Management - Outreach & Engagement

Connecticut Dept of Mental Health and Addiction Services Program Quality Dashboard

Reporting Period: July 2016 - June 2017 (Data as of Sep 13, 2017)

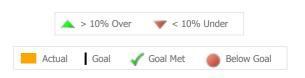
Program Activity

Measure	Actual	1 Yr Ago	Variance %	
Unique Clients	108	134	-19%	•
Admits	50	142	-65%	•
Discharges	61	84	-27%	•
Service Hours	700	764	-8%	

Service Engagement



	J	ul Aug	Sep	Oct	Nov	Dec	Jan	Feb	Mar	Apr	May	Jun	% Months Submitted
Admission	s												92%
Discharge	s												92%
Services													100%
	1 or	more Reco	rds Subi	mitted to	DMHAS								



^{*} State Avg based on 39 Active Outreach & Engagement Programs

PILOTS Scattered Site 502-553

Catholic Charities of Fairfield County Inc.

Mental Health - Case Management - Supportive Housing - Scattered Site

Connecticut Dept of Mental Health and Addiction Services Program Quality Dashboard

Reporting Period: July 2016 - June 2017 (Data as of Sep 13, 2017)

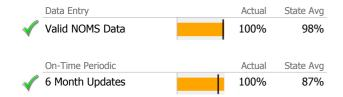
Program Activity

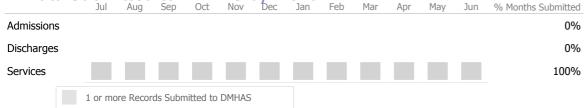
Measure	Actual	1 Yr Ago	Variance %	
Unique Clients	7	9	-22%	•
Admits	-	2	-100%	•
Discharges	-	2	-100%	•
Service Hours	449	597	-25%	•

Recovery



Data Submission Quality







^{*} State Avg based on 69 Active Supportive Housing – Scattered Site Programs