Career Resources

New Haven, CT

Connecticut Dept of Mental Health and Addiction Services Provider Quality Dashboard

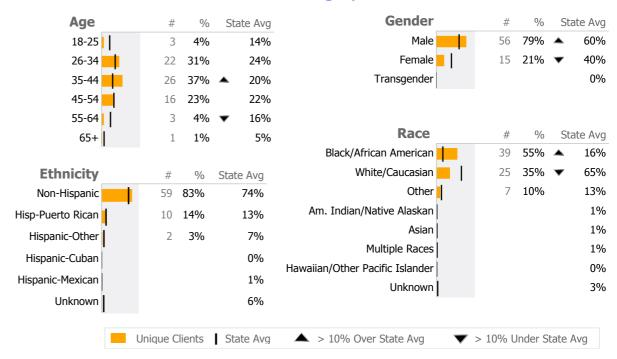
Reporting Period: July 2016 - June 2017 (Data as of Sep 13, 2017)

Provider Activity





Client Demographics



Survey Data Not Available

CJI Supported Employment

Career Resources

Mental Health - Employment Services - Employment Services

Connecticut Dept of Mental Health and Addiction Services Program Quality Dashboard

Reporting Period: July 2016 - June 2017 (Data as of Sep 13, 2017)

Program Activity

| Measure | Actual | 1 Yr Ago | Variance % | |
|----------------|--------|----------|------------|---|
| Unique Clients | 52 | 48 | 8% | |
| Admits | 31 | 38 | -18% | • |
| Discharges | 43 | 20 | 115% | • |
| Service Hours | 508 | - | | |

Recovery

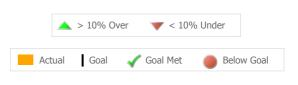
| 1 | Clients Receiving Services | | 16 | 100% | 90% | 97% | 10% | |
|---|-----------------------------------|--------------------|--------|----------|--------|-----------|----------------|---|
| | | Actual % vs Goal % | Actual | Actual % | Goal % | State Avg | Actual vs Goal | |
| | Service Utilization | | | | | | | |
| | Employed | | 13 | 22% | 35% | 43% | -13% | 7 |
| | National Recovery Measures (NOMS) | Actual % vs Goal % | Actual | Actual % | Goal % | State Avg | Actual vs Goal | |

Data Submission Quality

| Data Entry | Actual | State Avg |
|------------------|--------|-----------|
| Valid NOMS Data | 95% | 97% |
| On-Time Periodic | Actual | State Avg |
| 6 Month Updates | 83% | 92% |

Data Submitted to DMHAS by Month

| | | Jul | Aug | Sep | Oct | Nov | Dec | Jan | Feb | Mar | Apr | May | Jun | % Months Submitted |
|------------|---|---------|----------|---------|-----------|-------|-----|-----|-----|-----|-----|-----|-----|--------------------|
| Admissions | S | | | | | | | | | | | | | 92% |
| Discharges | 5 | | | | | | | | | | | | | 92% |
| Services | | | | | | | | | | | | | | 17% |
| | | 1 or mo | re Recor | ds Subn | nitted to | DMHAS | | | | | | | | |



^{*} State Avg based on 40 Active Employment Services Programs

CJI Supported Employment BPT

Career Resources

Mental Health - Employment Services - Employment Services

Connecticut Dept of Mental Health and Addiction Services Program Quality Dashboard

Reporting Period: July 2016 - June 2017 (Data as of Sep 13, 2017)

Program Activity

| Measure | Actual | 1 Yr Ago | Variance % |
|----------------|--------|----------|------------|
| Unique Clients | 19 | | |
| Admits | 19 | - | |
| Discharges | 5 | - | |
| Service Hours | 158 | _ | |

Recovery

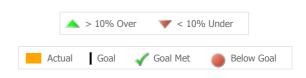


Data Submission Quality

| Data Entry | Actual | State Avg |
|------------------|--------|-----------|
| Valid NOMS Data | 92% | 97% |
| On-Time Periodic | Actual | State Avg |
| 6 Month Updates | 38% | 92% |

Data Submitted to DMHAS by Month

| | Jul | Aug | Sep | Oct | Nov | Dec | Jan | Feb | Mar | Apr | May | Jun | % Months Submitted |
|------------|---------|----------|---------|-----------|-------|-----|-----|-----|-----|-----|-----|-----|--------------------|
| Admissions | | | | | | | | | | | | | 58% |
| Discharges | | | | | | | | | | | | | 33% |
| Services | | | | | | | | | | | | | 17% |
| | 1 or mo | re Recor | ds Subn | nitted to | DMHAS | | | | | | | | |



^{*} State Avg based on 40 Active Employment Services Programs