Applied Behavioral Rehab Research Institute Inc

Bridgeport, CT

Connecticut Dept of Mental Health and Addiction Services Provider Quality Dashboard

State Avg

State Avg

16%

65%

1%

1%

1%

0%

13%

3%

60%

40%

0%

6 100%

2 33%

> 10% Under State Avg

Reporting Period: July 2016 - June 2017 (Data as of Sep 14, 2017)

Provider Activity Client Demographics 1 Yr Ago Variance % Monthly Trend Measure Actual Gender Age State Avg **Unique Clients** 6 10 **-40%** ▼ 18-25 14% Male -83% ▼ Admits 1 6 26-34 24% Female Discharges 2 6 -67% ▼ Transgender 35-44 2 33% 🔺 20% 45-54 50% 22% Service Hours 55-64 1 17% 16% Bed Days 1,822 1,747 4% Race 65+ 5% Black/African American **Ethnicity** White/Caucasian State Avg % > 10% Under 1Yr Ago > 10% Over 1 Yr Ago Am. Indian/Native Alaskan Non-Hispanic 5 83% 74% Asian Hisp-Puerto Rican 1 17% 13% Clients by Level of Care Multiple Races Hispanic-Cuban 0% Program Type Level of Care Type % Hawaiian/Other Pacific Islander Hispanic-Mexican 1% **Mental Health** Other 7% Hispanic-Other Unknown 6 **Residential Services** 100.0% Unknown 6%

Survey Data Not Available

▲ > 10% Over State Avg

Unique Clients State Avg

Homes for the Brave 134-250

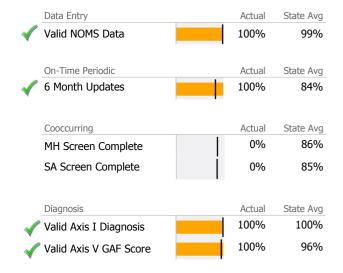
Applied Behavioral Rehab Research Institute Inc Mental Health - Residential Services - Supervised Apartments Connecticut Dept of Mental Health and Addiction Services Program Quality Dashboard

Reporting Period: July 2016 - June 2017 (Data as of Sep 14, 2017)

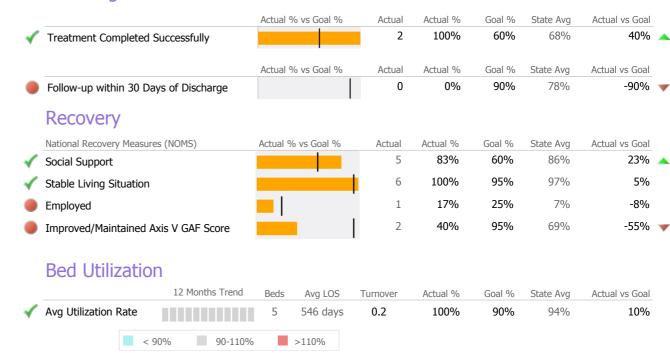
Program Activity

Measure	Actual	1 Yr Ago	Variance %	
Unique Clients	6	10	-40%	•
Admits	1	6	-83%	•
Discharges	2	6	-67%	•
Bed Days	1,822	1,747	4%	

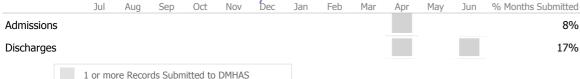
Data Submission Quality

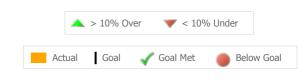


Discharge Outcomes



Data Submitted to DMHAS by Month





^{*} State Avg based on 70 Active Supervised Apartments Programs