#### **ACCESS Agency**

Willimantic, CT

Connecticut Dept of Mental Health and Addiction Services Provider Quality Dashboard

Reporting Period: July 2016 - June 2017 (Data as of Sep 13, 2017)

## **Provider Activity**

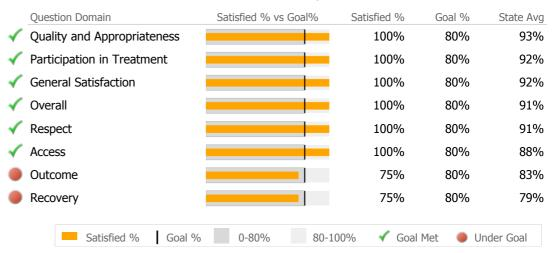




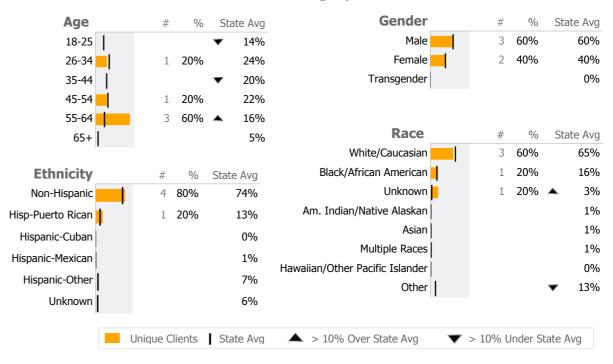
## Clients by Level of Care

Program Type	Level of Care Type	#	%
<b>Mental Health</b>			
	Case Management	5	100.0%





## **Client Demographics**



### **Next Steps SupportiveHsg414551**

**ACCESS Agency** 

Mental Health - Case Management - Supportive Housing - Scattered Site

Connecticut Dept of Mental Health and Addiction Services Program Quality Dashboard

Reporting Period: July 2016 - June 2017 (Data as of Sep 13, 2017)

# **Program Activity**

Measure	Actual	Actual 1 Yr Ago		
Unique Clients	5	5	0%	
Admits	1	1	0%	
Discharges	1	1	0%	
Service Hours	198	207	-5%	

## Recovery

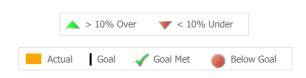
1	Clients Receiving Services		4	100%	90%	97%	10%	
		Actual % vs Goal %	Actual	Actual %	Goal %	State Avg	Actual vs Goal	
	Service Utilization							
<b>1</b>	Stable Living Situation		5	100%	85%	85%	15%	4
	National Recovery Measures (NOMS)	Actual % vs Goal %	Actual	Actual %	Goal %	State Avg	Actual vs Goal	

## **Data Submission Quality**



Data Submitted to DMHAS by Month





<sup>\*</sup> State Avg based on 69 Active Supportive Housing – Scattered Site Programs