#### **Supportive Environmental Living Facility Inc-SELF**


Waterbury, CT

Connecticut Dept of Mental Health and Addiction Services
Provider Quality Dashboard

Reporting Period: July 2015 - June 2016 (Data as of Sep 12, 2016)

## **Provider Activity**

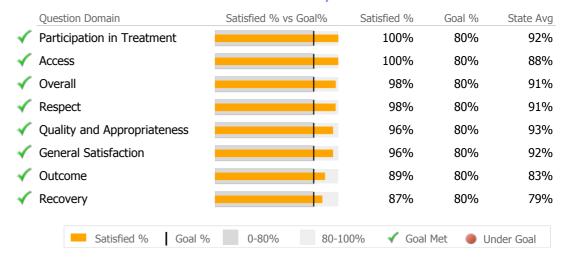




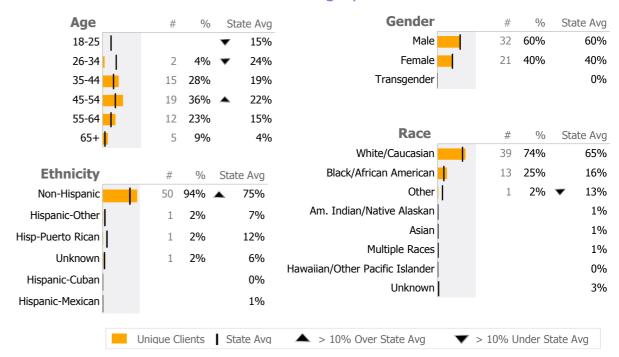
#### Clients by Level of Care

Program Type	Level of Care Type	#	%	
Mental Health	l			
	Residential Services	53	100.0%	

#### Consumer Satisfaction Survey (Based on 46 FY15 Surveys)



### **Client Demographics**



#### 19 Fourth St.ResSup 518-260


Supportive Environmental Living Facility Inc-SELF Mental Health - Residential Services - Residential Support Connecticut Dept of Mental Health and Addiction Services Program Quality Dashboard

Reporting Period: July 2015 - June 2016 (Data as of Sep 12, 2016)

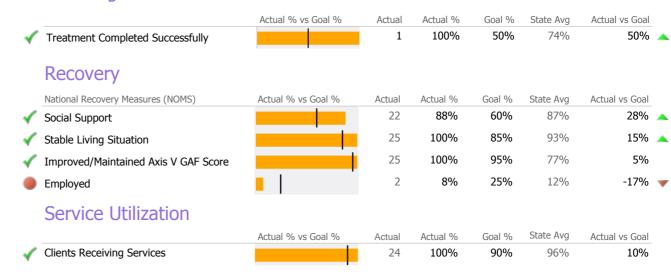
## **Program Activity**

Measure	Actual	1 Yr Ago	Variance %	
Unique Clients	25	28	-11%	•
Admits	1	3	-67%	•
Discharges	1	4	-75%	•
Service Hours	3,412	3,580	-5%	

# **Data Submission Quality**

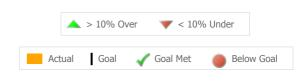


#### **Discharge Outcomes**



Data Submitted to DMHAS by Month





<sup>\*</sup> State Avg based on 42 Active Residential Support Programs

#### 19 Fourth St.SupRes 518-251

Supportive Environmental Living Facility Inc-SELF

Mental Health - Residential Services - Supervised Apartments

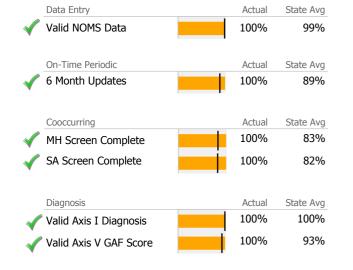
## Connecticut Dept of Mental Health and Addiction Services Program Quality Dashboard

Reporting Period: July 2015 - June 2016 (Data as of Sep 12, 2016)

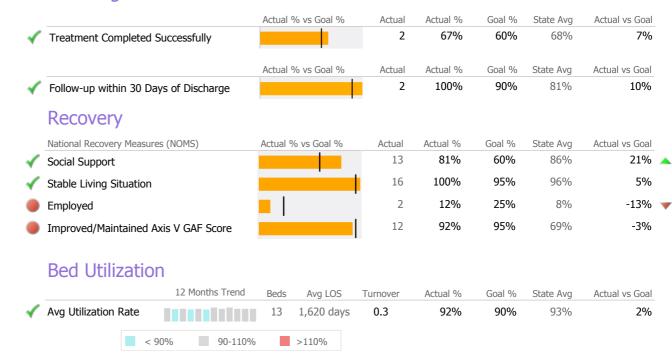
# **Program Activity**

Measure	Actual	1 Yr Ago	Variance %	
Unique Clients	16	16	0%	
Admits	4	4	0%	
Discharges	3	4	-25%	•
Bed Days	4,400	4,516	-3%	

# **Data Submission Quality**

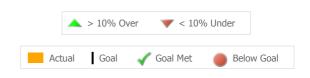


#### **Discharge Outcomes**



### Data Submitted to DMHAS by Month





<sup>\*</sup> State Avg based on 74 Active Supervised Apartments Programs

#### 47 PierpontStGeriSupRes518-252

Supportive Environmental Living Facility Inc-SELF

Mental Health - Residential Services - Supervised Apartments

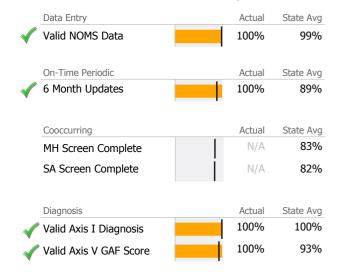
# Connecticut Dept of Mental Health and Addiction Services Program Quality Dashboard

Reporting Period: July 2015 - June 2016 (Data as of Sep 12, 2016)

# **Program Activity**

Measure	Actual	1 Yr Ago	Variance %	
Unique Clients	12	14	-14%	•
Admits	-	2	-100%	•
Discharges	-	2	-100%	•
Bed Days	4,392	4,366	1%	

# **Data Submission Quality**



## **Discharge Outcomes**

		Actual % vs Goal %	Actual	Actual %	Goal %	State Avg	Actual vs Goal
	Treatment Completed Successfully		N/A	N/A	60%	68%	N/A
		Actual % vs Goal %	Actual	Actual %	Goal %	State Avg	Actual vs Goal
	Follow-up within 30 Days of Discharge		N/A	N/A	90%	81%	N/A
	Recovery						
	National Recovery Measures (NOMS)	Actual % vs Goal %	Actual	Actual %	Goal %	State Avg	Actual vs Goal
<b>√</b>	Social Support		10	83%	60%	86%	23%
<b>√</b>	Stable Living Situation		12	100%	95%	96%	5%
	Improved/Maintained Axis V GAF Score		11	92%	95%	69%	-3%
	Employed		0	0%	25%	8%	-25%
	Bed Utilization						
	12 Months Trend	Beds Avg LOS	Turnover	Actual %	Goal %	State Avg	Actual vs Goal
<b>√</b>	Avg Utilization Rate	12 1,796 days	0.3	100%	90%	93%	10%
	< 90% 90-110%	>110%					

# Data Submitted to DMHAS by Month

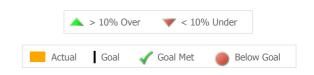
Admissions

Discharges

Jul Aug Sep Oct Nov Dec Jan Feb Mar Apr May Jun % Months Submitted

0%

1 or more Records Submitted to DMHAS



<sup>\*</sup> State Avg based on 74 Active Supervised Apartments Programs