St. Vincent DePaul Place Middletown Inc.

Middletown, CT

Connecticut Dept of Mental Health and Addiction Services Provider Quality Dashboard

Reporting Period: July 2015 - June 2016 (Data as of Sep 12, 2016)

Provider Activity

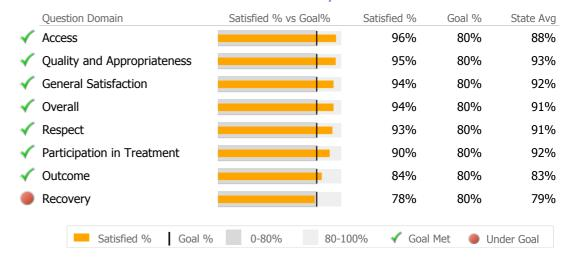




Clients by Level of Care

Program Type	Level of Care Type	#	%
Mental Health			
	Case Management	53	100.0%

Consumer Satisfaction Survey (Based on 47 FY15 Surveys)



Client Demographics

Age		#	%	Sta	ate Avg	Gender	#	%	Sta	te Avg
18-25		1	2%	•	15%	Male	38	72%	_	60%
26-34	Ì	3	6%	\blacksquare	24%	Female 📙	15	28%	•	40%
35-44		4	8%	\blacktriangledown	19%	Transgender				0%
45-54	•	16	30%		22%					
55-64		27	51%	_	15%					
65+		2	4%		4%	Race	#	%	Sta	te Avg
						White/Caucasian	39	74%		65%
Ethnicity		#	%	Stat	e Avg	Black/African American	13	25%		16%
Non-Hispanic		51	96%	_	75%	Other	1	2%	•	13%
Hisp-Puerto Rican		2	4%		12%	Am. Indian/Native Alaskan				1%
Hispanic-Cuban					0%	Asian				1%
						Multiple Races				1%
Hispanic-Mexican					1%	Hawaiian/Other Pacific Islander				0%
Hispanic-Other					7%	Unknown				3%
Unknown					6%					
		Iniquo C	lionto	I C+-	oto Ava	▲ > 10% Over State Avg	> 100/- 1	ndor C	tata A	VC
	Unique Clients									

Liberty Commons 314290

St. Vincent DePaul Place Middletown Inc.

Mental Health - Case Management - Supportive Housing - Development

Connecticut Dept of Mental Health and Addiction Services Program Quality Dashboard

Reporting Period: July 2015 - June 2016 (Data as of Sep 12, 2016)

Program Activity

Measure	Actual	1 Yr Ago	Variance %
Unique Clients	23	21	10%
Admits	2	-	
Discharges	2	-	
Service Hours	1,968	2,037	-3%

Recovery

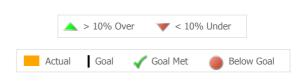
	National Recovery Measures (NOMS)	Actual % vs Goal %	Actual	Actual %	Goal %	State Avg	Actual vs Goal
1	Stable Living Situation		23	100%	85%	90%	15%
	Service Utilization						
		Actual % vs Goal %	Actual	Actual %	Goal %	State Avg	Actual vs Goal
1	Clients Receiving Services		21	100%	90%	90%	10%

Data Submission Quality



Data Submitted to DMHAS by Month





^{*} State Avg based on 54 Active Supportive Housing – Development Programs

Next Step Supportive Hsg314551

St. Vincent DePaul Place Middletown Inc.

Mental Health - Case Management - Supportive Housing - Scattered Site

Connecticut Dept of Mental Health and Addiction Services Program Quality Dashboard

Reporting Period: July 2015 - June 2016 (Data as of Sep 12, 2016)

Program Activity

Measure	Actual	1 Yr Ago	Variance %	
Unique Clients	30	27	11%	•
Admits	3	8	-63%	▼
Discharges	4	-		
Service Hours	3,821	2,817	36%	•

Recovery

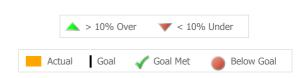


Data Submission Quality



Data Submitted to DMHAS by Month





^{*} State Avg based on 71 Active Supportive Housing – Scattered Site Programs