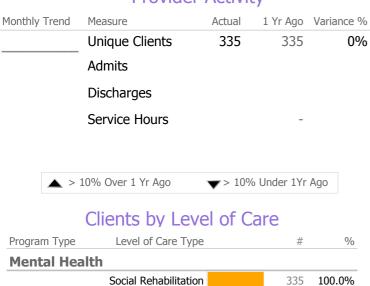
Shelter for the Homeless Inc.

Stamford, CT

Connecticut Dept of Mental Health and Addiction Services Provider Quality Dashboard

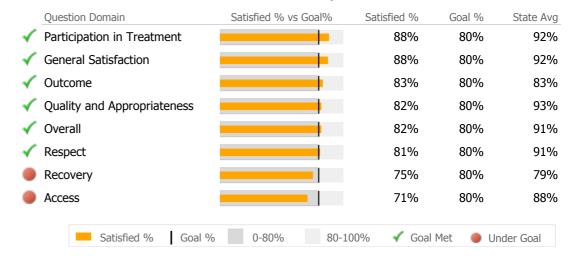
Reporting Period: July 2015 - June 2016 (Data as of Sep 12, 2016)

Provider Activity



Consumer Satisfaction Survey (Ba

(Based on 89 FY15 Surveys)



Client Demographics

Age	#	%	State Av	Gender		#	%	Sta	ite Avg
18-25	14	4%	▼ 15°	Male Male		332	99%	•	60%
26-34	58	17%	249	6 Female		3	1%	•	40%
35-44	74	22%	199	7 Transgender					0%
45-54	110	33%	▲ 22°	6					
55-64	69	21%	159						
65+	10	3%	40	Race		#	%	Sta	ite Avg
				Black/African American		122	36%	_	16%
Ethnicity	#	%	State Avg	White/Caucasian		110	33%	•	65%
Non-Hispanic	204	61%	▼ 75%	Other		96	29%	•	13%
Hispanic-Other	85	25%	^ 7%	Asian		4	1%		1%
Hisp-Puerto Rican	30	9%	12%	Am. Indian/Native Alaskan		3	1%		1%
Hispanic-Mexican	13	4%	1%	Multiple Races					1%
	2	1%	0%	Hawaiian/Other Pacific Islander					0%
Hispanic-Cuban				Unknown					3%
Unknown	1	0%	6%						
	Unique C	Clients	State Av	□ > 10% Over State Avg	▼ :	> 10% U	nder S	tate A	vg

597 S.Pacific St SocRe 118-284

Shelter for the Homeless Inc.

Days

Mental Health - Social Rehabilitation - Social Rehabilitation

Connecticut Dept of Mental Health and Addiction Services Program Quality Dashboard

Goal %

90%

State Avg

71%

Actual vs Goal

N/A 🔻

Reporting Period: July 2015 - June 2016 (Data as of Sep 12, 2016)

Actual %

Actual % vs Goal %

Actual

Program Activity

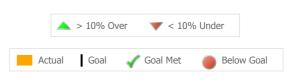
	transfer to the second
SORVICO	Utilization
OCI VICC	O CHILL CHOIL

Measure	Actual	1 Yr Ago	Variance %	
Unique Clients	335	335	0%	Clients Receiving Services
Admits	-	-		
Discharges	-	-		
Service Hours	-	-		
Social Rehab/PHP/IOP	0	0		

Data Submitted to DMHAS by Month

	Jul	Aug	Sep	Oct	Nov	Dec	Jan	Feb	Mar	Apr	May	Jun	% Months Submitted
Admissions													0%
Discharges													0%
Services													0%

1 or more Records Submitted to DMHAS



^{*} State Avg based on 38 Active Social Rehabilitation Programs

Rapid Re-Housing Program - 250

Shelter for the Homeless Inc.

Mental Health - Case Management - Supportive Housing - Scattered Site

Connecticut Dept of Mental Health and Addiction Services Program Quality Dashboard

Actual vs Goal

-85% 🔻

Reporting Period: July 2015 - June 2016 (Data as of Sep 12, 2016)

Program Activity

Measure	Actual	1 Yr Ago	Variance %
Unique Clients	0		
Admits	-	-	
Discharges	-	-	
Service Hours	_	_	

Recovery

National Recovery Measures (NOMS)	Actual % vs Goal %	Actual	Actual %	Goal %	Stat
Stable Living Situation		N/A	N/A	85%	
C : LICH II					

Service Utilization

	Actual % vs Goal %	Actual	Actual %	Goal %	State Avg	Actual vs Goal
Clients Receiving Services		N/A	N/A	90%	95%	N/A

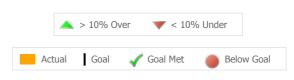
Data Submission Quality

Data Entry	Actual	State Avg
Valid NOMS Data	N/A	98%
On-Time Periodic	Actual	State Avg
6 Month Updates	N/A	80%

Data Submitted to DMHAS by Month

Admissions	0%
Discharges	0%

1 or more Records Submitted to DMHAS



^{*} State Avg based on 71 Active Supportive Housing – Scattered Site Programs