Middlesex Hospital Mental Health Clinic

Middletown, CT

Connecticut Dept of Mental Health and Addiction Services Provider Quality Dashboard

Reporting Period: July 2015 - June 2016 (Data as of Sep 12, 2016)

Provider Activity



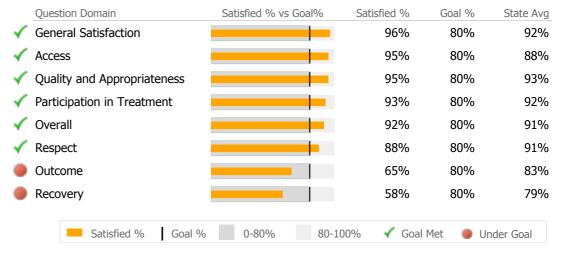


Clients by Level of Care

Program Type	Level of Care Type	#	%
Mental Health			
	Case Management	328	58.4%
	Outpatient	181	32.2%
	Inpatient Services	53	9.4%

Consumer Satisfaction Survey (Based on 8

(Based on 84 FY15 Surveys)



Client Demographics

Age		#	%	State Av	Gender		#	%	Sta	te Avg
18-25		41	7%	159	% Male	2	284	54%		60%
26-34	İ	79	14%	249	6 Female		245	46%		40%
35-44		86	16%	199	6 Transgender					0%
45-54	•	170	31%	229	6					
55-64	•	128	23%	159	6					
65+		44	8%	49	Race		#	%	Sta	te Avg
					White/Caucasian		186	89%	_	65%
Ethnicity		#	%	State Avg	Black/African American		52	9%		16%
Non-Hispanic		322	59%	▼ 75%	Other		6	1%	•	13%
Unknown		217	40%	6 %	Asian		2	0%		1%
Hisp-Puerto Rican		6	1%	▼ 12%	Unknown		2	0%		3%
Hispanic-Other		4	1%	7%	Am. Indian/Native Alaskan		1	0%		1%
ľ				0%	Multiple Races					1%
Hispanic-Cuban					Hawaiian/Other Pacific Islander					0%
Hispanic-Mexican				1%						
			l: t -	I C+-+- ^	A 100/ Our Chr. A		0/ 1	l	L_L_ A	
	U	nique C	lients	State Av	→ > 10% Over State Avg	▼ > 10	1% L	Inder S	tate A	vg

Acute Inpatient 308-111

Middlesex Hospital Mental Health Clinic Mental Health - Inpatient Services - Acute Psychiatric

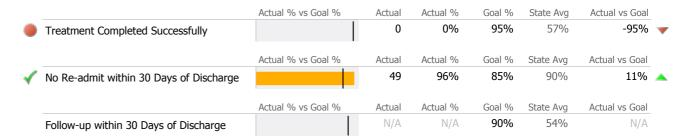
Connecticut Dept of Mental Health and Addiction Services Program Quality Dashboard

Reporting Period: July 2015 - June 2016 (Data as of Sep 12, 2016)

Program Activity

Measure	Actual	1 Yr Ago	Variance %
Unique Clients	53	53	0%
Admits	51	50	2%
Discharges	51	49	4%
Bed Days	2,048	1,893	8%

Discharge Outcomes

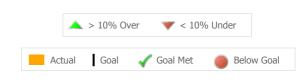


Bed Utilization



Data Submitted to DMHAS by Month

	Ju	I Aug	Sep	Oct	Nov	Dec	Jan	Feb	Mar	Apr	May	Jun	% Months Submitted
Admissions													100%
Discharges													100%
	1 or	more Reco	rds Subr	nitted to	DMHAS								



^{*} State Avg based on 29 Active Acute Psychiatric Programs

Case Management Program

Middlesex Hospital Mental Health Clinic

Mental Health - Case Management - Standard Case Management

Connecticut Dept of Mental Health and Addiction Services Program Quality Dashboard

Reporting Period: July 2015 - June 2016 (Data as of Sep 12, 2016)

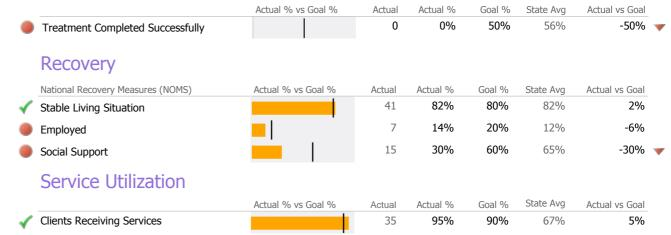
Program Activity

Measure	Actual	1 Yr Ago	Variance %	
Unique Clients	50	8	525%	•
Admits	44	7	529%	•
Discharges	13	2	550%	•
Service Hours	155	24		

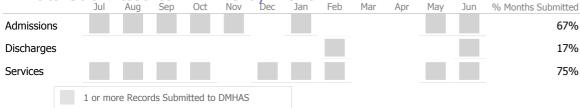
Data Submission Quality

Data Entry	Actual	State Avg
Valid NOMS Data	83%	96%
On-Time Periodic	Actual	State Avg
6 Month Updates	25%	65%

Discharge Outcomes



Data Submitted to DMHAS by Month





^{*} State Avg based on 31 Active Standard Case Management Programs

ED-Case Management-O+E

Middlesex Hospital Mental Health Clinic

Mental Health - Case Management - Outreach & Engagement

Connecticut Dept of Mental Health and Addiction Services Program Quality Dashboard

Reporting Period: July 2015 - June 2016 (Data as of Sep 12, 2016)

Program Activity

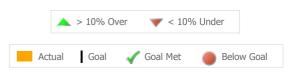
Measure	Actual	1 Yr Ago	Variance %	
Unique Clients	280	9	3011%	•
Admits	387	14	2664%	•
Discharges	387	14	2664%	•
Service Hours	1	-		

Service Engagement

Homeless Outreach	Actual % vs Goal %	Actual	Actual %	Goal %	State Avg	Actual vs Goal
at least 1 Service within 180 days		31	11%	50%	84%	-39% 🦤

Data Submitted to DMHAS by Month

	_	Jul	Aug	Sep	Oct	Nov	Dec	Jan	Feb	Mar	Apr	May	Jun	% Months Submitted
Admissions	5													100%
Discharges														100%
Services														8%
	10	or mor	e Recor	ds Subm	itted to	DMHAS								



^{*} State Avg based on 38 Active Outreach & Engagement Programs