Reporting Period: July 2015 - June 2016 (Data as of Sep 12, 2016)

Provider Activity

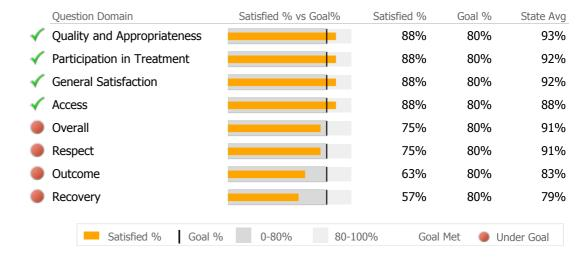




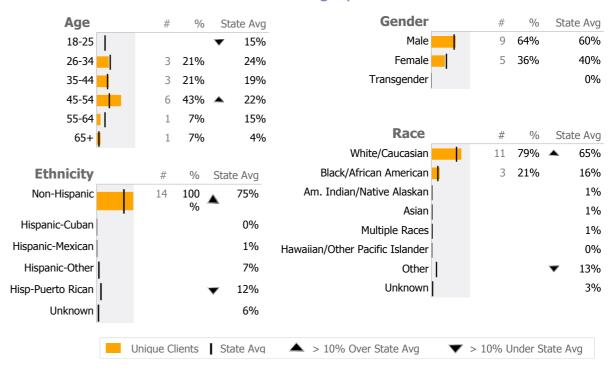
Clients by Level of Care

Program Type	Level of Care Type	#	%
Mental Health	1		
	Residential Services	14	100.0%

Consumer Satisfaction Survey (Based on 8 FY15 Surveys)



Client Demographics



Martin House - Recovery for Life - 255

Martin House

Mental Health - Residential Services - Supervised Apartments

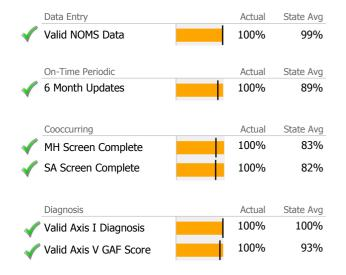
Connecticut Dept of Mental Health and Addiction Services Program Quality Dashboard

Reporting Period: July 2015 - June 2016 (Data as of Sep 12, 2016)

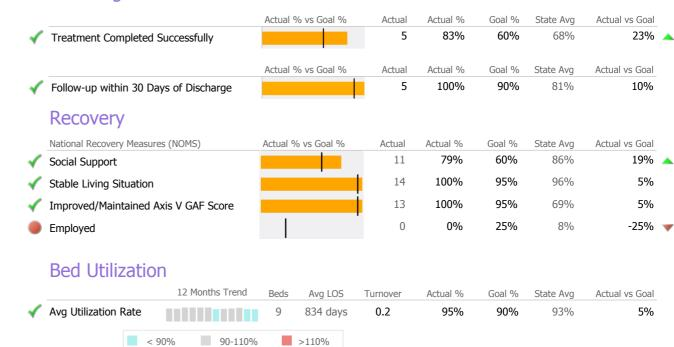
Program Activity

Measure	Actual	1 Yr Ago	Variance %	
Unique Clients	14	13	8%	
Admits	5	4	25%	•
Discharges	6	4	50%	•
Bed Days	3,115	3,164	-2%	

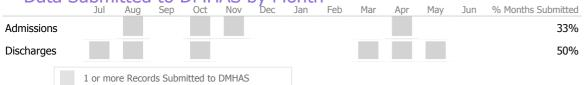
Data Submission Quality



Discharge Outcomes



Data Submitted to DMHAS by Month





^{*} State Avg based on 74 Active Supervised Apartments Programs