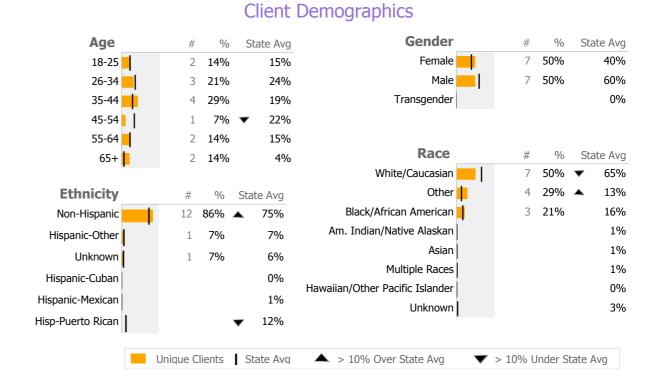
Manchester Memorial Hospital

Manchester, CT

Connecticut Dept of Mental Health and Addiction Services Provider Quality Dashboard

Reporting Period: July 2015 - June 2016 (Data as of Sep 12, 2016)

Provider Activity Monthly Trend Measure Actual 1 Yr Ago Variance % **Unique Clients** -81% **▼** 14 **-100%** ▼ 63 Admits Discharges 61 -100% ▼ Service Hours Bed Days 5,124 2% 5,016 > 10% Over 1 Yr Ago > 10% Under 1Yr Ago Clients by Level of Care Program Type Level of Care Type # % **Mental Health Inpatient Services** 14 100.0%



Survey Data Not Available

Acute Inpatient MH 608-110

Manchester Memorial Hospital

Mental Health - Inpatient Services - Acute Psychiatric

Connecticut Dept of Mental Health and Addiction Services Program Quality Dashboard

Reporting Period: July 2015 - June 2016 (Data as of Sep 12, 2016)

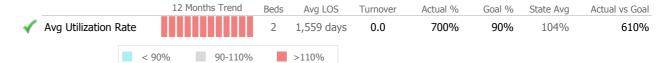
Program Activity

Measure	Actual	1 Yr Ago	Variance %	
Unique Clients	14	73	-81%	•
Admits	-	63	-100%	•
Discharges	-	61	-100%	•
Bed Days	5,124	5,016	2%	

Discharge Outcomes

	Actual % vs Goal %	Actual	Actual %	Goal %	State Avg	Actual vs Goal
Treatment Completed Successfully		N/A	N/A	95%	57%	N/A
	Actual % vs Goal %	Actual	Actual %	Goal %	State Avg	Actual vs Goal
No Re-admit within 30 Days of Discharge		N/A	N/A	85%	90%	N/A
	Actual % vs Goal %	Actual	Actual %	Goal %	State Avg	Actual vs Goal
Follow-up within 30 Days of Discharge		N/A	N/A	90%	54%	N/A

Bed Utilization



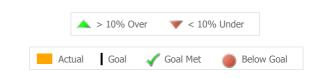
Data Submitted to DMHAS by Month

Admissions

Discharges

Oct Nov Dec Jan Feb Mar Apr May Jun % Months Submitted

1 or more Records Submitted to DMHAS



^{*} State Avg based on 29 Active Acute Psychiatric Programs