#### **Hands on Hartford**

Hartford, CT

Connecticut Dept of Mental Health and Addiction Services Provider Quality Dashboard

Reporting Period: July 2015 - June 2016 (Data as of Sep 12, 2016)

# **Provider Activity**





### Clients by Level of Care

Program Type	Level of Care Type		#	%	
<b>Mental Health</b>					
	Case Management		18	78.3%	
	Residential Services		5	21.7%	

### Consumer Satisfaction Survey (Based on 10 FY15 Surveys)



### **Client Demographics**

Age	#	%	State Avg	Gender	#	%	State Avg
18-25	1	4%	▼ 15%	Male	14	61%	60%
26-34	3	13%	<b>▼</b> 24%	Female	9	39%	40%
35-44	3	13%	19%	Transgender			0%
45-54	10	43%	<b>22</b> %				
55-64	5	22%	15%				
65+	1	4%	4%	Race	#	%	State Avg
				Black/African American	10	43%	<b>16%</b>
<b>Ethnicity</b>	#	%	State Avg	White/Caucasian	9	39%	<b>▼</b> 65%
Non-Hispanic	16	70%	75%	Other	2	9%	13%
Hisp-Puerto Rican	5	22%	12%	Multiple Races	1	4%	1%
Hispanic-Other	2	9%	7%	Unknown	1	4%	3%
Hispanic-Cuban			0%	Am. Indian/Native Alaskan			1%
·				Asian			1%
Hispanic-Mexican			1%	Hawaiian/Other Pacific Islander			0%
Unknown			6%	,			
	Unique C	Clients	State Avg	▲ > 10% Over State Avg	> 10% (	Inder S	tate Avg

### **Next Step Supportive Hsg605551**

Hands on Hartford

Mental Health - Case Management - Supportive Housing - Scattered Site

Connecticut Dept of Mental Health and Addiction Services Program Quality Dashboard

Reporting Period: July 2015 - June 2016 (Data as of Sep 12, 2016)

# **Program Activity**

Measure	Actual	1 Yr Ago	Variance %	
Unique Clients	9	8	13%	•
Admits	1	1	0%	
Discharges	1	-		
Service Hours	362	302	20%	•

### Recovery

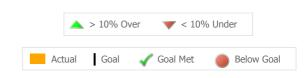
	National Recovery Measures (NOMS)	Actual % vs Goal %	Actual	Actual %	Goal %	State Avg	Actual vs Goal
<b>√</b>	Stable Living Situation		8	89%	85%	79%	4%
	Service Utilization						
		Actual % vs Goal %	Actual	Actual %	Goal %	State Avg	Actual vs Goal
	Clients Receiving Services		8	100%	90%	95%	10%

### **Data Submission Quality**



### Data Submitted to DMHAS by Month





<sup>\*</sup> State Avg based on 71 Active Supportive Housing – Scattered Site Programs

#### Peter's Retreat 605241

Hands on Hartford

Mental Health - Residential Services - Supervised Apartments

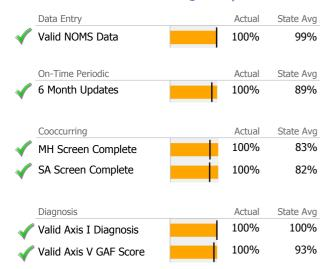
## Connecticut Dept of Mental Health and Addiction Services Program Quality Dashboard

Reporting Period: July 2015 - June 2016 (Data as of Sep 12, 2016)

# **Program Activity**

Measure	Actual	1 Yr Ago	Variance %	
Unique Clients	5	4	25%	•
Admits	1	-		
Discharges	1	-		
Bed Days	1,489	1,460	2%	

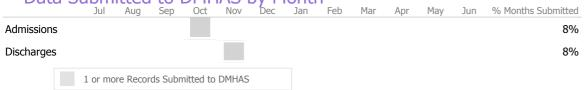
# **Data Submission Quality**



### **Discharge Outcomes**



# Data Submitted to DMHAS by Month





<sup>\*</sup> State Avg based on 74 Active Supervised Apartments Programs

### **Social Innovation Funded**

Hands on Hartford

Mental Health - Case Management - Supportive Housing - Scattered Site

Connecticut Dept of Mental Health and Addiction Services
Program Quality Dashboard

Reporting Period: July 2015 - June 2016 (Data as of Sep 12, 2016)

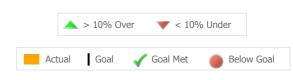
#### **Program Activity** Recovery National Recovery Measures (NOMS) Actual % Actual % vs Goal % Goal % State Avg Actual vs Goal Actual Measure 1 Yr Ago Variance % Actual 9 100% 85% 79% 15% Stable Living Situation **Unique Clients** Admits 9 Service Utilization Discharges State Avg Actual % vs Goal % Actual Actual % Goal % Actual vs Goal Clients Receiving Services 9 100% 90% 95% 10% Service Hours 119

### **Data Submission Quality**



Data Submitted to DMHAS by Month





<sup>\*</sup> State Avg based on 71 Active Supportive Housing – Scattered Site Programs