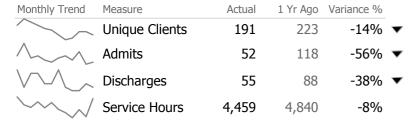
Catholic Charities- Waterbury

Waterbury, CT

Connecticut Dept of Mental Health and Addiction Services Provider Quality Dashboard

Reporting Period: July 2015 - June 2016 (Data as of Sep 12, 2016)

Provider Activity

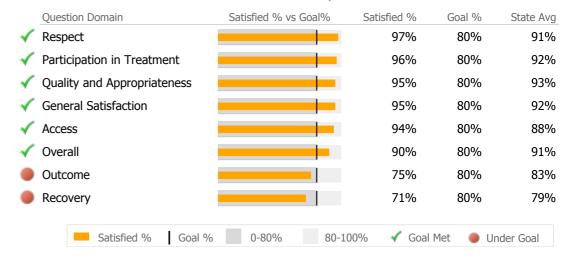




Clients by Level of Care

Program Type	Level of Care Type	%	
Mental Health	ı		
	Outpatient	124	59.3%
	Case Management	85	40.7%

Consumer Satisfaction Survey (Based on 81 FY15 Surveys)



Client Demographics

Age	#	%	State Avg	Gender	#	%	State Avg
18-25	5	3%	▼ 15%	Female	128	67%	40 %
26-34	19	10%	▼ 24%	Male	63	33%	▼ 60%
35-44	45	24%	19%	Transgender			0%
45-54	58	30%	22%				
55-64	54	28%	▲ 15%				
65+	10	5%	4%	Race	#	%	State Avg
				White/Caucasian	133	70%	65%
Ethnicity	#	%	State Avg	Other <mark> </mark>	33	17%	13%
Hisp-Puerto Rican	90	47%	12%	Black/African American	16	8%	16%
Non-Hispanic	63	33%	▼ 75%	Am. Indian/Native Alaskan	4	2%	1%
Hispanic-Other	33	17%	7%	Unknown	3	2%	3%
Unknown	3	2%	6%	Asian	2	1%	1%
· ·				Multiple Races			1%
Hispanic-Mexican	2	1%	1%	Hawaiian/Other Pacific Islander			0%
Hispanic-Cuban			0%	-			
_	Unique (lionto	State Avg	▲ > 10% Over State Avg ▼	√ > 10% U	Indor C	tato Ava

56 Church-1st Init OP 501-210X

Catholic Charities- Waterbury

Mental Health - Outpatient - Standard Outpatient

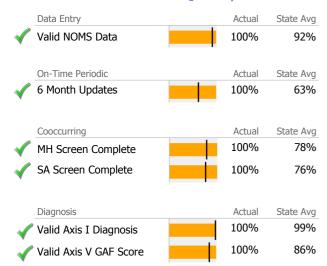
Connecticut Dept of Mental Health and Addiction Services Program Quality Dashboard

Reporting Period: July 2015 - June 2016 (Data as of Sep 12, 2016)

Program Activity

Measure	Actual	1 Yr Ago	Variance %	
Unique Clients	25	27	-7%	
Admits	9	19	-53%	•
Discharges	10	13	-23%	•
Service Hours	1,485	1,304	14%	•

Data Submission Quality

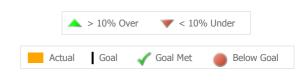


Discharge Outcomes



Data Submitted to DMHAS by Month

		II CCC G		\sim 11	17 NO	\sim $_{1}$	10110						
	Jul	Aug	Sep	Oct	Nov	Dec	Jan	Feb	Mar	Apr	May	Jun	% Months Submitted
Admissions													50%
Discharges													50%
Services													100%
	1 or m	ore Record	ds Sub	mitted to	DMHAS	5							



^{*} State Avg based on 94 Active Standard Outpatient Programs

Hispanic Family Hisp CM501-291

Catholic Charities- Waterbury

Mental Health - Case Management - Standard Case Management

Connecticut Dept of Mental Health and Addiction Services Program Quality Dashboard

Reporting Period: July 2015 - June 2016 (Data as of Sep 12, 2016)

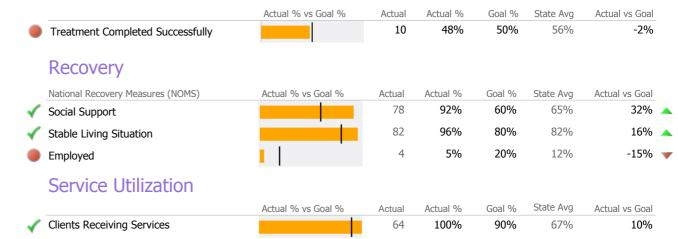
Program Activity

Measure	Actual	1 Yr Ago	Variance %	
Unique Clients	85	97	-12%	\blacksquare
Admits	11	13	-15%	•
Discharges	21	24	-13%	•
Service Hours	1,129	1,928	-41%	•

Data Submission Quality

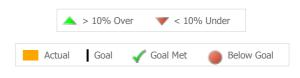


Discharge Outcomes



Data Submitted to DMHAS by Month

		Jul	Aug	Sep	Oct	Nov	Dec	Jan	Feb	Mar	Apr	May	Jun	% Months Submitted
Admission	s													58%
Discharges	5													83%
Services														100%
	1	or moi	re Recor	ds Subn	nitted to	DMHAS								



^{*} State Avg based on 31 Active Standard Case Management Programs

Outpatient Clinical 501-290

Catholic Charities- Waterbury

Mental Health - Outpatient - Standard Outpatient


Connecticut Dept of Mental Health and Addiction Services Program Quality Dashboard

Reporting Period: July 2015 - June 2016 (Data as of Sep 12, 2016)

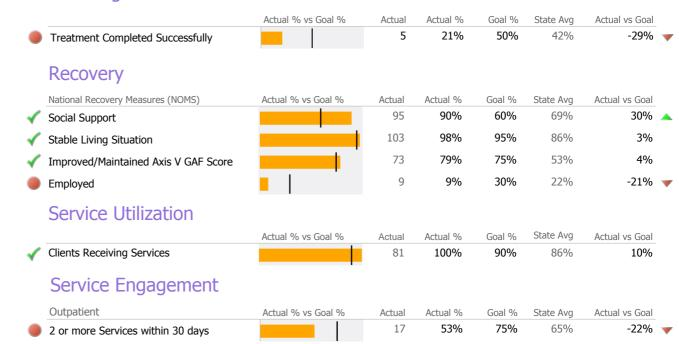
Program Activity

Measure	Actual	1 Yr Ago	Variance %	
Unique Clients	104	123	-15%	•
Admits	32	86	-63%	•
Discharges	24	51	-53%	•
Service Hours	1,845	1,608	15%	•

Data Submission Quality



Discharge Outcomes



Data Submitted to DMHAS by Month

	Jul	Aug	Sep	Oct	Nov	Dec	Jan	Feb	Mar	Apr	May	Jun	% Months Submitted
Admissions													100%
Discharges													75%
Services													100%
	1 or m	ore Recoi	rds Subn	nitted to	DMHAS	5							



^{*} State Avg based on 94 Active Standard Outpatient Programs