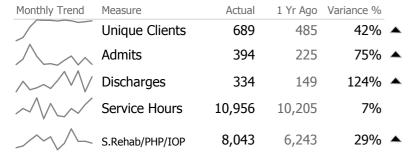
#### **Catholic Charities of Fairfield County Inc.**

Bridgeport, CT

Connecticut Dept of Mental Health and Addiction Services Provider Quality Dashboard

Reporting Period: July 2015 - June 2016 (Data as of Sep 12, 2016)

## **Provider Activity**





## Clients by Level of Care

| Program Type Level of Care Type | #   | %     |
|---------------------------------|-----|-------|
| Mental Health                   |     |       |
| Social Rehabilitation           | 343 | 42.7% |
| Case Management                 | 274 | 34.1% |
| Community Support               | 174 | 21.6% |
| Recovery Support                | 13  | 1.6%  |

#### Consumer Satisfaction Survey (Based on 172 FY15 Surveys)



## **Client Demographics**

| Age               | #        | %      | State Avg    | Gender                          | #         | %        | State Avg |
|-------------------|----------|--------|--------------|---------------------------------|-----------|----------|-----------|
| 18-25             | 52       | 8%     | 15%          | Male                            | 390       | 57%      | 60%       |
| 26-34             | 88       | 13%    | <b>▼</b> 24% | Female 🔀                        | 299       | 43%      | 40%       |
| 35-44             | 118      | 17%    | 19%          | Transgender                     |           |          | 0%        |
| 45-54             | 201      | 29%    | 22%          |                                 |           |          |           |
| 55-64             | 178      | 26%    | <b>▲</b> 15% |                                 |           |          |           |
| 65+               | 47       | 7%     | 4%           | Race                            | #         | %        | State Avg |
|                   |          |        |              | White/Caucasian                 | 478       | 69%      | 65%       |
| <b>Ethnicity</b>  | #        | %      | State Avg    | Black/African American          | 137       | 20%      | 16%       |
| Non-Hispanic      | 603      | 88%    | <b>▲</b> 75% | Other                           | 46        | 7%       | 13%       |
| Hispanic-Other    | 41       | 6%     | 7%           | Asian                           | 11        | 2%       | 1%        |
| Hisp-Puerto Rican | 36       | 5%     | 12%          | Unknown                         | 8         | 1%       | 3%        |
| Unknown           | 7        | 1%     | 6%           | Am. Indian/Native Alaskan       | 6         | 1%       | 1%        |
| ļ.                | •        |        |              | Multiple Races                  | 2         | 0%       | 1%        |
| Hispanic-Cuban    | 1        | 0%     | 0%           | Hawaiian/Other Pacific Islander | 1         | 0%       | 0%        |
| Hispanic-Mexican  | 1        | 0%     | 1%           |                                 |           |          |           |
|                   | Unique C | lients | State Avg    | ▲ > 10% Over State Avg          | ′ > 10% L | Jnder St | ate Avg   |

#### **Conger House Next Step502562**

Catholic Charities of Fairfield County Inc.

Mental Health - Case Management - Supportive Housing - Development

Connecticut Dept of Mental Health and Addiction Services Program Quality Dashboard

Reporting Period: July 2015 - June 2016 (Data as of Sep 12, 2016)

# **Program Activity**

| Measure        | Actual | 1 Yr Ago | Variance % |   |
|----------------|--------|----------|------------|---|
| Unique Clients | 19     | 17       | 12%        | • |
| Admits         | 6      | 6        | 0%         |   |
| Discharges     | 8      | 4        | 100%       | • |
| Service Hours  | 840    | 856      | -2%        |   |

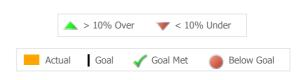
## Recovery

|          | National Recovery Measures (NOMS) | Actual % vs Goal % | Actual | Actual % | Goal % | State Avg | Actual vs Goal |
|----------|-----------------------------------|--------------------|--------|----------|--------|-----------|----------------|
| <b>√</b> | Stable Living Situation           |                    | 19     | 100%     | 85%    | 90%       | 15%            |
|          | Service Utilization               |                    |        |          |        |           |                |
|          |                                   | Actual % vs Goal % | Actual | Actual % | Goal % | State Avg | Actual vs Goal |
|          | Clients Receiving Services        |                    | 9      | 82%      | 90%    | 90%       | -8%            |

## **Data Submission Quality**

|   | Data Entry       | Actual | State Avg |
|---|------------------|--------|-----------|
| • | Valid NOMS Data  | 100%   | 97%       |
|   | On-Time Periodic | Actual | State Avg |
|   | 6 Month Updates  | 17%    | 71%       |

| 2 4 64     | Jul     | Aug      | Sep     | Oct       | Nov   | Dec | Jan | Feb | Mar | Apr | May | Jun | % Months Submitted |
|------------|---------|----------|---------|-----------|-------|-----|-----|-----|-----|-----|-----|-----|--------------------|
| Admissions |         |          |         |           |       |     |     |     |     |     |     |     | 25%                |
| Discharges |         |          |         |           |       |     |     |     |     |     |     |     | 33%                |
| Services   |         |          |         |           |       |     |     |     |     |     |     |     | 100%               |
|            | 1 or mo | re Recor | ds Subm | nitted to | DMHAS |     |     |     |     |     |     |     |                    |



<sup>\*</sup> State Avg based on 54 Active Supportive Housing – Development Programs

#### CSP/RP Prog502285

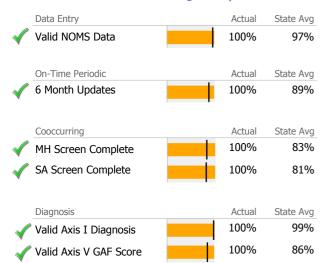
Catholic Charities of Fairfield County Inc. Mental Health - Community Support - CSP Connecticut Dept of Mental Health and Addiction Services Program Quality Dashboard

Reporting Period: July 2015 - June 2016 (Data as of Sep 12, 2016)

## **Program Activity**

| Measure        | Actual | 1 Yr Ago | Variance % |   |
|----------------|--------|----------|------------|---|
| Unique Clients | 174    | 159      | 9%         |   |
| Admits         | 56     | 49       | 14%        | • |
| Discharges     | 66     | 39       | 69%        | • |
| Service Hours  | 4,890  | 4,647    | 5%         |   |

## **Data Submission Quality**



#### **Discharge Outcomes**



|            | Jul     | Aug       | Sep     | Oct       | Nov   | Dec | Jan | Feb | Mar | Apr | May | Jun | % Months Submitted |
|------------|---------|-----------|---------|-----------|-------|-----|-----|-----|-----|-----|-----|-----|--------------------|
| Admissions |         |           |         |           |       |     |     |     |     |     |     |     | 100%               |
| Discharges |         |           |         |           |       |     |     |     |     |     |     |     | 100%               |
| Services   |         |           |         |           |       |     |     |     |     |     |     |     | 100%               |
|            | 1 or mo | re Record | ds Subn | nitted to | DMHAS | ;   |     |     |     |     |     |     |                    |



<sup>\*</sup> State Avg based on 44 Active CSP Programs

#### **FUSE 502557**

Catholic Charities of Fairfield County Inc.

Mental Health - Case Management - Supportive Housing - Scattered Site

## Connecticut Dept of Mental Health and Addiction Services Program Quality Dashboard

Reporting Period: July 2015 - June 2016 (Data as of Sep 12, 2016)

# **Program Activity**

| Measure        | Actual | 1 Yr Ago | Variance % |   |
|----------------|--------|----------|------------|---|
| Unique Clients | 35     | 28       | 25%        | • |
| Admits         | 10     | 3        | 233%       | • |
| Discharges     | 4      | 3        | 33%        | • |
| Service Hours  | 2,869  | 2,529    | 13%        | • |

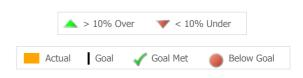
#### Recovery

| National Recovery Measures (NOMS) | Actual % vs Goal % | Actual | Actual % | Goal % | State Avg | Actual vs Goal |   |
|-----------------------------------|--------------------|--------|----------|--------|-----------|----------------|---|
| Stable Living Situation           |                    | 25     | 71%      | 85%    | 79%       | -14%           | 1 |
| Service Utilization               |                    |        |          |        |           |                |   |
|                                   | Actual % vs Goal % | Actual | Actual % | Goal % | State Avg | Actual vs Goal |   |
| Clients Receiving Services        |                    | 30     | 97%      | 90%    | 95%       | 7%             |   |

### **Data Submission Quality**







<sup>\*</sup> State Avg based on 71 Active Supportive Housing – Scattered Site Programs

#### **Grass Plain St. HOT 502-294**

Catholic Charities of Fairfield County Inc.

Mental Health - Case Management - Outreach & Engagement

Connecticut Dept of Mental Health and Addiction Services Program Quality Dashboard

Reporting Period: July 2015 - June 2016 (Data as of Sep 12, 2016)

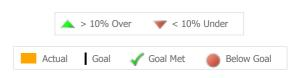
# **Program Activity**

| Measure        | Actual | 1 Yr Ago | Variance % |                |
|----------------|--------|----------|------------|----------------|
| Unique Clients | 71     | 85       | -16%       | $\blacksquare$ |
| Admits         | 41     | 55       | -25%       | •              |
| Discharges     | 48     | 54       | -11%       | •              |
| Service Hours  | 630    | 645      | -2%        |                |

#### Service Engagement



|            |   | Jul    | Aug      | Sep     | Oct      | Nov   | Dec | Jan | Feb | Mar | Apr | May | Jun | % Months Submitted |
|------------|---|--------|----------|---------|----------|-------|-----|-----|-----|-----|-----|-----|-----|--------------------|
| Admission  | S |        |          |         |          |       |     |     |     |     |     |     |     | 100%               |
| Discharges | 5 |        |          |         |          |       |     |     |     |     |     |     |     | 75%                |
| Services   |   |        |          |         |          |       |     |     |     |     |     |     |     | 100%               |
|            | 1 | or moi | re Recor | ds Subm | itted to | DMHAS |     |     |     |     |     |     |     |                    |



<sup>\*</sup> State Avg based on 38 Active Outreach & Engagement Programs

#### **Mentoring 502-281**

Catholic Charities of Fairfield County Inc.

Mental Health - Recovery Support - Peer Based Mentoring

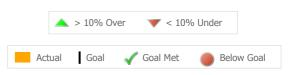
Connecticut Dept of Mental Health and Addiction Services Program Quality Dashboard

Reporting Period: July 2015 - June 2016 (Data as of Sep 12, 2016)

# **Program Activity**

| Measure        | Actual | 1 Yr Ago | Variance % |   |
|----------------|--------|----------|------------|---|
| Unique Clients | 13     | 11       | 18%        | • |
| Admits         | 8      | 5        | 60%        | • |
| Discharges     | 12     | 6        | 100%       | • |

| Dati       | a ou | וווטג   | ILLEU     | ιU     | וויוט     | IAS   | יו עט | IUITU |     |     |     |     |     |                    |
|------------|------|---------|-----------|--------|-----------|-------|-------|-------|-----|-----|-----|-----|-----|--------------------|
|            |      | Jul     | Aug       | Sep    | Oct       | Nov   | Dec   | Jan   | Feb | Mar | Apr | May | Jun | % Months Submitted |
| Admissions | 6    |         |           |        |           |       |       |       |     |     |     |     |     | 50%                |
| Discharges | ;    |         |           |        |           |       |       |       |     |     |     |     |     | 58%                |
|            |      | 1 or mo | ore Recor | ds Sub | mitted to | DMHAS | S     |       |     |     |     |     |     |                    |



<sup>\*</sup> State Avg based on 2 Active Peer Based Mentoring Programs

#### **New Heights Soc Re 502-280**

Catholic Charities of Fairfield County Inc.

Mental Health - Social Rehabilitation - Social Rehabilitation

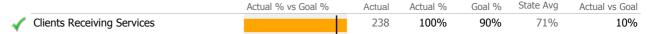
Connecticut Dept of Mental Health and Addiction Services Program Quality Dashboard

Reporting Period: July 2015 - June 2016 (Data as of Sep 12, 2016)

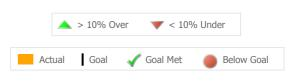
# **Program Activity**

| Measure                      | Actual | 1 Yr Ago | Variance % |   |
|------------------------------|--------|----------|------------|---|
| Unique Clients               | 343    | 255      | 35%        | • |
| Admits                       | 129    | 106      | 22%        | • |
| Discharges                   | 108    | 42       | 157%       | • |
| Service Hours                | -      |          | -100%      | • |
| Social Rehab/PHP/IOP<br>Days | 8,043  | 6,243    | 29%        | • |

#### Service Utilization



|           |   | Jul    | Aug      | Sep     | Oct      | Nov   | Dec | Jan | Feb | Mar | Apr | May | Jun | % Months Submitted |
|-----------|---|--------|----------|---------|----------|-------|-----|-----|-----|-----|-----|-----|-----|--------------------|
| Admission | s |        |          |         |          |       |     |     |     |     |     |     |     | 100%               |
| Discharge | s |        |          |         |          |       |     |     |     |     |     |     |     | 75%                |
| Services  |   |        |          |         |          |       |     |     |     |     |     |     |     | 100%               |
|           | 1 | or moi | re Recor | ds Subm | itted to | DMHAS |     |     |     |     |     |     |     |                    |



<sup>\*</sup> State Avg based on 38 Active Social Rehabilitation Programs

#### **Next Steps Supportive Hsg, Bridgeport**

Catholic Charities of Fairfield County Inc.

Mental Health - Case Management - Supportive Housing - Development

Connecticut Dept of Mental Health and Addiction Services Program Quality Dashboard

Reporting Period: July 2015 - June 2016 (Data as of Sep 12, 2016)

# Program Activity Recovery

| Measure        | Actual | 1 Yr Ago | Variance % |
|----------------|--------|----------|------------|
| Unique Clients | 15     | 15       | 0%         |
| Admits         | -      | -        |            |
| Discharges     | 2      | -        |            |
| Service Hours  | 366    | 909      | -60%       |

| 1 | Clients Receiving Services        |                    | 13     | 100%     | 90%    | 90%       | 10%            |   |
|---|-----------------------------------|--------------------|--------|----------|--------|-----------|----------------|---|
|   |                                   | Actual % vs Goal % | Actual | Actual % | Goal % | State Avg | Actual vs Goal |   |
|   | Service Utilization               |                    |        |          |        |           |                |   |
| 1 | Stable Living Situation           |                    | 15     | 100%     | 85%    | 90%       | 15%            | • |
|   | National Recovery Measures (NOMS) | Actual % vs Goal % | Actual | Actual % | Goal % | State Avg | Actual vs Goal |   |

## **Data Submission Quality**







<sup>\*</sup> State Avg based on 54 Active Supportive Housing – Development Programs

#### **PATH - CM - Outreach and Eng**

Catholic Charities of Fairfield County Inc.

Mental Health - Case Management - Outreach & Engagement

Connecticut Dept of Mental Health and Addiction Services Program Quality Dashboard

Reporting Period: July 2015 - June 2016 (Data as of Sep 12, 2016)

# **Program Activity**

| Measure        | Actual | 1 Yr Ago | Variance % |
|----------------|--------|----------|------------|
| Unique Clients | 138    |          |            |
| Admits         | 142    | -        |            |
| Discharges     | 84     | -        |            |
| Service Hours  | 764    | -        |            |

# Service Engagement

|              | Homeless Outreach                  | Actual % vs Goa | ıl % | Actual | Actual % | Goal % | State Avg | Actual vs Goal |   |
|--------------|------------------------------------|-----------------|------|--------|----------|--------|-----------|----------------|---|
| $\checkmark$ | at least 1 Service within 180 days |                 |      | 129    | 93%      | 50%    | 84%       | 43%            | _ |

|            | Jul    | Aug       | Sep      | Oct       | Nov   | Dec | Jan | Feb | Mar | Apr | May | Jun | % Months Submitted |
|------------|--------|-----------|----------|-----------|-------|-----|-----|-----|-----|-----|-----|-----|--------------------|
| Admissions |        |           |          |           |       |     |     |     |     |     |     |     | 92%                |
| Discharges |        |           |          |           |       |     |     |     |     |     |     |     | 83%                |
| Services   |        |           |          |           |       |     |     |     |     |     |     |     | 75%                |
|            | 1 or m | ore Recoi | rds Subr | nitted to | DMHAS |     |     |     |     |     |     |     |                    |



<sup>\*</sup> State Avg based on 38 Active Outreach & Engagement Programs

#### **PILOTS Scattered Site 502-553**

Catholic Charities of Fairfield County Inc.

Mental Health - Case Management - Supportive Housing - Scattered Site

Connecticut Dept of Mental Health and Addiction Services Program Quality Dashboard

Reporting Period: July 2015 - June 2016 (Data as of Sep 12, 2016)

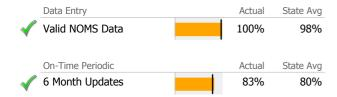
## **Program Activity**

| Measure        | Actual | 1 Yr Ago | Variance % |          |
|----------------|--------|----------|------------|----------|
| Unique Clients | 9      | 8        | 13%        | •        |
| Admits         | 2      | 1        | 100%       | •        |
| Discharges     | 2      | 1        | 100%       | <b>_</b> |
| Service Hours  | 597    | 620      | -4%        |          |

#### Recovery



## **Data Submission Quality**







<sup>\*</sup> State Avg based on 71 Active Supportive Housing – Scattered Site Programs