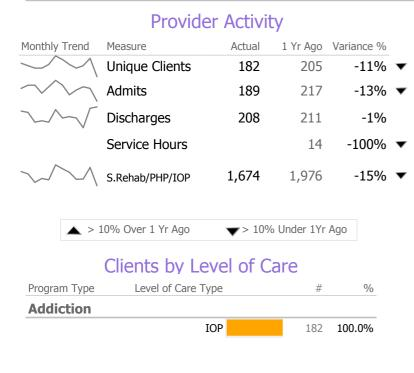
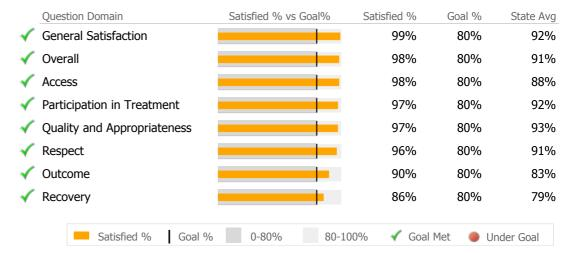
Bristol Hospital

Bristol, CT

Reporting Period: July 2015 - June 2016 (Data as of Sep 12, 2016)



Consumer Satisfaction Survey (Based on 111 FY15 Surveys)



Client Demographics

Age		#	%	State Avg	Gender		#	%	State	Avg
18-25 📕		24	13%	15%	Male		111	61%	e	50%
26-34	•	44	24%	24%	Female		71	39%	2	10%
35-44		39	21%	19%	Transgender					0%
45-54	•	51	28%	22%						
55-64 📕		20	11%	15%						
65+		4	2%	4%	Race		#	%	State	Avg
					White/Caucasian		162	89%	A (55%
Ethnicity		#	%	State Avg	Other 📘		11	6%	1	13%
Non-Hispanic		161	88%	▲ 75%	Am. Indian/Native Alaskan		4	2%		1%
Hisp-Puerto Rican		13	7%	12%	Black/African American		4	2%	▼ 1	16%
Unknown		5	3%	6%	Multiple Races		1	1%		1%
Hispanic-Other		3	2%	7%	Asian					1%
·		5	2 /0		Hawaiian/Other Pacific Islander					0%
Hispanic-Cuban				0%	Unknown					3%
Hispanic-Mexican				1%						
		Unique C	lients	State Avg	▲ > 10% Over State Avg	▼ :	> 10% U	nder Si	tate Avo	
		0		- Concorring			2070 0			

Reporting Period: July 2015 - June 2016 (Data as of Sep 12, 2016)

Program Activity

Measure	Actual	1 Yr Ago	Variance %	
Unique Clients	182	205	-11%	▼
Admits	189	217	-13%	▼
Discharges	208	211	-1%	
Service Hours	-	14	-100%	▼
Social Rehab/PHP/IOP Days	1,674	1,976	-15%	▼

Data Submission Quality

Data Entry	Actual	State Avg
√ Valid NOMS Data	99%	97%
√ Valid TEDS Data	100%	99%
•		
On-Time Periodic	Actual	State Avg
6 Month Updates	0%	6%
Cooccurring	Actual	State Avg
MH Screen Complete	100%	95%
🞻 SA Screen Complete	100%	95%
v		
Diagnosis	Actual	State Avg

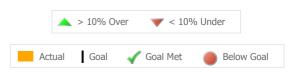
Diagnosis	Actual	State Avy
🞻 Valid Axis I Diagnosis	100%	91%
Valid Axis V GAF Score	99%	89%

Discharge Outcomes

		Actual % vs Goal %	Actual	Actual %	Goal %	State Avg	Actual vs Goal	
∢	Treatment Completed Successfully		153	74%	50%	59%	24%	
		Actual % vs Goal %	Actual	Actual %	Goal %	State Avg	Actual vs Goal	
	Follow-up within 30 Days of Discharge		22	14%	90%	51%	-76%	-
	Recovery							
	National Recovery Measures (NOMS)	Actual % vs Goal %	Actual	Actual %	Goal %	State Avg	Actual vs Goal	
 Image: A start of the start of	Not Arrested		202	96%	75%	94%	21%	
1	Abstinence/Reduced Drug Use		130	62%	55%	61%	7%	
1	Improved/Maintained Axis V GAF Score		170	81%	75%	84%	6%	
	Stable Living Situation		188	90%	95%	91%	-5%	
	Self Help		74	35%	60%	44%	-25%	-
	Employed		38	18%	50%	32%	-32%	-
	Service Utilization							
		Actual % vs Goal %	Actual	Actual %	Goal %	State Avg	Actual vs Goal	
	Clients Receiving Services		10	83%	90%	59%	-7%	

Data Submitted to DMHAS by Month

	Jul	Aug	Sep	Oct	Nov	Dec	Jan	Feb	Mar	Apr	May	Jun	% Months Submitted
Admissions													100%
Discharges													100%
Services													100%
	1 or m	ore Reco	rds Subr	nitted to	DMHAS								



* State Avg based on 51 Active Standard IOP Programs