Advanced Behavioral Health

Middletown, CT

Connecticut Dept of Mental Health and Addiction Services Provider Quality Dashboard

Reporting Period: July 2015 - June 2016 (Data as of Sep 12, 2016)

Provider Activity





Clients by Level of Care

Program Type	Level of Care Type	#	%
Addiction			
	Case Management	2,102	86.1%
	Other	340	13.9%

Consumer Satisfaction Survey (Ba

(Based on 142 FY15 Surveys)



Client Demographics

Age		#	%	State Avg	Gender		#	%	State Avg
18-25		298	12%	15%	Male		1,482	61%	60%
26-34		761	31%	24%	Female	1	942	39%	40%
35-44		580	24%	19%	Transgender				0%
45-54	<u> </u>	604	25%	22%					
55-64	II.	179	7%	15%					
65+		3	0%	4%	Race		#	%	State Avg
					White/Caucasian		1,903	78%	▲ 65%
Ethnicity		#	%	State Avg	Black/African American		344	14%	16%
Non-Hispanic		2,008	83%	75%	Multiple Races		78	3%	1%
Hispanic-Other		300	12%	7%	Unknown		65	3%	3%
Unknown		67	3%	6%	Other		22	1%	▼ 13%
Hisp-Puerto Rican	l	47	2%	12%	Am. Indian/Native Alaskan		6	0%	1%
•	I				Hawaiian/Other Pacific Islander		4	0%	0%
Hispanic-Cuban		2	0%	0%	Asian		3	0%	1%
Hispanic-Mexican		1	0%	1%					
		Unique C	lients	State Avg	▲ > 10% Over State Avg	▼ :	> 10% U	nder St	tate Avg

ERSC-SA CM780724

Advanced Behavioral Health

Addiction - Case Management - Standard Case Management

Connecticut Dept of Mental Health and Addiction Services Program Quality Dashboard

Reporting Period: July 2015 - June 2016 (Data as of Sep 12, 2016)

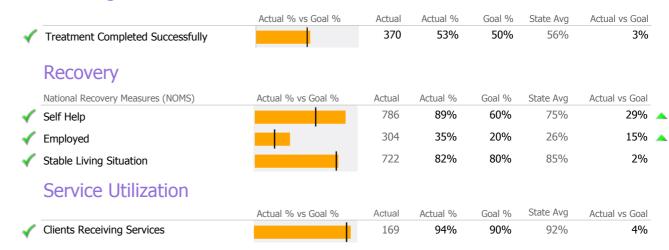
Program Activity

Measure	Actual	1 Yr Ago	Variance %	
Unique Clients	836	842	-1%	
Admits	601	654	-8%	
Discharges	699	620	13%	•
Service Hours	13,942	13,178	6%	

Data Submission Quality

	Data Entry	Actual	State Avg
1	Valid NOMS Data	100%	99%
	On-Time Periodic	Actual	State Avg
	6 Month Updates	50%	69%

Discharge Outcomes



Data Submitted to DMHAS by Month

	Jul	Aug	Sep	Oct	Nov	Dec	Jan	Feb	Mar	Apr	May	Jun	% Months Submitted
Admissions													100%
Discharges													100%
Services													100%
	1 or mo	ore Reco	rds Subn	nitted to	DMHAS								



^{*} State Avg based on 17 Active Standard Case Management Programs

GAInten.Case Mgmt780725

Advanced Behavioral Health

Addiction - Case Management - Intensive Case Management


Connecticut Dept of Mental Health and Addiction Services Program Quality Dashboard

Reporting Period: July 2015 - June 2016 (Data as of Sep 12, 2016)

Program Activity

Measure	Actual	1 Yr Ago	Variance %
Unique Clients	1,324	1,395	-5%
Admits	1,048	1,138	-8%
Discharges	1,178	1,158	2%
Service Hours	28,365	30,869	-8%

Data Submission Quality

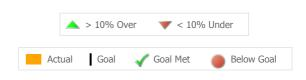


Recovery



Data Submitted to DMHAS by Month

	Jul	Aug	Sep	Oct	Nov	Dec	Jan	Feb	Mar	Apr	May	Jun	% Months Submitted
Admissions													100%
Discharges													100%
Services													100%
	1 or n	nore Reco	rds Subi	mitted to	DMHAS								



^{*} State Avg based on 1 Active Intensive Case Management Programs

Womens Recovery Spec 780733

Advanced Behavioral Health

Addiction - Other - Conversion

Connecticut Dept of Mental Health and Addiction Services Program Quality Dashboard

Reporting Period: July 2015 - June 2016 (Data as of Sep 12, 2016)

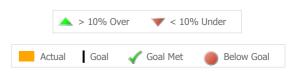
Program Activity

Measure	Actual	1 Yr Ago	Variance %	
Unique Clients	340	411	-17%	•
Admits	213	244	-13%	•
Discharges	211	284	-26%	•

Data Submitted to DMHAS by Month

	Jul	Aug	Sep	Oct	Nov	Dec	Jan	Feb	Mar	Apr	May	Jun	% Months Submitted
Admissions													100%
Discharges													100%
	1 or mo	re Pecor	de Suhr	mitted to	DMHAS								





^{*} State Avg based on 2 Active Conversion Programs