ACCESS Agency

Willimantic, CT

Connecticut Dept of Mental Health and Addiction Services Provider Quality Dashboard

Reporting Period: July 2015 - June 2016 (Data as of Sep 12, 2016)

Provider Activity

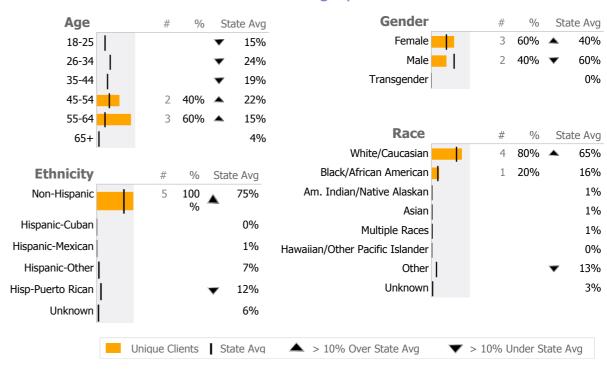
Monthly Trend	Measure	Actual	1 Yr Ago	Variance %
	Unique Clients	5	5	0%
	Admits	1	1	0%
	Discharges	1	1	0%
	Service Hours	207	189	10%



Mental Health

Case Management 5 100.0%

Client Demographics



Survey Data Not Available

Next Steps SupportiveHsg414551

ACCESS Agency

Mental Health - Case Management - Supportive Housing - Scattered Site

Connecticut Dept of Mental Health and Addiction Services Program Quality Dashboard

Reporting Period: July 2015 - June 2016 (Data as of Sep 12, 2016)

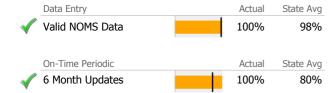
Program Activity

Measure	Actual	1 Yr Ago	Variance %	
Unique Clients	5	5	0%	
Admits	1	1	0%	
Discharges	1	1	0%	
Service Hours	207	189	10%	

Recovery

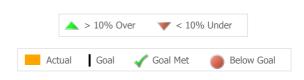
1	Clients Receiving Services		4	100%	90%	95%	10%
		Actual % vs Goal %	Actual	Actual %	Goal %	State Avg	Actual vs Goal
	Service Utilization						
1	Stable Living Situation		5	100%	85%	79%	15%
	National Recovery Measures (NOMS)	Actual % vs Goal %	Actual	Actual %	Goal %	State Avg	Actual vs Goal

Data Submission Quality



Data Submitted to DMHAS by Month





^{*} State Avg based on 71 Active Supportive Housing – Scattered Site Programs