Asnuntuck

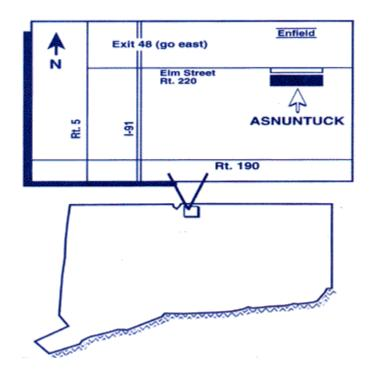
170 Elm Street, Enfield, CT 06082 (860) 253-3000 http://www.asnuntuck.edu/

From the South

Take 91 Northbound to Exit 48. Turn Right at the end of the ramp onto Route 220 (Elm Street). Travel East through five traffic lights. The college will be on the right. Parking is available directly in front of the building as well as in the back.

From the North

Take 91 Southbound to Exit 48. Turn Left at the end of the ramp onto Route 220 (Elm Street). Continue with directions as above from the South. Asnuntuck will be on your right.



College Closing Procedures

In case of inclement weather, especially snow, ACC may cancel or postpone classes. This information will be broadcast on several radio stations in Connecticut and Massachusetts.

For up to the date information on class cancellations or delays due to inclement weather or an emergency situation, please call 1.800.501.3967

Capital

950 Main Street, Hartford, CT 06103 (860) 906-5000 or 1-800-894-6126 http://www.ccc.commnet.edu

Directions to parking garage for 950 Main Street, Hartford:

Ample free parking for Capital Community College In-Service students is available at the Morgan Street Garage. *Capital is only able to validate parking at the Morgan Street Garage - Bring your ticket stub to class for validation!* Anyone parking in other area garages will be responsible for any charges incurred. DAS / In-Service students are considered students at the college, not visitors. Motorcycle parking is prohibited in the garage.

From Interstate 84 Eastbound (from West Hartford, Farmington, etc.)

Take Exit 50 (Main Street). At third traffic light, turn right onto Market Street. At first light, turn left, then left again into Garage entrance.

From Interstate 84 Westbound (from East Hartford, Manchester, Route 2, etc.)

Take Exit 50 (Main Street). At bottom of ramp, turn left onto Market Street to go under the highway. At second traffic light, turn left, then left again into Garage entrance.

From Interstate 91 Northbound and Southbound

Take Exit 32-B (Trumbull Street). Ramp ends at a traffic light. Turn left onto Market Street. At third traffic light turn left, then left again into Garage entrance.

Directions to enter Capital Community College from the Morgan Street Parking Garage:

The entrance is located on the corner of Market and Talcott Streets, diagonally across from the Morgan Street Parking garage MAIN lobby. You will see a sign that says 960 Main. Enter through the revolving doors below that sign.

- Once in the building, take the escalators located on your LEFT up TWO full flights to the Main St. Level.
- Turn left and walk down the corridor to the circular retail area.
- Follow signs to Capital Community College lobby (glass doors on your left).
- A plasma screen mounted near the elevators lists room assignments each day. If you
 cannot find your room assignment, visit the Continuing Education Office on the 3rd floor
 for assistance.

Capital (continued)





The Morgan Street Garage

College Closing Procedures

Information about delayed openings and class cancellations will be announced on:

WVIT-TV	Channel 30	WKSS	95.7 FM
WFSB-TV	Channel 3	WRCH	100.5 FM
WTIC	1080 AM and 96.5 FM	WZMX	93.7 FM

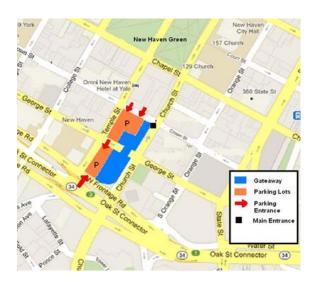
Messages called into some radio and TV stations are automated and do not allow for specific details. Therefore, messages may be vague. The information below should be helpful in explaining the situations that may occur:

- 1) If radio and television messages state "college is closed," all classes are canceled for that day and will be rescheduled.
- 2) If radio and television messages state "2 hour delayed opening," the college will open at 11:00am. Classes scheduled to begin at 9:00am and end at noon will not be held, but those scheduled to begin at 1:00pm and end at 4:00pm will run on schedule. Also, classes scheduled to start at 9:00am and end at 4:00pm will begin at 11:00am. Such classes will have both an abbreviated lunch period and afternoon break to make up for the lost class time. If necessary, instructors will extend their classes to ensure that the appropriate instruction time has been completed. If CCC is open, In-Service registrants are expected to attend class.

If any In-Service classes are postponed due to inclement weather, the college staff will contact Training Approval Officers within two business days regarding the rescheduled date for each class.

Gateway

20 Church Street, New Haven, CT 06510 (203) 285-2049 http://www.gatewayct.edu/



Parking

1300 parking spaces are available through Gateway's own garage and the Temple Street Garage. Enter the Temple Street Garage off of Frontage, George or Crown Streets, or enter the Gateway garage off of Crown Street.

Visitor Parking

Visitors should enter the Temple Street Garage off Crown Street and take a parking ticket. Tickets can be validated at the security stations at all main entrances.

Student/Faculty/Staff Parking

Students, Faculty and Staff may use their College ID Card to enter the Gateway Garage or the Temple Street Garage. For further information on Parking and ID Cards, contact Security.

College Closing Procedures

Classes at Gateway are canceled or postponed only as a result of extreme weather conditions or other emergencies. The following radio stations will broadcast information regarding school closing or delayed opening:

WELI 960 AM	WICC 600 AM
WKCI 101 FM	WEBE 108 FM
WNHC 1340 AM	WTIC 1080 AM
WKSS 97.5 AM	WCCC 106.9 FM
WPLR 99.1FM	WCCC 1290 AM
WEZN 99.9 FM	WHCN 105.9 FM

Gateway (continued)

From the North (Hartford)

Take I-91 S toward New Haven / New York City.

Entering New Haven, keep right to remain on 91 South and take exit 1 to merge onto CT-34 toward Downtown New Haven.

Take exit 1, your first right off-ramp, to merge onto N Frontage Rd.

Turn Right at the first light onto Church Street.

Turn Left on Crown Street.

Parking is Located on Crown Street, in either the GCC Garage or the Temple Garage (see Parking directions above)

From the South (New York)

Take I-95 North

Merge onto CT-34 W. via Exit 47 toward Downtown New Haven.

Take exit 1, your first right off-ramp, to merge onto N Frontage Rd.

Turn Right at the first light onto Church Street.

Turn Left on Crown Street.

Parking is Located on Crown Street, in either the GCC Garage or the Temple Garage (see Parking directions above)

From the East (New London)

Take I-95 S.

Merge onto CT-34 W. via Exit 47 toward Downtown New Haven.

Take exit 1, your first right off-ramp, to merge onto N Frontage Rd.

Turn Right at the first light onto Church Street.

Turn Left on Crown Street.

Parking is Located on Crown Street, in either the GCC Garage or the Temple Garage (see Parking directions above)

Manchester

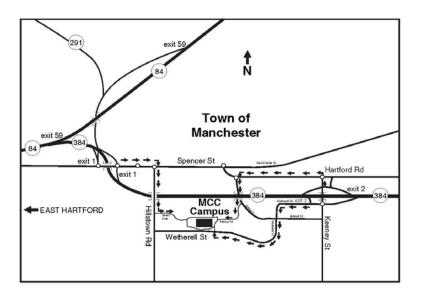
Great Path, P.O. Box 1046 Manchester, CT 06045 (860) 512-3000 http://www.manchestercc.edu/



HIGHWAY DIRECTIONS TO MCC

Great Path, Manchester, CT 06040 Telephone: 860.512-3000

Website: www.mcc.commnet.edu



From Hartford: From I-84 eastbound, take exit 59 to I-384. Immediately take exit 1. Turn left onto Spencer St. (eastbound). Turn right onto Hillstown Road. Take first left onto Great Path and proceed to stop sign. Take a right onto Founders Drive South to Lot C or a left onto Founders Drive North to Lot B.

From Boston: Take I-84 westbound. Take exit 59 onto I-384. Immediately take exit 1. Turn left onto Spencer St. (eastbound). Turn right onto Hillstown Road. Take first left onto Great Path and proceed to stop sign. Take a right onto Founders Drive South to Lot C or a left onto Founders Drive North to Lot B.

From Bolton: Take I-384 westbound. Take exit 1.

Turn right at the light onto Spencer St. (eastbound). Turn right onto Hillstown Road. Take first left onto Great Path and proceed to stop sign. Take a right onto Founders Drive South to Lot C or a left onto Founders Drive North to Lot B.

From Springfield: Take I-91 south. Take exit 35A to I-291 east, to I-384. Immediately take exit 1. Turn left onto Spencer St. (eastbound). Turn right onto Hillstown Road. Take first left onto Great Path and proceed to stop sign. Take a right onto Founders Drive South to Lot C or a left onto Founders Drive North to Lot B.

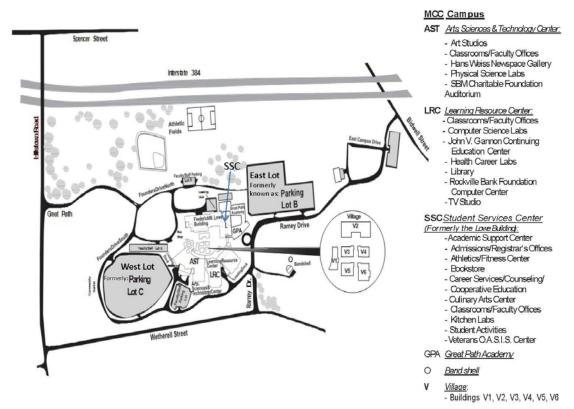
Alternative Route Suggestions:

- From I-384 eastbound, take exit 2. Turn right onto Wetherell Street. Continue on Wetherell Street to MCC campus entrance on the right.
- From I-384 westbound, take exit 2. Turn right onto Keeney Street. At light, turn left onto Hartford Road. Take first left onto Bidwell Street. Entrance to MCC campus will be on the right.

Manchester (continued)



Campus Map



College Closing Procedures

Announcements regarding cancellations due to weather conditions are broadcast on the following radio stations:

WTIC WDRC WHCN
WPOP WRCH WCCC

Television: Channel 3 and 30

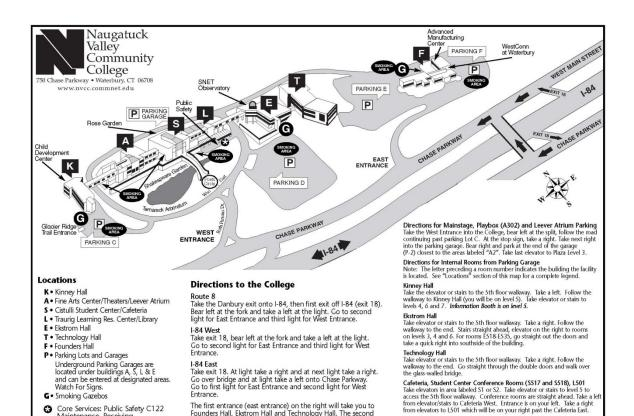
In addition, you may call the college's automated Info Line at (860) 512-3016, or the main line at (860) 512-3000, or visit us on our website at www.mcc.commnet.edu.

Details regarding cancellations and delayed openings:

- When the college is closed, all classes are cancelled for that day and will be rescheduled.
- When the college has a delayed opening of 10:00 a.m. or later, full-day In-Service Training Program classes will
 be cancelled and rescheduled. Classes scheduled from 9 a.m.-12 p.m. will not be held and will be rescheduled.
 Classes scheduled from 1-4 p.m. will run on schedule.
- When classes are held, students are expected to attend and no refunds or credits will be given for non-attendance.

Naugatuck Valley

750 Chase Parkway, Waterbury, CT 06708 (203) 575-8040 http://www.nv.edu/



The first entrance (east entrance) on the right will take you to Founders Hall, Ekstrom Hall and Technology Hall. The second entrance on the right (west entrance) will take you to garage parking, and Kinney Hall, Fine Arts Center, Student Center, Library, as well as Ekstrom Hall.

Fine Arts Center Rooms, Student Center and Library
Take elevators in areas labeled "A" for Fine Arts Center Rooms, "S" for
Student Center Rooms and "L" for Library to the appropriate floor number.
Main entrance to the Library is on Level 4.

G • Smoking Gazebos

★ Core Services: Public Safety C122 Maintenance, Receiving

Northwestern Connecticut

Park Place East, Winsted, CT 06098 (860) 738-6300 http://www.nwcc.edu/

Call the NCCC Weather line for cancellations or delays at 860-738-6464

From Points South (Torrington, Waterbury, and Bridgeport):

- 1. Take Route 8 North to Winsted.
- 2. At the end of Route 8 divided highway section, turn right at traffic light onto Rt. 44W into Winsted.
- 3. The college is located on the right approximately 1/4 of a mile from the exit.

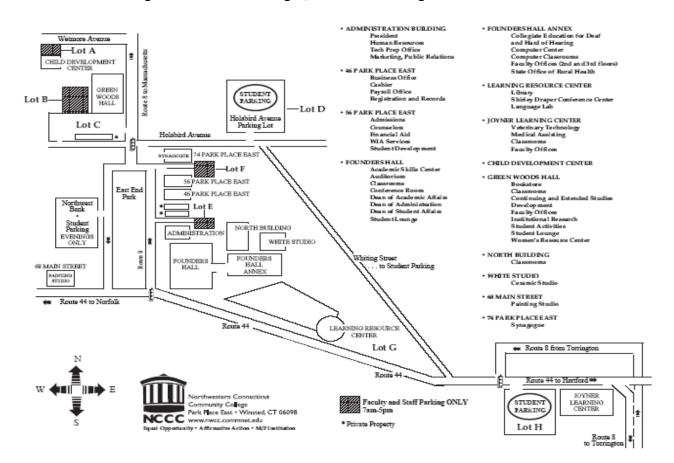
From Points East (Hartford):

- 1. Take Route 44 West to Winsted.
- 2. The college is located on the right, across from the green, approx. 1/4 of a mile past the Junction of

Route 8 (Divided Highway Section) and Route 44.

From Points East (Canaan):

- 1. Take Route 44 East to Winsted.
- 2. The college is located on the right, across from the green.



Northwestern Connecticut (continued)

College Closing Procedures

If snowy or icy driving conditions cause the postponement or cancellation of classes, announcements will be made on the following radio stations:

WATR	WRCH
WDRC (AM and FM)	WSNG
WKZE	WWCO
WMMW (AM)	WZBG
WTIC (AM and FM)	WZMX

Television: Channels 3 and 30.

Students may also call NCCC directly at (860) 738-6464 to hear a recorded message concerning any inclement weather closings. The recorded message will be available two hours prior to the start of the day, twilight, evening, and weekend classes. Radio and television stations will broadcast the announcement at about the same time period. Each group of classes will have its own cancellation announcement.

Three Rivers

574 New London Turnpike, Norwich, CT 06360 (860) 215-9000 http://www.threerivers.edu/

From New London:

Follow Route 32 to I-395. Take Exit 80. At the end of the exit ramp turn right.** (travel time approximately 15 minutes)

From Groton/Mystic:

Follow I-95 south to Route 32 - Norwich. Take I-395 north to Exit 80. At the end of the exit ramp turn right. ** (travel time approximately 25 minutes)

From Colchester and points West:

Follow Route 2 east until it merges with Route 32 south. Take Exit 28S onto I-395 south to Exit 80. Take a left at the end of the Exit ramp (Route 82 West Main Street).** (travel time approximately 23 minutes)

From Jewett City and points North:

Take I-395 south to Exit 80. Take a left at the end of the exit ramp (Route 82 West Main Street).** (travel time approximately 20 minutes)

From Ledyard/Navy Sub Base area:

Follow 2A (Mohegan Pequot Bridge) to I-395 north. Take Exit 80 At the end of the exit ramp turn right. **

(travel time approximately 25 minutes)

From New Haven and points south:

Take I-95 north to I-395 north (exit 76). Take I-395 north to Exit 80. At the end of the exit ramp turn right. **

** From all points above:

Go five lights down to New London Turnpike. Turn right. The Three Rivers campus is about .2 miles on left.

College Closing Procedures:

Class cancellations due to inclement weather will be announced on the following radio and television stations:

WERI	Westerly 1230AM	WILI	1400AM
WNLC	1510AM	WICH	1310AM
WINY	1350AM	WSUB	980AM
WQGN	105.5FM	WBMW	106.5FM
WVIT	Channel 30		

Tunxis

Bristol Campus:
430 North Main Street
Bristol, CT 06010(860) 314-4700
http://tunxis.edu

All In-Service courses are held at the Bristol campus.

Snow line: (860)773-1300

Bristol Campus in Bristol, Connecticut

430 North Main Street Bristol, CT 06010

From Hartford:

Take 84 West to Exit 38, Bristol / Rt. 6. Follow Rt. 6 approximately 11 miles to the intersection of Rt. 6 and North Main St. Take a left onto North Main and then a left into North Side Plaza. The Bristol Campus is located next to Super Natural.

From Middletown, Rocky Hill, Newington and Points East:

Take Rt. 9 North, and follow signs to RT 72. Continue on Rt. 72 and take Exit 1, Rt. 177. Turn right at light onto Rt. 177. Go 2 miles (passing by Tunxis Community College) to the intersection Of Rt. 177 and Rt. 6. Take a left onto Rt. 6 and follow approximately 4.5 miles. At the intersection of Rt. 6 and North Main Street, take a left onto North Main and then a left into North Side Plaza. The Bristol Campus is located next to Super Natural.

From Waterbury:

Take I-84 E to Exit 31 (West Street) toward CT-229/Bristol. Turn left on West Street. Continue straight on CT-229/Middle Street. Turn left on Memorial Boulevard/Route 72. Bear right on Route 72/Riverside Avenue. Continue on Riverside Avenue and turn right onto North Main Street.

If you need further assistance, call 860.314-4700

College Closing Procedures

In the event of inclement weather, please listen to any of the following radio stations for cancellations:

WRCH, WTIC, WPOP, WDRC, WHCN, WWYZ, or call the college. Snow line: (860)773-1300.