
A CT DEEP Tier 2 Volunteer Water Quality Monitoring Network

MACROINVERTEBRATE FIELD IDENTIFICATION CARDS



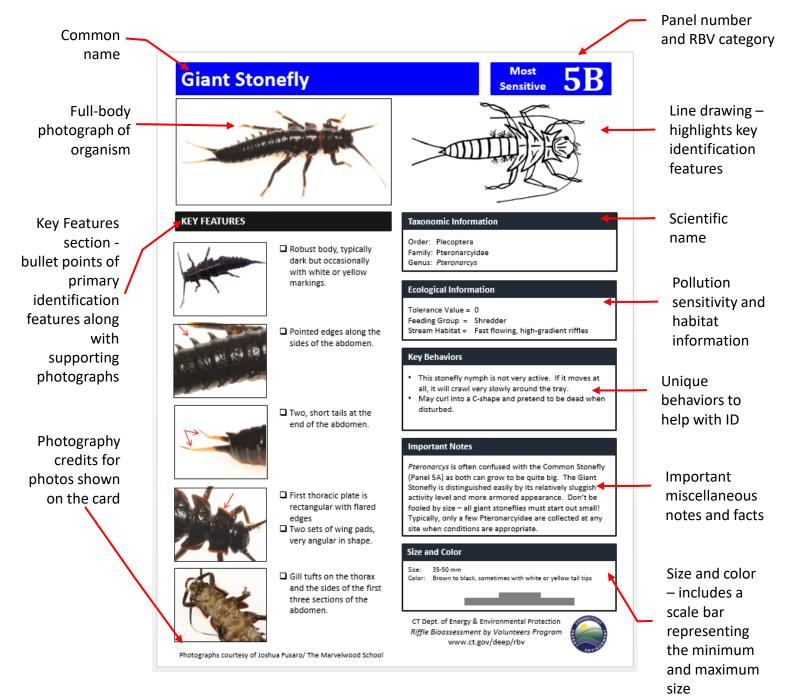


CT Dept. of Energy & Environmental Protection *Riffle Bioassessment by Volunteers Program* https://portal.ct.gov/DEEP-RBVProgram



Published August 15, 2016; Revised 09/09/2021

RBV Field Identification Card Overview



Acknowledgements


The 2016 RBV Field Identification Cards are the second version of these cards; the original RBV Field Identification Cards were developed and authored by **Mike Beauchene**, former CT DEEP State RBV Program Coordinator. All line drawings are courtesy of Mike Beauchene/CT DEEP. Photography credits are noted on the bottom of each card. Special thanks to former **Marvelwood School (Kent, CT)** students **Jake Renkert and Joshua Fusaro**, along with their advisor, **Laurie Doss**, for the amazing macrophotography images included throughout the cards. Jake Renkert is also credited with the redesign of the card template into the standardized format shown above. Jake, Josh and Laurie's involvement in this project would not have been possible without the support of the **Kent Conservation Commission** and the **Uconn Natural Resources Conservation Academ**y. Additional photography credit is owed to **Kelsey Quarticco**, 2014 CT DEEP intern. The 2016 RBV Field Identification Card revision project was managed by **Meghan Lally**, CT DEEP State RBV Program Coordinator. For more information about the RBV Program please visit <u>https://portal.ct.gov/DEEP-RBVProgram</u>

Body-Builder Mayfly

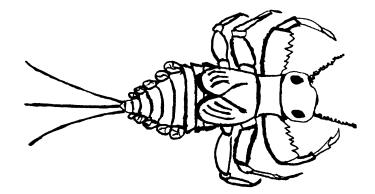
Most Sensitive



KEY FEATURES



- The first section of the front legs look like muscular biceps being flexed.
- Front legs have a serrated edge.



Taxonomic Information

Order: Ephemeroptera Family: Ephemerellidae Genus: Drunella

Ecological Information

| Tolerance Value = | 0 |
|-------------------|---------------------------------------|
| Feeding Group = | Scraper |
| Stream Habitat = | On rocks or coarse organic substrates |

Key Behaviors

- This mayfly nymph will crawl among leaves, stones, and other debris in the tray.
- Occasionally *Drunella* may swim by slowly undulating back and forth.

Important Notes

This organism can be confused with other members of the Ephemerellidae family. The distinguishing characteristic of *Drunella* is the enlarged front legs, each with a serrated margin along the front edge. These mayfly can be very abundant under appropriate conditions, however they typically emerge in the spring and are therefore uncommon in RBV samples.

Size and Color

- Size: 6-15 mm
- Color: Tan to dark brown, legs may have orange or yellow bands



CT Dept. of Energy & Environmental Protection Riffle Bioassessment by Volunteers Program https://portal.ct.gov/DEEP-RBVProgram





- □ Flat body with obvious legs.
- □ Single set of wing pads.
- □ Three hair-like tails at the end of the abdomen.
- □ Small, round gills on the side of the abdomen

Photographs courtesy of (top to bottom): Kelsey Quartuccio/CT DEEP; Kelsey Quartuccio/CT DEEP; Jake Renkert/The Marvelwood School







Brush-Legged Mayfly

Most Sensitive



KEY FEATURES







- Streamlined body, taller than wide.
- Often with a "humped back" or "S-shaped" appearance when swimming.
- Front legs have a double row of long hairs on the inside edge.
- □ Single set of wing pads.
- Small, round gills on the side of the abdomen.
- Three feather-like tails at the end of the abdomen.

Taxonomic Information

Order: Ephemeroptera Family: Isonychidae (Oligoneuriidae) Genus: Isonychia

Ecological Information

Tolerance Value = 2 Feeding Group = Collector-Filterer Stream Habitat = Moderate to fast flows, rock surfaces

Key Behaviors

- This mayfly nymph is an extremely strong swimmer. It swims by undulating back and forth very rapidly.
- This mayfly will often stand on rocks, leaves and sticks.

Identification Notes

There is only one genera (*Isonychia*) of Isonychidae in Connecticut. *Isonychia*, often called "Minnow Mayflies" by experienced volunteers, are very strong swimmers. The three tails are made up of a series of fine hairs that act like an oar on a boat, propelling the mayfly through the water. No other mayfly has a double row of fine hairs on the front legs.

Size and Color

Size: 8-17 mm

Color: Light brown to dark brown body, sometimes with yellow or white markings



CT Dept. of Energy & Environmental Protection Riffle Bioassessment by Volunteers Program https://portal.ct.gov/DEEP-RBVProgram



Photographs courtesy of (top to bottom): Kelsey Quartuccio/CT DEEP; Jake Renkert/The Marvelwood School; NY DEC Biomonitoring Unit; Jake Renkert/The Marvelwood School







Two-Tailed Flathead Mayfly

Most Sensitive



KEY FEATURES



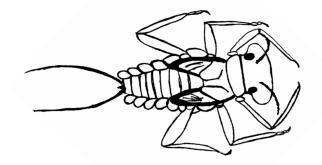
Extremely flat, almost translucent body, long thin legs.



- Small round gills on the sides of the abdomen.
- Two Long thin tails at the end of the abdomen (easily broken)



- □ Single set of wing pads.
- Uvide flat head, obvious eyes.



Taxonomic Information

Order: Ephemeroptera Family: Heptageniidae Genus: *Epeorus*

Ecological Information

Tolerance Value = 0 Feeding Group = Scraper Stream Habitat = Cobble and organic substrates

Key Behaviors

- This mayfly nymph crawls very fast on the surface of stones.
- Will move quickly in the tray and try to hide under any leaves or sticks present.
- *Epeorus* may try to swim by wiggling side to side.

Important Notes

The best way to find *Epeorus* is to carefully 'wash off' cobbles in the net before kicking. When present, these mayflies will scurry along the surface of the rock. Because of the body color and shape, they can be very difficult to spot. *Epeorus* can be extremely abundant when conditions are appropriate.

Size and Color

Size: 2-10 mm

Color: Tan to dark brown, sometimes with lighter gills and markings on the legs and head.



Photographs courtesy of (top to bottom): Kelsey Quartuccio / CT DEEP; DEEP files, author unknown; NY DEC Biomonitoring Unit; DEEP files, author unknown









Roach-Like Stonefly

Most Sensitive




KEY FEATURES



 Tear-drop shaped body with a uniformly shiny brown exoskeleton.
 Two short tails at the


end of the abdomen.



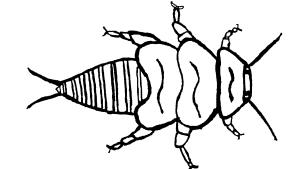
□ Two sets of wing pads.



No gills on the sides of the abdomen.



Commonly found on leaves



Taxonomic Information

Order: Plecoptera Family: Peltoperlidae Genus: All

Ecological Information

Tolerance Value = 0 Feeding Group = Shredder Stream Habitat = In and on coarse organic substrates

Key Behaviors

- This stonefly nymph is commonly found crawling in and amongst leaf packs in riffle areas. To locate, peel apart leaves in any packs present!
- Typically not observed swimming in the tray.

Important Notes

Peltoperlids are very intolerant of environmental stresses. Its characteristic inverted tear drop shape, short tails, and head which is broadly joined to the thorax, differentiate the Roach-Like Stonefly from other stoneflies.

Size and Color

Size: 6-11 mm Color: Light to dark brown, uniform











Common Stonefly






KEY FEATURES



Flat body with obvious, segmented legs. Some specimens (not all) have a tortoise-shell pattern on the head and thorax.

Two long tails at the end of the abdomen.



□ Two sets of wing pads

Rounded thoracic plate



Order: Plecoptera Family: Perlidae Genus: All

Ecological Information

Tolerance Value = 1 Feeding Group = Predator Stream Habitat = Burrowed in substrate

Key Behaviors

- Very active crawler, highly mobile. (Watch out they will crawl out of your ice cube trays!)
- May hide on like colored objects in the tray.
- May be observed doing "push-ups" in the tray. (This helps circulate water over their gills.)

Important Notes

When present in a sample, this organism will crawl out of the debris. Don't be confused by size or color - often different sizes will be collected at the same site and coloration can vary quite a bit between organisms. Darker and/or larger versions of common stoneflies are often misidentified as the Giant Stonefly (see panel 5B).

Size and Color

Size: 8-30 mm

Color: Variable. Light yellowish, brown to very dark, some with a tortoise-shell pattern.





Gill tufts resembling armpit hairs at the base of each leg.







Giant Stonefly






KEY FEATURES



Robust body, typically dark but occasionally with white or yellow markings.



Pointed edges along the sides of the abdomen.



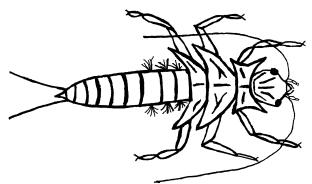
Two, short tails at the end of the abdomen.





- First thoracic plate is rectangular with flared edges
- Two sets of wing pads, very angular in shape.
- Gill tufts on the thorax and the sides of the first three sections of the abdomen.

Photographs courtesy of Joshua Fusaro/ The Marvelwood School



Taxonomic Information

Order: Plecoptera Family: Pteronarcyidae Genus: *Pteronarcys*

Ecological Information

Tolerance Value = 0 Feeding Group = Shredder Stream Habitat = Fast flowing, high-gradient riffles

Key Behaviors

- This stonefly nymph is not very active. If it moves at all, it will crawl very slowly around the tray.
- May curl into a C-shape and pretend to be dead when disturbed.

Important Notes

Pteronarcys is often confused with the Common Stonefly (Panel 5A) as both can grow to be quite big. The Giant Stonefly is distinguished easily by its relatively sluggish activity level and more armored appearance. Don't be fooled by size – all giant stoneflies must start out small! Typically, only a few Pteronarcyidae are collected at any site when conditions are appropriate.

Size and Color

Size:35-50 mmColor:Brown to black, sometimes with white or yellow tail tips









Miscellaneous Small Stoneflies

Most Sensitive

SMALL STONELY FAMILES













□ Small Winter Stoneflies¹ (Capniidae)

- Often dark
- Legs short
- Abdomen slightly wider at middle

Green Stoneflies¹

(Chloroperlidae)

- No distinctive color patterns
- Tails shorter than the abdomen is long

Rolled-winged

Stoneflies (Leuctridae)²

- Long, slender body
- Short legs
- Abdomen same width along length

Nemourid **Stoneflies**¹

(Nemouridae)

 Long legs (tips extend to the tip of the abdomen or beyond)

Periodid Stoneflies³ (Perlodidae)

 Very similar to the Common Stonefly but without gill tufts near the base of the legs

Winter Stoneflies

(Taeniopterygidae)⁴

- Wing pads form a distinct triangle
- Typically only present in late November RBV samples

Photographs courtesy of: ¹Donald S. Chandler – www.discoverlife.org; ²Author unknown; ³Unknown http://aquaticinsectsofcentralvirginia.blogspot.com; ⁴Jake Renkert – The Marvelwood School

General Identification

The following characteristics are universally true of the stonefly families at left:

- Two tails •
- Two tarsal claws ('toes') at the end of each leg
- Dorsally flattened
- Small in size

Taxonomic Information

Order: Plecoptera Family: See families at left Genus: All within families at left

Ecological Information

Tolerance Value = See below Feeding Group = See below

Stream Habitat = Fast moving water, under rocks/debris

| | Tolerance Value | Feeding Group |
|------------------|--------------------|------------------|
| Capniidae | 1 | Shredder |
| Chloroperlidae | 1 | Predator |
| Leuctridae | 0 | Shredder |
| Nemouridae | 2 | Shredder |
| Perlodidae | 2 | Predator |
| Taeniopterygidae | 2 | Shredder |

Important Notes

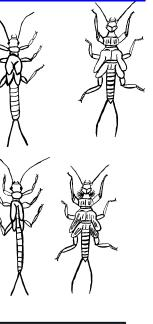
All stoneflies are intolerant of organic pollutants and therefore indicate high water quality.

Size and Color

Size: 4-10 mm average (*Taeniopterygidae* can reach up to 15 mm)) Color: Variable. Many light brown or cream colored













Saddlecase Maker Caddisfly

Most Sensitive 6A



KEY FEATURES




 Small oval stone case made of sand grains and/or tiny pebbles, resembles a saddle or a turtle shell. (Case is NOT tubeshaped.)
 Underside of case has two

round openings.



- □ Larva body is maggot-like and slightly C-shaped.
- Larva has a light (white to light brown) body with a dark head and legs.
- End of the abdomen has an attached 'butt plate' (red arrow)

Photographs courtesy of (top to bottom): NY DEC Biomonitoring Unit; Kelsey Quartuccio/CT DEEP; Jake Renkert/The Marvelwood School



Taxonomic Information

Order: Trichoptera Family: Glossosomatidae Genus: *Glossosoma*

Ecological Information

Tolerance Value = 0 Feeding Group = Scraper Stream Habitat = Exposed upper surfaces of rocks

Key Behaviors

- This caddisfly larva is often attached to the surface of rocks in fast current.
- *Glossosoma* may not move at all while in the tray. If it does, it will crawl very slowly along the bottom of the tray.

Important Notes

Glossosoma is often confused with other small stone case building caddisflies. Unlike other caddisfly cases, the *Glossosoma* case is not tube shaped but rather resembles a turtle shell with only a thin 'strap' of pebbles holding the case around the organism. Keep an eye out for both the case and the organism in your tray as the two are easily separated.

Size and Color

Size: 3-10 mm

Color: White to light brown, with dark head, legs and butt plate









Cornucopia-Case Caddisfly

Most 6B



KEY FEATURES



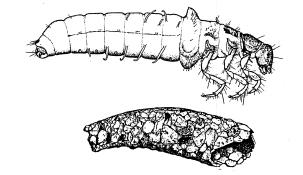
- Tiny light-bodied organism
- Hunched appearance when in case.
- Triangular head with dark legs.
- Very small, delicate case made of sand grains
- Case is cone-shaped like a Thanksgiving



Don't be Fooled by This Imposter!



 The Strong Case-Maker Caddisfly (Odontoceridae) also makes a case of small grains of sand. To tell the two apart, inspect the case closely.
 Odontoceridae cases are very difficult to break apart and are the same width at both ends. In comparison, the Apatania case is quite small (see above), more easily broken apart, and noticeably wider at the opening than at the other end.



Taxonomic Information

Order: Trichoptera Family: Apataniidae Genus: *Apatania*

Ecological Information

Tolerance Value = 3 Feeding Group = Scraper Stream Habitat = Fast flowing, shallow riffles

Key Behaviors

- This caddisfly larva is tiny and therefore easily overlooked, however if you watch your tray closely you may see a tiny sand horn walking around the bottom!
- Resembles a tiny hermit crab in that it drags its case along as it walks.

Important Notes

This organism is commonly confused with other stone case building caddisflies including *Glossosoma*. The easiest distinguishing characteristic is that that *Apatania* is VERY tiny, typically smaller than the width of your pinky nail. This caddisfly can be abundant under appropriate conditions. Look very carefully in your trays for these tiny caddisfly larvae!

Size and Color

Size: 2-6 mm Color: Light colored body with dark head



CT Dept. of Energy & Environmental Protection Riffle Bioassessment by Volunteers Program https://portal.ct.gov/DEEP-RBVProgram



Photographs courtesy of (top to bottom): NY DEC Biomonitoring Unit; Jake Renkert/The Marvelwood School; DEEP file photo, author unknown







Free-Living Caddisfly

Most Sensitive



KEY FEATURES



 Nicknamed "Michelin Man" caddisfly due to its smooth, lumpy abdomen
 Six short legs near the head




Hard tan or yellow and brown patterned head with a single thoracic plate.



Armored plate and two hooks at the end of the abdomen, somewhat loosely attached



Photographs courtesy of (top to bottom): Jake Renkert/The Marvelwood School;): Jake Renkert/The Marvelwood School; NY DEC Biomonitoring Unit; Jake Renkert/The Marvelwood School; Jake Renkert/The Marvelwood School



Taxonomic Information

Order: Trichoptera Family: Rhyacophilidae Genus: *Rhyacophila*

Ecological Information

Tolerance Value = 0 Feeding Group = Predator Stream Habitat = Fast flowing, high-gradient riffles

Key Behaviors

- Clings very well to the net.
- Moderately active organism; will crawl or wiggle in the tray.
- Will try to hide under objects.

Important Notes

Rhyacophila is called the 'free-living' caddisfly because larvae of this genus do not build a case until they are about to pupate. (At which point they will build a loosely constructed stone shelter.) This organism is often found among aquatic mosses. A key field characteristic is the bright green or lavender abdominal coloring.

Size and Color

Size: 10-30 mm Color: Variable. White, green, purple











Humpless Case Maker Caddisfly




KEY FEATURES



Case Construction:

- Case constructed of thin strips of plant material assembled with a square opening.
- Wider at head opening than at tail end.



Most

Sensitive

Taxonomic Information

Order: Trichoptera Family: Brachycentridae Genus: *Brachycentrus*

Ecological Information

Tolerance Value = 1 Feeding Group = Shredder Stream Habitat = Upper surfaces of rocks

Key Behaviors

• Typically *Brachycentrus* does not move in the tray. If it does move, it will carry its case with it as it slowly crawls along.



Macroinvertebrate Features:

- Light colored body with dark head and legs.
- Very long legs
- □ No abdominal
- humps.



Important Notes

This caddisfly can be very abundant under the appropriate conditions. Look carefully for *Brachycentrus* when the sample contains old leaves, sticks or bark. The cases may be attached to sticks, leaves or larger rocks.

Size and Color

Size: 10-17 mm Color: Light body with dark head and legs









Plant Case Maker Caddisfly

Most Sensitive



KEY FEATURES



Case Construction:

- Builds a case out of small, rectangular or square pieces of bark or wood (no sand grains).
- Case is typically slightly wider at the head end.

Macroinvertebrate Features:

- Light colored body with dark head and legs.
- Lateral humps present on the first section of the abdomen.



Photographs courtesy of (top to bottom): Jake Renkert/The Marvelwood School; NY DEC Biomonitoring Unit; Jake Renkert/The Marvelwood School



Taxonomic Information

Order: Trichoptera Family: Lepidostomatidae Genus: Lepidostoma

Ecological Information

Tolerance Value = 1 Feeding Group = Shredder Stream Habitat = Accumulated plant debris on bottom

Key Behaviors

• Typically does not move in the tray. If it does move, will carry its case with it as it slowly crawls.

Important Notes

This caddisfly can be very abundant under the appropriate conditions, particularly in forested areas. Look carefully for *Lepidostoma* when the sample contains old leaves, sticks or bark. The cases may be attached to sticks, leaves or larger rocks.

Size and Color

Size: 7-15 mm Color: Light body with dark head and legs - 10 C









Common Netspinner Caddisfly

Moderately Sensitive



KEY FEATURES



Series of three dark plates on the dorsal side of the thorax below the head.

Fluffy gills on the underside (ventral sections) of the abdomen.



- Two paintbrush-like tails with hooks at the end of the abdomen.
 May have a 'dirty' or
- hairy appearance



Photographs courtesy of (top to bottom): NY DEC Biomonitoring unit; The Marvelwood School & Kent Conservation Commission RBV Program; Jake Renkert / The Marvelwood School; Becky Martorelli / Quinnipiac River Watershed Association; Jake Renkert / The Marvelwood School

Taxonomic Information

Order: Trichoptera Family: Hydropsychidae Genus: All

Ecological Information

Tolerance Value = 4 Feeding Group = Collector-filterer Stream Habitat = Rock surfaces, woody debris, plants

Key Behaviors

- Extremely active, wiggles violently back and forth
- Gregarious, will form clumps of 2-4 in the tray
- May cling strongly to the net!

Important Notes

Hydropsychidae is probably one of the most common organisms encountered during benthic sampling. These can be extremely abundant under appropriate conditions. Because some are greenish in color they may be confused as *Rhyacophila* (Panel 7). Hydropsychidae have a dark plate above each pair of legs & fluffy gills on the underside of the abdomen, *Rhyacophila* does not.

Size and Color

Size: 13-18 mm

- Color: Light brown to black, sometimes
 - with green tint

- C









Fingernet Caddisfly

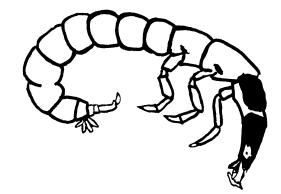
Moderately Sensitive 10



KEY FEATURES



- Elongate, slender wormlike body.
- No gills on or along the abdomen.
- Two hooks at the end of the abdomen.
- Bright orange head with a transparent, t-shaped upper lip.



Taxonomic Information

Order: Trichoptera Family: Philopotamidae Genus: All

Ecological Information

Tolerance Value = 3 Feeding Group = Collector-filterer Stream Habitat = Undersides of rocks in high gradient

Key Behaviors

- Extremely active, wiggles violently back and forth.
- Gregarious, will form clumps of 2-4 in the tray.
- Very active, will crawl around the bottom of the tray.



Black border along the back edge of pronotum (the plate located behind the head capsule.)



Photographs courtesy of (top to bottom): NY DEC Biomonitoring unit; The Marvelwood School/Kent Conservation Commission RBV program; The Marvelwood School/Kent Conservation Commission RBV program; The Marvelwood School/Kent Conservation Commission RBV program; Jake Renkert / The Marvelwood School

Important Notes

Philopotamidae is a very common organism encountered during RBV sampling, and can be extremely abundant under appropriate conditions.

Size and Color

Size: 13-17 mm Color: Yellow-orange, bright yellow, beige, white, or transparent










Three-Tailed Flat Headed Mayfly

Moderately Sensitive 11



KEY FEATURES

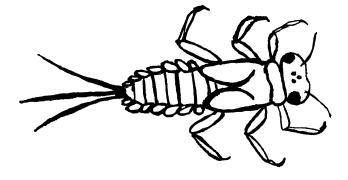


- Extremely flattened body.
- Small, oval or squareshaped gills along the sides of the abdomen.
- Three very long tails at the end of the abdomen. (Tails are fragile and can break off giving the appearance of only one or two.)
- □ Head is flat with large eyes on top.
- Resembles 'Jack Skellington' from Nightmare Before Christmas.



□ Single set of wing pads.

Photographs courtesy of Jake Renkert / The Marvelwood School



Taxonomic Information

Order: Ephemeroptera Family: Heptageniidae Genus: Stenonema and Maccaffertium

Ecological Information

Tolerance Value = 4 Feeding Group = Scraper Stream Habitat = On/underneath cobbles and organics

Key Behaviors

- Very mobile; can move and swim fast when in water.
- Doesn't move well in the net
- It will try to hide on any flat dark colored object like stones, leaves, and other invertebrates

Important Notes

Very common across Connecticut. Flat headed mayflies can be found by slowly lifting the cobbles out of the water. They may run to the other side of the rock. Be careful not to confuse this organism with the two-tailed version (*Epeorus*/Panel 3); the legs, gills, and tails of the flat headed mayfly tend to break off during the collection process.

Size and Color

- Size: 5-20 mm
- Color: Light golden brown to dark brown, often with spots or stripes on the legs and body










Water Penny Beetle

Moderately Sensitive 12



KEY FEATURES



Small, flat, disc-shaped organism.

Uniform in color

Head and legs only visible from ventral view (i.e. from underneath)

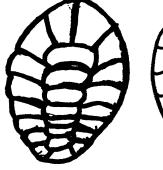


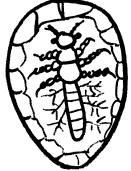
Don't be Fooled by This Imposter!



Often confused with the False Water Penny (*Eubriidae*). *Eubriidae* is more ovoid in shape and has a serrated or more jagged outer edge.

Photographs courtesy of (top to bottom): Jake Renkert / The Marvelwood School (top three); Meghan Lally/CT DEEP; The Marvelwood School/Kent Conservation Commission RBV program; The





Taxonomic Information

Order: Coleoptera Family: Psephenidae Genus: *Psephenus*

Ecological Information

Tolerance Value = 4 Feeding Group = Scraper Stream Habitat = Attached to rocks in fast flows

Key Behaviors

- Cling very well to rocks and smooth surfaces such as the sorting tray (see image at left)
- May glide along the bottom of the tray
- May curl up when disturbed

Important Notes

Water penny beetle larvae are common in RBV samples, but can be very hard to locate in the field due to their cryptic nature. Look very closely at any cobbles in your sample area; water penny beetle larva will adhere strongly to rock surfaces. They are very distinctive due to their penny like shape and coloration. These organisms can be locally abundant when conditions are appropriate.

Size and Color

Size: 3-10 mm Color: Uniform in color. Ranges from golden to dark brown. ÷.,









<mark>Dobsonfly</mark>





KEY FEATURES



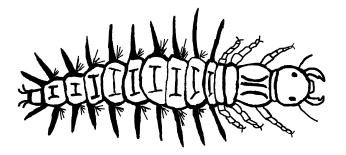


- Elongate body with a pair of long soft spinelike appendages on each section of the abdomen.
- □ Can be extremely large (up to 4 inches)
- Large pinching mouth parts.
- Will bite sampling spoons and your fingers so watch out!



Two prolegs at the end of the abdomen, each with two hooks.

Tufts of fluffy gills at the base of each abdominal projection.



Taxonomic Information

Order: Megaloptera Family: Corydalidae Genus: Corydalus

Ecological Information

Tolerance Value = 6 Feeding Group = Predator Stream Habitat = Under loosely embedded stones

Key Behaviors

- Very mobile, will be very active crawling or wiggling in the tray
- Will curl their abdomen around your finger if picked up
- May cling to the net
- May pinch! Use caution when handling!

Important Notes

Dobsonflies are very common in RBV samples. These macroinvertebrates are sometimes called "Hellgrammites" by fishermen and are a trout favorite! *Corydalus* is often confused with *Nigronia* (Panel 13B). The Dobsonfly can be distinguished by its larger size, darker brown color, and the presence of fluffy gill tufts on the underside of the abdomen.

Size and Color

Size: 25-90 mm Color: Variable. Brown to nearly black









<mark>Fishfly</mark>

Moderately Sensitive 131



KEY FEATURES



Elongate body with a pair of long soft spinelike appendages on each section of the abdomen.



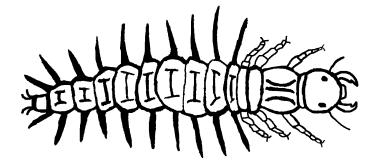
Large pinching mouth parts.



Two prolegs at the end of the abdomen, each with two hooks.



No gills at the base of the abdominal projection.



Taxonomic Information

Order: Megaloptera Family: Corydalidae Genus: *Nigronia*

Ecological Information

Tolerance Value = 4 Feeding Group = Predator Stream Habitat = Under loosely embedded stones

Key Behaviors

- Very mobile, will be very active crawling or wiggling in the tray
- Will curl their abdomen around your finger if picked up
- May cling to the net
- May pinch! Use caution when handling!

Important Notes

Very common in RBV samples. *Nigronia* is often confused with *Corydalus* (Panel 13A). The fishfly can be distinguished by its smaller size, more reddish color, and <u>absence</u> of fluffy gill tufts on the underside of the abdomen.

Size and Color

- Size: 25-50 mm Color: Variable. Light brown
 - to reddish orange.









Dragonfly

General Identification

The following characteristics are universally true of the dragonfly families below:

- Robust body
- Three short spike-lie tails
- Two sets of wing pads
- Very large eyes
- Extendable lower jaw

DRAGONFLY FAMILES



| | | - | |
|---|-------|---|---|
| | | | - |
| 1 | 7 | | - |
| | 1 | | |





Darner Dragonfly (Aeshnidae)

- Very common
- Usually very dark and almost black
- Elongate body with small thin legs

Biddie Dragonfly

(Cordulergastridae)

- Somewhat common
- Light brown; robust, hairy appearance
- Deeply rounded labium extends out almost half the length of the body


Club Tail Dragonfly

(Gomphidae)

- Very common
- Short antennae similar in shape to a Q-tip
- Adapted for burrowing into the substrate to wait for prey

Common Skimmer Dragonfly (Libellulidae)

 Rare – prefers ponds and wetlands



Moderately

Sensitive

Taxonomic Information

Order: Odonata (Suborder Anisoptera) Family: All families at left Genus: All genera within families at left

Ecological Information

Tolerance Value = See below Feeding Group = See below Stream Habitat = Typically among rocks and vegetation, or burrowed in soft substrate Tolerance Feeding Value Group Aeshnidae 3 Predator 3 Cordulergastridae Predator 1 Gomphidae Predator Libellulidae 9 Predator

Important Notes

Dragonfly nymphs can be very common when conditions are appropriate. They are very mobile and move with jet propulsion or by walking. There are several types of dragonflies found in riffle areas, however the majority of species live in slow moving or standing water.

Size and Color

Size: 8-42mm Color: Variable. Light brown to nearly black

CT Dept. of Energy & Environmental Protection Riffle Bioassessment by Volunteers Program https://portal.ct.gov/DEEP-RBVProgram



All photographs courtesy of Jake Renkert / The Marvelwood School








Damselfly

General Identification

The following characteristics are universally true of the damselfly families below:

- Slender, delicate body with long legs.
- Three long feather-like caudal gills at the end of the abdomen that resemble tails.
- Two sets of wing pads.
- Very large eyes and extendable lower jaw.

DAMSELFLY FAMILES







Broad Winged Damselfly (Calopterygidae)

- First antennae segment is very long, almost half the length of the antenna
- Uncommon in RBV samples; prefers low gradient habitat

Narrow Winged Damselfly (Coengrionidae)

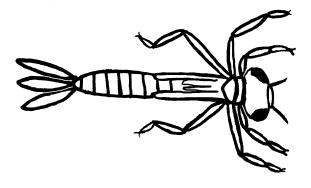
- Two-toned gills at end of abdomen
- Occasionally in RBV samples; prefers rocks and vegetation in moderate to slow flowing waters

Spread Winged Damcolfly (Loctid

Damselfly (Lestidae)

- Lower lip (labium) is long and slender
- Gills at end of abdomen are very dark and thick
- Rare in RBV samples; prefers thick vegetation in very slow flows

Photographs courtesy of Jake Renkert (top); NY DEC (middle); DEEP files, author unknown (bottom)



Moderately

Sensitive

14

Taxonomic Information

Order: Odonata (Suborder Zygoptera) Family: All families at left Genus: All genera within families at left

Ecological Information

Tolerance Value = See below Feeding Group = See below Stream Habitat = Slow or standing water, on vegetation

| | Tolerance Value | Feeding Group |
|----------------|--------------------|------------------|
| Calopterygidae | 5 | Predator |
| Coengrionidae | 9 | Predator |
| Lestidae | 9 | Predator |

Important Notes

These larvae are very active and will move by wiggling side to side.

Damselflies are rare in riffle areas; the majority of species live in slow moving or standing water. If you find a lot of damselflies in your sample check that you are in the right habitat for the RBV program.

Size and Color

Size: 13-50mm Color: Variable. Yellow to dark brown. Sometimes with patterns.









Scud






KEY FEATURES



- Body strongly flattened from side to side.
- Two pairs of antennae are about the same length.



- Seven pairs of walking legs.
- □ The first two pairs of legs have hinged claws.



Taxonomic Information

Order: Amphipoda Family: All Genus: All

Ecological Information

Tolerance Value = 6 Feeding Group = Collector-gatherer Stream Habitat = In and on organic substrate, slow flows

Key Behaviors

- Can swim very rapidly on their sides when disturbed; also called "side swimmers"
- Turn bleach white when preserved

Important Notes

Common in CT streams, but less likely in RBV samples due to their preference for slower flows and lower gradients. They are typically found in areas of loose substrate and prefer cool, shallow streams and the backwaters of larger rivers. Most are omnivorous and feed in organic debris that accumulate in the stream margins. Scuds are an important food source for fish.

Size and Color

Size: 5-20 mm Color: White to gray



CT Dept. of Energy & Environmental Protection Riffle Bioassessment by Volunteers Program https://portal.ct.gov/DEEP-RBVProgram



Photographs courtesy of (top to bottom): Jake Renkert / The Marvelwood School (top); Becky Martorelli / Quinnipiac River Watershed Coalition; Kelsey Quartuccio / CT DEEP







Aquatic Sow Bug

Least **16**



KEY FEATURES



Body is strongly flattened from top to bottom.



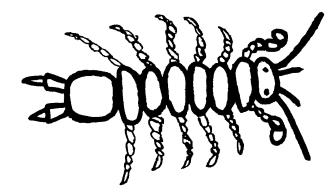
Two pairs of antennae, of which one pair is significantly longer than the other pair.



 Seven pairs of legs.
 First pair of walking legs has enlarged ends with hinged claws.



Six pairs of short appendages on the underside of the abdomen. The sixth pair extends behind like a pair of flat tails.



Taxonomic Information

Order: Isopoda Family: Asellidae Genus: All

Ecological Information

Tolerance Value = 8 Feeding Group = Collector-gatherer Stream Habitat = In and on substrate, slow flows

Key Behaviors

- Crawl slowly amongst the debris.
- Sow bugs will avoid light by hiding under leaves or other debris.
- Turn gray when preserved

Important Notes

Aquatic sow bugs prefer darker, slower, shallow habitats; they are not typically found in high quality riffles and therefore are rare in RBV samples. Sow bugs are an important food source for fish in low gradient CT streams.

Size and Color

Size: 5-20 mm Color: Medium to dark gray is most common but can also be blackish or brownish



Photographs courtesy of: Jake Renkert / The Marvelwood School










Leech






KEY FEATURES



- Somewhat soft but muscular, flattened body with many segments and no legs.
- Two distinct suction discs on the bottom of the body, one on each end.
- Several small eyespots on top of first segments.



Photographs courtesy of Jake Renkert / The Marvelwood School (top two); and NY DEC Biomonitoring Unit (bottom)



Taxonomic Information

| Phylum: | Annelida |
|------------|------------|
| Class: | Clitellata |
| Sub-Class: | Hirudinea |

Ecological Information

Tolerance Value = 10 Feeding Group = Predator Stream Habitat = Slow or standing water, among debris

Key Behaviors

- Leeches will stick to the bottom of the tray and move like inch worms
- Tend to curl up when preserved

Important Notes

Leeches are rare in RBV samples due to their preference for slow flows. They feed on the blood of a host organism by using a drill-like rasping tongue to penetrate the skin. The leech injects hirudin, a chemical which prevents the blood from clotting. Some leeches are used in medical practice to remove the build-up of blood and body fluids in bruised or surgically reattached appendages or tissues.

Size and Color

Size: 4-450 mm Color: Tan, brown, gray or black sometimes with colored patterns










Non-Biting Midge





KEY FEATURES



 Small, very thin, wormlike body
 Red or white in color

Distinct head capsule, though very tiny

Taxonomic Information

Order: Diptera Family: Chironimidae Genus: All

Ecological Information

Tolerance Value = 6 (White) or 8 (Red) Feeding Group = Collector-gatherer Stream Habitat = On substrate in all flow types

Key Behaviors

- Midges swim by violent side to side wiggling
- Red midges turn white when preserved.



May be found hiding in very finely constructed cases

Important Notes

Look carefully for midge larvae, they are common but extremely small! There are approximately 100 different genera of midges in Connecticut. These can be divided into two main groups: the white and red midges. The color in the red midges comes from a hemoglobin-like compound which allows the midge to survive in very low oxygen levels.

Size and Color

Size: 5-25 mm Color: White (clear to cream) or red



Photographs courtesy of: Jake Renkert / The Marvelwood School (top three); and NY DEC (bottom)









Black Fly



KEY FEATURES



- Bowling pin shaped body with a capsule-like head that is distinct from the thorax.
- Enlarged rear one-third of the body. Resembles the shape of a vase.
- There is a proleg on the bottom of the first thorax segment..



Photographs courtesy of (top to bottom): Jake Renkert / The Marvelwood School; The Marvelwood School/Kent Conservation Commission Local RBV program;): Jake Renkert / The Marvelwood School



Taxonomic Information

Order: Diptera Family: Simuliidae Genus: All

Ecological Information

Tolerance Value = 6 Feeding Group = Collector-filterer Stream Habitat = Attached to rocks in riffle areas

Key Behaviors

- Black flies will attach to the bottom of the tray
- Move like inch-worms

Important Notes

Black fly larvae are common in RBV samples, but are relatively small so may be easily overlooked.

Black fly larvae have a ring of small hooks at the back end of the abdomen that enables them to adhere to a rock and not be swept away by the current. They use a brushlike structure to filter fine organic matter from the water column.

Size and Color

Size: 5-10 mm Color: Whitish-gray











Snail

Least Sensitive 20



KEY FEATURES

Gilled Snails

Subclass: Prosobranchia

- Breathe by absorbing dissolved oxygen from the water through gills
- Sensitive to pollution; indicative of high water quality

Lunged Snails

Subclass: Pulmonata

- Take in oxygen from the air into an internal lung-like structure
- Can tolerate low dissolved oxygen levels



Chinese Mystery Snail (Bellamya chinensis)

Invasive!

Relatively large, globose shells with concentrically marked opercula





Taxonomic Information

Phylum: Mollusca Class: Gastropoda

Ecological Information

Tolerance Value = Variable Feeding Group = Scraper Stream Habitat = On rock surfaces and finer sediments

Key Behaviors

• May glide along the bottom of the tray or cling to tray walls

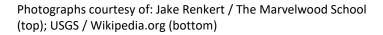
Important Notes

Freshwater snails in CT are most commonly located below ponds and in wetlands areas and are therefore relatively uncommon in RBV samples.

There are two major groups of snails in CT – 'right handed' and 'left handed'; they can be differentiated by facing the snail toward you and determining the direction to which the snail opens at the bottom.

Size and Color

Size: 3-60 mm Color: Variable. Light tan to dark brown.











Aquatic Worm



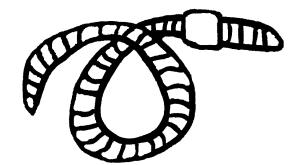


KEY FEATURES



 Soft, long, cylindrical bodies consisting of many ring-like segments
 No suckers or eyespots





Taxonomic Information

Phylum: Annelida Class: Oligochaeta

Ecological Information

Tolerance Value = 8 Feeding Group = Collector-gatherer Stream Habitat = In and on fine substrate

Key Behaviors

• May wiggle or curl up in a 'knot' while in the tray

Important Notes

Aquatic earthworms can be found in any flows, but prefer slower flows and are therefore not common in RBV samples. Aquatic earthworms, especially tubifex worms, can live in extremely polluted water with very low dissolved oxygen levels. Often, severely impacted streams will have large populations of these worms.

Size and Color

Size:1-30 mm avg. (up to 150 mm)Color:Variable, but typically white or reddish.

Above photographs courtesy of Jake Renkert / The Marvelwood School









Crayfish

CAMBARUS SPECIES IN CT



Common Crayfish

(Cambarus bartonii)

- Native, rare (western CT)
- No depression on large claw
- 1 row of tubercles
- Lower part of gonopod 'pipe' longer than the top part



Robust Crayfish

(Cambarus robustus)

- Introduced, common (Statewide)
- Deep depression on outer margin of large claw
- Pipe-wrench shaped gonopods of equal length
- 2 rows of tubercles

PROCAMBARUS SPECIES IN CT



U White River Crayfish (Procambarus acutus)

- Introduced, common (eastern CT)
- Elongated claws, no spikes on inside margin or red bumps
- Brown mottled color
- Areola open



Red Swamp Crayfish

(Procambarus clarkii)

- Invasive!
- Dark red color, look like small lobsters
- Bright red bumps on the front legs and claws.

General Identification

Cambarus crayfish species:

- Rostrum is not "J" shaped
- Gonopods are pipe-wrench shaped • Procambarus crayfish species:
 - Long, slender, curved claws
 - Rostrum is "J" shaped w/ spines
 - Gonopods not pipe-wrench;
 - males with 4 hooks

Taxonomic Information

Order: Decapoda Family: Cambaridae Genus: Cambarus, Procambarus

Ecological Information

Tolerance Value = 6

- Feeding Group = Gatherer, collector
- Stream Habitat = All flows, shallows (1-2m) burrowed in substrate or under rocks

Important Notes

Crayfish resemble small lobsters. They have a hard exoskeleton, long "nose"; large eyes; 5 pairs of walking legs; flipper at end of tail; and large claws. When disturbed in the water, crayfish use their "flipper" to quickly scoot backwards through the water.

DO NOT INCLUDE CRAYFISH IN YOUR VOUCHER

COLLECTION; photograph any crayfish found and return them alive to the stream from which you collected them. You may also submit your observations using iNaturalist.

Size and Color

Size: 10-150mm

Color: Usually brownish green but ranges from blackish to red/orange, often speckled

CT Dept. of Energy & Environmental Protection Riffle Bioassessment by Volunteers Program https://portal.ct.gov/DEEP-RBVProgram



Top four photographs courtesy of Robert Jacobs / CT DEEP Inland Fisheries Division; bottom photo courtesy of Chris Lukhaup/Missouri Dept. of Conservation.



Crayfish

Misc. Other 22

FAXONIUS SPECIES IN CT



Spiny Cheek Crayfish

(Faxonius limosus)

- Native, common (Statewide)
- Spiny cheeks! (Can feel if rub finger along side of head)
- Claw tips are orange with a black band

Rusty Crayfish

(Faxonius rusticus)

- Invasive! Common in western CT
- Rusty colored patch near tail above legs
- Claw tips orange with black band
- No spines on cheeks

Virile or Northern

Crayfish (Faxonius virilis)

- Occasional. statewide
- Blue claws with prominent white bumps
- Pair of dark tail spots
- Scissor-like gonopods
- No spines on cheeks



Ringed Crayfish

(Faxonius neglectus)

- Introduced, Rare (Hudson drainage)
- Heavy black banding
- Claw tips orange with black "racing stripe"
- No spines on cheeks

Above photographs courtesy of Robert Jacobs / CT DEEP Inland **Fisheries Division**

General Identification

The following characteristics are universally true of the Orconectes crayfish species in CT:

- Rostrum is "J" shaped and spines present
- Gonopods are not pipe-wrench like in shape

Taxonomic Information

Order: Decapoda Family: Cambaridae Genus: Faxionus (*Previously assigned to Orconectes)

Ecological Information

Tolerance Value = 6 Feeding Group = Gatherer, collector Stream Habitat = All flows, shallows (1-2m) burrowed in substrate or under rocks

Important Notes

Crayfish are the largest stream invertebrates and can be extremely numerous under appropriate conditions. Crayfish are tolerant of most pollution and environmental stress (temperature, pH, alkalinity). Although, they bioaccumulate some metals (mercury); crayfish tissue samples can be used to detect contamination.

DO NOT INCLUDE CRAYFISH IN YOUR VOUCHER

COLLECTION; photograph any crayfish found and return them alive to the stream from which you collected them. You may also submit observations using iNaturalist.

Size and Color

Size: 10-150mm

Color: Usually brownish green but ranges from blackish to red/orange, often speckled





Cranefly







KEY FEATURES

The following characteristics are universally true of cranefly:

- □ Body is cylindrical and usually stout.
- □ Typically very soft bodied.
- □ Head is withdrawn and not visible.
- Two spiracles at the end of the abdomen surrounded by several pairs of short, fleshy lobes.
- One to seven pairs of lobes that often have a fringe of hair.

Above photographs courtesy Jake Renkert / The Marvelwood School





Taxonomic Information

Order: Diptera Family: Tipulidae Genera: Hexatoma, Antocha, Tipula

Ecological Information

Tolerance Value = 3 Feeding Group = Shredder Stream Habitat = Burrowed in substrate and leaf packs

Key Behaviors

• Often found in leaf packs within sample

Important Notes

Craneflies are common in RBV samples. All crane flies have what appear to be tails, however they are respiratory organs. Most crane fly larvae are very large at around 2 inches long. Some species have a bulb-like structure near the tails, while others have dark areas on the top and bottom of the abdomen.

Size and Color

Size: 5-25 mm average (up to 100 mm) Color: Tan to White.





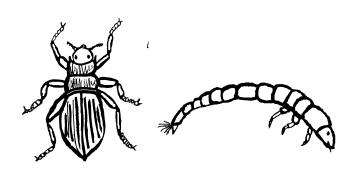




Riffle Beetle







KEY FEATURES (Larva)



Small, hard-bodied, cylindrical and slightly "C" shaped



Long legs in relation to body size.



Two prominent claws on the ends of the legs.

KEY FEATURES (Adult)



□ Small, dark brown or black beetles.

Above photographs courtesy of (top to bottom): Jake Renkert / The Marvelwood School); NY DEC Biomonitoring Unit; Jake Renkert / The Marvelwood School); Jake Renkert / The Marvelwood School); NY DEC Biomonitoring Unit

Taxonomic Information

Order: Coleoptera Family: Elmidae Genus: All

Ecological Information

Tolerance Value =4Feeding Group =ScraperStream Habitat =On organic substrate in riffles

Key Behaviors

• Larval form is relatively inactive, but adult riffle beetles will crawl around the sorting tray.

Important Notes

Riffle Beetles are common in RBV samples. *Elmidae* is one of the very few benthic macroinvertebrates who remain aquatic in both its larval and adult stages.

Size and Color

Size: 5-15 mm (Larva) Color: Brown









Small Minnow Mayfly

Misc. Other










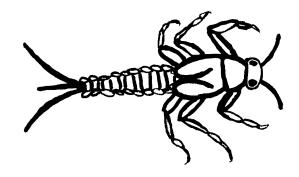
- Small in overall size.
 Three pairs of legs; legs do not have a feathery fringe of hairs
- 2-3 hair-like tails, sometimes with a shorter middle tail



 Small, round gills along the sides of the abdomen – may be difficult to see without magnification
 Elongated wing pads



Above photographs courtesy of (top to bottom): NY DEC Biomonitoring Unit; Kelsey Quartuccio / CT DEEP; NY DEC Biomonitoring Unit; CT DEEP files, author unknown



Taxonomic Information

Order: Ephemeroptera Family: Baetidae Genus: All

Ecological Information

Tolerance Value = 4 Feeding Group = Collector-gatherer Stream Habitat = On and in rocky substrates

Key Behaviors

• Swim very well and will quickly swim in short bursts from one hiding spot to another in the tray

Important Notes

Baetidae are common in RBV samples, however due to their small size they are often easily missed when sampling. Baetidae is commonly confused with Isonychidae (Panel 2). Baetidae can be differentiated by its smaller size and lack of fine hairs along the inside edge of the front legs. (Some genera of Baetidae may also appear to only have two tails.)

Size and Color

Size: 3-12 mm Color: Light brown











Aquatic Snipe Fly

Misc. Other






KEY FEATURES



Body is elongate with a pointed head end and tail-like structures at the end of the abdomen.



 Series of small, paired prolegs along abdomen
 Rough appearance to the exoskeleton.



Two stout, pointed tails with a fringe of hairs at the end of the abdomen

Taxonomic Information

Order: Diptera Family: Athericidae Genus: *Atherix*

Ecological Information

Tolerance Value = 2 Feeding Group = Predator Stream Habitat = Buried in the substrate in fast flows

Key Behaviors

No unique behaviors; may be observed crawling in tray

Important Notes

Atherix is relatively rare in RBV samples. They are piercer-predators that prey on midge and mayfly larvae.

Size and Color

Size: 10-20 mm Color: Golden brown to dark brown



CT Dept. of Energy & Environmental Protection Riffle Bioassessment by Volunteers Program https://portal.ct.gov/DEEP-RBVProgram



Above photographs courtesy of (top to bottom) Kelsey Quartuccio / CT DEEP; Becky Martorelli / Quinnipiac River Watershed Association; Jake Renkert / The Marvelwood School; and Kelsey Quartuccio / CT DEEP








Flatworm




KEY FEATURES



Soft, elongate, flattened body without segmentation or legs



Slightly triangular head with two eyespots on top. (Resemble a crosseyed, unsegmented leech)



Taxonomic Information

Order: Tricladida Family: Planariidae Genus: *Planaria*

Ecological Information

Tolerance Value = 4 Feeding Group = Predator Stream Habitat = On rocky substrate

Key Behaviors

- Planaria are able to 'glide' by beating microscopic cilia along a film of mucus.
- Tend to curl up when preserved

Important Notes

Although flatworms occur in a wide variety of habitats, they are rarely collected in RBV samples. When a large number of planarians are present in a collection, the site is most likely affected by organic pollution. Flatworms are heavily studied due to their regenerative capacity; when split lengthwise or crosswise they will regenerate into two genetically identical, individuals!

Size and Color

Size: 5-20 mm

Color: Gray, brown or black on top, sometimes with spots or pattern; light on bottom

CT Dept. of Energy & Environmental Protection Riffle Bioassessment by Volunteers Program https://portal.ct.gov/DEEP-RBVProgram



Above photographs courtesy of Meghan Lally / CT DEEP (top); Becky Martorelli / Quinnipiac River Watershed Association (bottom two)








Freshwater Mussel/Clam

Misc. Other

28

FRESHWATER MUSSELS IN CONNECTICUT

Refer to the CT DEEP publication "<u>A Field Guide to the</u> <u>Freshwater Mussels of Connecticut</u>" for identification details.



To download a PDF version visit: https://portal.ct.gov/DEEP/Wildlife/Freshwater-Mussels/Freshwater-Mussels-of-Connecticut

INTRODUCED MUSSELS IN CONNECTICUT



Zebra Mussel

(Dreissena polymorpha)

- Small (< 1inch)
- Triangular shaped
 Distinct black or g
- Distinct black or gray stripes
- Strongly adheres to surfaces



Asian Clam

- (Corbicula fluminea)Small (0.5-.75 inches)
- wide)
- Triangular shaped
- Yellowish, light brown or black

Photographs courtesy of Dave Brenner, Michigan Sea Grant (top) and USGS, author unknown (bottom)

General Identification

The following characteristics are universally true of the freshwater mussels in CT:

- Two shells connected by a strong hinge
- No distinct head



Taxonomic Information

Order: Unionoida Family: Margaritiferidae, Unionidae Genus: See Field Guide

Ecological Information

Tolerance Value = 7 Feeding Group = Collector-filterer Stream Habitat = Buried in substrate, slower flows

Key Behaviors

• Live on stream bottom, typically partially buried

Important Notes

Almost all kinds of mussels are sensitive to pollution and environmental stress. In Connecticut, 6 of the 12 native freshwater mussel species are listed as special concern, threatened, or endangered.

To avoid accidentally injuring a listed species, please <u>DO</u> <u>NOT DISTURB OR HANDLE LIVE MUSSELS</u> observed at your RBV monitoring location. Photograph live mussels only; report observations by email or via iNaturalist. Empty shells can be submitted with with your voucher.

Size and Color

Size: Variable (refer to guide) Color: Variable (refer to guide)







