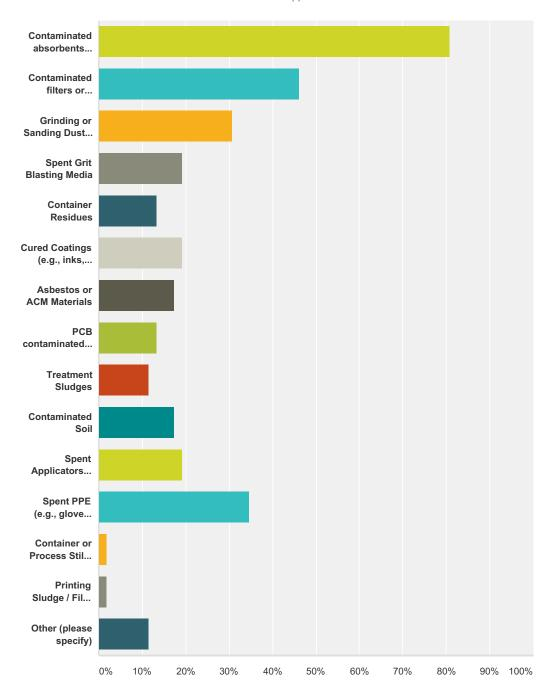
Q1 Please select the most common types of non-RCRA HW ("CR05") and any Special Wastes generated at your facility from the list below (check all that apply):

Answered: 52 Skipped: 1



Answer Choices	Responses	
Contaminated absorbents (e.g., oily rags/speedi-dry)	80.77%	42
Contaminated filters or filter media (e.g., paint booth filers, oil filters, etc.)	46.15%	24

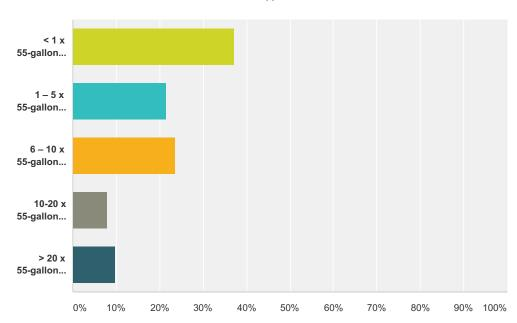
Pre-HWAC Roundtable Questionnaire / Survey

Grinding or Sanding Dust or Sludge	30.77%	
Spent Grit Blasting Media	19.23%	
Container Residues	13.46%	
Cured Coatings (e.g., inks, paints, resins, etc.)	19.23%	
Asbestos or ACM Materials	17.31%	
PCB contaminated media (e.g., soil, building material, concrete, etc.)	13.46%	
Treatment Sludges	11.54%	
Contaminated Soil	17.31%	
Spent Applicators (e.g., wipers, swabs, brushes, etc.)	19.23%	
Spent PPE (e.g., gloves, booties, dust masks or filters, etc.)	34.62%	
Container or Process Still Bottoms or Cake	1.92%	
Printing Sludge / Filter Cake	1.92%	
Other (please specify)	11.54%	
I Respondents: 52		

#	Other (please specify)	Date
1	less than a drum a year of all above, waste oil, silicone liquid	2/11/2016 4:46 PM
2	Debris with Sodium Hydroxide, Empty cans crushed , used blades	2/11/2016 4:41 PM
3	vinyl printing plates	2/11/2016 3:39 PM
4	non-hazardous process liquids	2/11/2016 3:19 PM
5	Non Hazardous plastics, non-metal composite materials, foils, papers, tapes, fiberglass, dried fillers/resins/rubbers along with associated PPE.	2/11/2016 2:46 PM
6	Solvents	2/11/2016 2:33 PM

Q2 Define the generation rate/month for the TOTAL CR05 and Special Wastes selected in question 1 (check best answer):

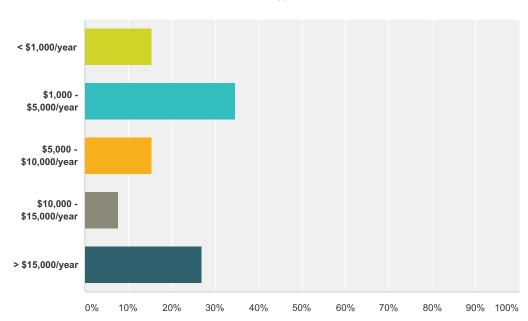
Answered: 51 Skipped: 2



Answer Choices	Responses
< 1 x 55-gallon drum/month	37.25% 19
1 – 5 x 55-gallon drums/month	21.57% 11
6 – 10 x 55-gallon drums/month	23.53% 12
10-20 x 55-gallon drums/month	7.84% 4
> 20 x 55-gallon drums/month	9.80% 5
Total	51

Q3 What is the annual estimated cost for the TOTAL off-site shipment and disposal for the CR05 and Special Wastes selected in question 1 (check best answer):

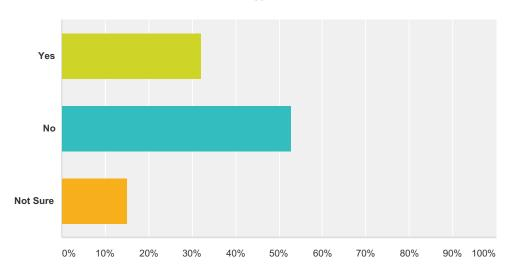




Answer Choices	Responses	
< \$1,000/year	15.38%	8
\$1,000 - \$5,000/year	34.62 % 1	18
\$5,000 - \$10,000/year	15.38%	8
\$10,000 - \$15,000/year	7.69%	4
> \$15,000/year	26.92% 1	14
Total	5	52

Q4 Are the CR05 and Special Wastes generated at your facility from question 1 being sent to a facility in Connecticut for disposal?

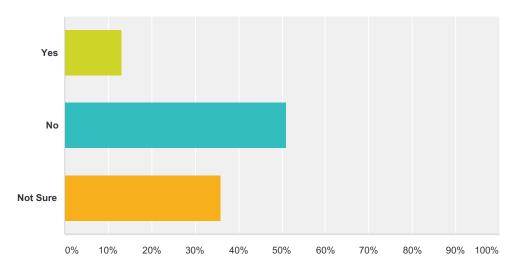




Answer Choices	Responses
Yes	32.08% 17
No	52.83% 28
Not Sure	15.09% 8
Total	53

Q5 Does your facility currently send any Special Wastes to a Resources Recovery Facility either under their own Special Waste Disposal Authorization Plan or by an individual Special Waste Disposal Authorization provided by DEEP?:





Answer Choices	Responses	
Yes	13.21%	7
No	50.94%	27
Not Sure	35.85%	19
Total		53