

December 24, 2014

Mr. Mike Sanders State of Connecticut Department of Administrative Services Division of Construction Services 165 Capitol Avenue, Room 460 Hartford, CT 06106

Re: Asbestos Inspection Nurses Residence Employees Building 1 Seaside Regional Center Waterford, Connecticut Project MH-14-21 Building 64688 Cardno ATC Project 61.22573.0020 Task 20069 Cardno

290 Roberts Street Suite 301 East Hartford, CT 06108

Phone +1 860 282 9924 Fax +1 860 282 9826 www.cardno.com

www.cardnoatc.com

Dear Mr. Sanders:

Please find enclosed the Asbestos Inspection Report for the Nurses Residence Employees Building 1 at Seaside Regional Center located in Waterford, Connecticut.

Should you have any questions concerning this report, do not hesitate to contact me at 860 282-9924 ext. 1123.

Sincerely,

Cardno ATC

ward Edward P. Fennell Jr., P.E.


Division Manager for Cardno ATC Direct Line +1 860 282 9924 x1123 Email: <u>edward.fennell@cardno.com</u>

Encl:

S:\BldgSci\Clients\CTDCS\61.22573.0020.oncall.services2014\Task20069SeasideNursesBuilding\Documents\122414LOT AIR Seaside Nurses Residence Employees Building 1.docx

# **ASBESTOS INSPECTION REPORT**

NURSES RESIDENCE EMPLOYEES BUILDING 1 SEASIDE REGIONAL CENTER WATERFORD, CONNECTICUT BUILDING 64688 PROJECT MH-14-21



### STATE OF CONNECTICUT DEPARTMENT OF ADMINISTRATIVE SERVICES DIVISION OF CONSTRUCTION SERVICES

**Prepared by:** 

CARDNO ATC 290 ROBERTS STREET - SUITE 301 EAST HARTFORD, CT 06108

CARDNO ATC PROJECT 61.22573.0020 TASK 20069

**DECEMBER 24, 2014** 

S:\BldgSci\Clients\CTDCS\61.22573.0020.oncall.services2014\Task20069SeasideNursesBuilding\Documents\122414AIR Seaside Nurses Residence Employees Building 1.docx

#### TABLE OF CONTENTS

- 1.0 INTRODUCTION
- 2.0 ASBESTOS-CONTAINING MATERIALS SURVEY
- 3.0 ASBESTOS-CONTAINING MATERIALS
- 4.0 DISCUSSION AND RECOMMENDATIONS
- 5.0 LIMITATIONS
- 6.0 BULK SAMPLE SUMMARY OF SUSPECT MATERIALS
- 7.0 BULK SAMPLE RESULTS/CHAIN-OF-CUSTODY FORMS
- APPENDIX A LICENSE AND CERTIFICATION
- APPENDIX B DRAWINGS

### **1.0 INTRODUCTION**

Cardno ATC (ATC) of East Hartford, Connecticut was retained by the State of Connecticut, Department of Administrative Services, Division of Construction Services (CTDCS) to conduct a limited inspection to identify asbestos-containing materials (ACM) at the Nurses Residence (Employees Building 1), Seaside Regional Center, Waterford, Connecticut. The purpose of the investigation was to test suspect materials prior to renovation activities.

The inspection was conducted by Mr. Stanley Szelag on September 26, 2014 through September 30, 2014. Mr. Szelag is a State of Connecticut Department of Public Health (CTDPH) licensed asbestos inspectors (CTDPH license number 000493). The survey was performed as a walk-through visual inspection, combined with the collection and analysis of bulk samples.

### 2.0 ASBESTOS-CONTAINING MATERIALS SURVEY

Materials which were considered suspect ACM included: plaster skim and base coats, floor tile and associated mastics, cove base and associated adhesives, wall panel adhesives, penetration sealants, pipe insulation, gypsum board, joint compound, ceramic wall tile grout and setting compounds, caulking, glazing, gypsum block, roofing materials and miscellaneous caulking and adhesives.

### 2.1 ASBESTOS BULK SAMPLE COLLECTION/ANALYSIS PROCEDURE

Building materials considered suspect ACM were inspected and assessed using the methods presented in the United States Environmental Protection Agency AHERA regulations (40 CFR Part 763) and NESHAP regulations (40 CFR Part 61).

ATC collected bulk samples of building materials utilizing a sampling strategy that correlated with 40 CFR 763.86 as follows:

- (a) *Surfacing materials.* An accredited inspector shall collect, in a statistically random manner that is representative of the homogeneous area, bulk samples from each homogeneous area of friable surfacing material that is not assumed to be ACM, and shall collect the samples as follows:
  - (1) At least three bulk samples shall be collected from each homogeneous area that is 1,000  $ft^2$  or less, except as provided in 40 CFR Part 763.87(c)(2).
  - (2) At least five bulk samples shall be collected from each homogeneous area that is greater than 1,000 ft<sup>2</sup> but less than or equal to 5,000 ft<sup>2</sup>, except as provided in 40 CFR Part 763.87(c)(2).
  - (3) At least seven bulk samples shall be collected from each homogeneous area that is greater than 5,000 ft<sup>2</sup>, except as provided in 40 CFR Part 763.87(c)(2).

- (b) *Thermal system insulation.* 
  - (1) Except as provided in paragraphs (b)(2) through (4) of this section and 40 CFR Part 763.87(c), an accredited inspector shall collect, in a randomly distributed manner, at least three bulk samples from each homogeneous area of thermal system insulation that is not assumed to be ACM.
  - (2) Collect at least one bulk sample from each homogeneous area of patched thermal system insulation that is not assumed to be ACM if the patched section is less than 6 linear or square feet.
  - (3) In a manner sufficient to determine whether the material is ACM or not ACM, collect bulk samples from each insulated mechanical system that is not assumed to be ACM where cement or plaster is used on fittings such as tees, elbows, or valves, except as provided under 40 CFR Part 763.87(c)(2).
  - (4) Bulk samples are not required to be collected from any homogeneous area where the accredited inspector has determined that the thermal system insulation is fiberglass, foam glass, rubber, or other non-ACM.
- (c) *Miscellaneous materials.* In a manner sufficient to determine whether material is ACM or not ACM, an accredited inspector shall collect bulk samples from each homogeneous area of friable or non-friable miscellaneous material that is not assumed to be ACM.

The bulk samples collected during the survey were analyzed by EMSL Analytical, Inc. (NVLAP Lab Code 101048-9) located in New York, New York. The bulk samples were analyzed by Polarized Light Microscopy (PLM) with dispersion staining via EPA 600/R-93/116 and/or EPA 600/M4-82-020 Method(s). Utilizing PLM, the microscopist is able to identify and distinguish between asbestos group minerals and other fibrous materials such as cellulose, mineral wool, fiberglass, or synthetic fibers. The quantities of each of these substances is estimated based on the procedures defined in the above-cited reference and are reported as a percentage.

The EPA recognizes the following as asbestos: Chrysotile, Crocidolite, Amosite, Tremolite, Actinolite, and Anthophyllite. To be classified as ACM, the material must be determined to contain greater than one percent (1%) asbestos. In order to consider a material to be non-ACM, all samples of a homogeneous type of material that are collected must be analyzed and all results must indicate the material to contain less than 1% asbestos by weight.

#### 3.0 ASBESTOS-CONTAINING MATERIALS

The results of PLM laboratory analysis indicated that the following materials are asbestos-containing material (ACM). ACM are those materials that contain greater than 1% asbestos, and are as follows:

- 9"x9" White Floor Tile
- 9"x9" Beige Floor Tile
- 12"x12" Tan Mottled Floor Tile
- Beige Sheet Flooring
- White Sink Undercoating
- Black Sink Undercoating
- Corrugated Pipe Insulation

Cardno ATC Project 61.22573.0020 Task 20069 Seaside Regional Center Nurses Residence Employees Building 1 Division of Construction Services Waterford, CT

- Thermal Mag Pipe Insulation
- Pipe Fitting Insulation
- Exterior Boiler Insulation
- Interior Boiler Insulation
- Breeching Insulation
- Tank Insulation
- Roofing Cement (Under Slate Shingles)
- Exterior Window Frame Caulk
- Exterior Door Frame Caulk
- Exterior Door Glazing

The results of PLM laboratory analysis indicated that the following analyzed material was less than 1% asbestos:

- 12" x 12" Gray Streak Floor Tile
- 12" x 12" Red Floor Tile

The remaining materials which were sampled and tested were found to contain no detectable amounts of asbestos. Specifically, the following materials were determined to be non-ACM:

- Plaster Wall Skim Coat
- Plaster Wall Base Coat
- Plaster Ceiling Skim Coat
- Plaster Ceiling Base Coat
- Wall Plaster Scratch Coat
- Ceiling Plaster Scratch Coat
- Gypsum Board
- Joint Compound
- 2'x4' Suspended Ceiling Tile White Fissured
- 2'x4' Suspended Ceiling Tile White Pinhole
- 2'x2' Suspended Ceiling Tile Pinhole Fissured
- 2'x2' White Ceiling Tile
- 2" Ceramic Floor Tile Setting Compound and Grout
- 4" Ceramic Wall Tile Setting Compound and Grout
- 4" Plastic Wall Tile Setting Compound and Grout
- 9"x9" White Floor Tile Mastic
- 12" x 12" Tan Mottled Floor Tile Mastic
- 12" x 12" Gray Mottled Floor Tile and Associated Mastic
- 12" x 12" White Floor Tile and Associated Mastic
- 12" x 12" Light Green Mottled Floor Tile and Associated Mastic
- 12" x 12" Red Floor Tile and Associated Mastic
- 12" x 12" Mocha Mottled Floor Tile and Associated Mastic
- 12" x 12" Gray Streak Floor Tile Mastic
- 6" White Floor Tile and Associated Mastic
- Beige Sheet Flooring Adhesive Backing
- Brown Sheet Flooring and Associated Adhesive

Cardno ATC Project 61.22573.0020 Task 20069 Seaside Regional Center Nurses Residence Employees Building 1 Division of Construction Services Waterford, CT

- Quarry Tile setting Compound and Grout
- White Floor Leveler Compound
- Yellow Carpet Glue
- Blown-in Attic Insulation
- Fire Hose
- Incinerator Fire Brick and Mortar
- Vinal Wall Panel and Associated Adhesive
- Gray Cabinet Covering and Associated Adhesive
- Black Paper and Adhesive Backing Under Cabinet Top
- Brick Damp Proofing
- Fire Door Insulation

Refer to Section 6.0, Bulk Sample Summary of Suspect Materials, for all suspect materials that were identified and sampled.

### 4.0 DISCUSSION AND RECOMMENDATIONS

EPA regulations require the removal of Regulated Asbestos-Containing Materials (RACM) prior to renovation or demolition activities. RACM is defined as (a) Friable ACM, (b) Category I non-friable ACM that has become friable, (c) Category I non-friable ACM that will be or has been subjected to sanding, grinding, cutting, or abrading, or (d) Category II non-friable ACM that has a high probability of becoming or has become crumbled, pulverized, or reduced to powder by the forces expected to act on the material in the course of demolition or renovation activities. The CTDPH defines "asbestos abatement" as removal, encapsulation, enclosure, renovation, repair, demolition, or other disturbance of ACM but does not include activities which are related to (A) the removal or repair of asbestos cement pipe and are performed by employees of a water company as defined in section 25-32a, or (B) the removal of non-friable ACM found exterior to a building or structure other than material defined as RACM in 40 CFR 61, the National Emission Standards for Hazardous Air Pollutants (NESHAP). Based upon these definitions, ACM identified in the building requires removal prior to renovation, demolition, or disturbance. The State of Connecticut, Department of Energy and Environmental Protection (CTDEEP) regulations require the proper disposal of all ACM, regardless of categorization.

### 5.0 LIMITATIONS

As with all such assessments, the results of the sampling represent conditions found on the date of the survey and may not represent conditions found at other times. Additionally, this assessment was limited with respect to the specific parameters indicated above and should not be construed to be a comprehensive evaluation or a definitive representation of conditions within the facility. The information presented in this report is intended to be used as a guide to evaluate the need for further investigation or the need for modifications to the processes or procedures surveyed.

Cardno ATC Project 61.22573.0020 Task 20069 Seaside Regional Center Nurses Residence Employees Building 1

# 6.0 BULK SAMPLE SUMMARY OF SUSPECT MATERIALS

# 7.0 BULK SAMPLE RESULTS/CHAIN-OF-CUSTODY FORMS



manhattanlab@emsl.com

EMSL Order: 031442544 CustomerID: ATCE54 CustomerPO: 14-061-0001A ProjectID:

Attn:	Ed Fennell	Phone:	(860) 282-9924
	Cardno ATC	Fax:	(860) 282-9826
	290 Roberts Street	Received:	11/04/14 10:03 AM
	Suite 301	Analysis Date:	11/7/2014
	East Hartford, CT 06108	Collected:	10/30/2014

Project: 61.22573.0020 20069/ CT-DPW/ NURSES HOME/ SHORE RD./ WATERFORD, CT

# Test Report: Asbestos Analysis of Bulk Materials via EPA 600/R-93/116 Method using **Polarized Light Microscopy**

				Non-Asbestos	Asbestos
Sample	Description	Appearance	% Fibro	us % Non-Fibrous	% Type
103014-1A	118A - WALL	Tan/White		80% Gypsum	None Detected
031442544-0001	PLASTER/ SKIM	Non-Fibrous		5% Ca Carbonate	
		Heterogeneous		15% Non-fibrous (other)	
103014-1B	111 - WALL	White		75% Gypsum	None Detected
031442544-0002	PLASTER/ SKIM	Non-Fibrous		10% Ca Carbonate	
		Heterogeneous		15% Non-fibrous (other)	
103014-1C	CORRIDOR 134 -	White		75% Gypsum	None Detected
031442544-0003	WALL PLASTER/ SKIM	Non-Fibrous		15% Ca Carbonate	
	SKIW	Heterogeneous		10% Non-fibrous (other)	
103014-1D	207 - WALL	White		75% Gypsum	None Detected
031442544-0004	PLASTER/ SKIM	Non-Fibrous		20% Ca Carbonate	
		Homogeneous		5% Non-fibrous (other)	
103014-1E	213 - WALL	White		80% Gypsum	None Detected
031442544-0005	PLASTER/ SKIM	Non-Fibrous		10% Ca Carbonate	
		Heterogeneous		10% Non-fibrous (other)	
103014-1F	316A - WALL	White/Blue/Green		70% Gypsum	None Detected
031442544-0006	PLASTER/ SKIM	Non-Fibrous		15% Ca Carbonate	
		Heterogeneous		15% Non-fibrous (other)	
103014-1G	323 - WALL	White/Pink		60% Ca Carbonate	None Detected
031442544-0007	PLASTER/ SKIM	Non-Fibrous Heterogeneous		40% Non-fibrous (other)	
			Inseparable paint /	coating layer included in analysis	

EMSL maintains liability limited to cost of analysis. This report relates only to the samples reported and may not be reproduced, except in full, without written approval by EMSL, EMSL bears no responsibility for sample collection activities or analytical method limitations. Interpretation and use of test results are the responsibility of the client. This report must not be used by the client to claim product certification, approval, or endorsement by NVLAP, NIST or any agency of the federal government. Non-friable organically bound materials present a problem matrix and therefore EMSL recommends gravimetric reduction prior to analysis. Samples received in good condition unless otherwise noted. Estimated accuracy, precision and uncertainty data available upon request. Unless requested by the client, building materials manufactured with multiple layers (i.e. linoleum, wallboard, etc.) are reported as a single sample. Reporting limit is 1% Samples analyzed by EMSL Analytical, Inc. New York, NY AIHA-LAP, LLC--IHLAP Accredited #102581, NVLAP Lab Code 101048-9, NYS ELAP 11506, NJ NY022, CT PH-0170, MA AA000170



Attn:	Cardno ATC 290 Roberts Street Suite 301	Phone: Fax: Received: Analysis Date: Collected:	(860) 282-9924 (860) 282-9826 11/04/14 10:03 AM 11/7/2014 10/30/2014
	East Hartford, CT 06108	Collected.	10/30/2014

Project: 61.22573.0020 20069/ CT-DPW/ NURSES HOME/ SHORE RD./ WATERFORD, CT

# Test Report: Asbestos Analysis of Bulk Materials via EPA 600/R-93/116 Method using Polarized Light Microscopy

				Non-As	<u>Asbestos</u>	
Sample	Description	Appearance	%	Fibrous	% Non-Fibrous	% Type
103014-2A		Gray/White	<1%	Cellulose	50% Quartz	None Detected
031442544-0008	PLASTER/ BASE	Non-Fibrous	1%	Hair	35% Gypsum	
		Homogeneous			9% Ca Carbonate	
					5% Non-fibrous (other)	
103014-2B	111 - WALL	Gray/White	<1%	Hair	55% Quartz	None Detected
031442544-0009	PLASTER/ BASE	Non-Fibrous			35% Gypsum	
		Homogeneous			5% Ca Carbonate	
					5% Non-fibrous (other)	
103014-2C	CORRIDOR 134 -	Gray/White	<1%	Cellulose	55% Quartz	None Detected
031442544-0010	WALL PLASTER/ BASE	Non-Fibrous <1% Homogeneous	<1%	Hair	35% Gypsum	
				5% Ca Carbonate		
					5% Non-fibrous (other)	
103014-2D	207 - WALL	Gray			55% Quartz	None Detected
031442544-0011	PLASTER/ BASE	Non-Fibrous			30% Gypsum	
		Homogeneous			5% Ca Carbonate	
					10% Non-fibrous (other)	
103014-2E	213 - WALL	Gray	<1%	Hair	55% Quartz	None Detected
031442544-0012	PLASTER/ BASE	Non-Fibrous			35% Gypsum	
		Homogeneous			5% Ca Carbonate	
					5% Non-fibrous (other)	
103014-2F	316A - WALL	Gray/White	<1%	Hair	55% Quartz	None Detected
031442544-0013	PLASTER/ BASE	Non-Fibrous			35% Gypsum	
		Homogeneous			5% Ca Carbonate	
					5% Non-fibrous (other)	

EMSL maintains liability limited to cost of analysis. This report relates only to the samples reported and may not be reproduced, except in full, without written approval by EMSL. EMSL bears no responsibility for sample collection activities or analytical method limitations. Interpretation and use of test results are the responsibility of the client. This report must not be used by the client to claim product certification, approval, or endorsement by NVLAP, NIST or any agency of the federal government. Non-friable organically bound materials present a problem matrix and therefore EMSL recommends gravimetric reduction prior to analysis. Samples received in good condition unless otherwise noted. Estimated accuracy, precision and uncertainty data available upon request. Unless requested by the client, building materials manufactured with multiple layers (i.e. linoleum, wallboard, etc.) are reported as a single sample. Reporting limit is 1% Samples analyzed by EMSL Analytical, Inc. New York, NY AIHA-LAP, LLC--IHLAP Accredited #102581, NVLAP Lab Code 101048-9, NYS ELAP 11506, NJ NY022, CT PH-0170, MA AA000170



(212) 290-0051 / (212) 290-0058 manhattanlab@emsl.com EMSL Order: 031442544 CustomerID: ATCE54 CustomerPO: 14-061-0001A ProjectID:

Attn:         Ed Fennell         Phone:         (860) 282-           Cardno ATC         Fax:         (860) 282-           290 Roberts Street         Received:         11/04/14           Suite 301         Analysis Date:         11/7/2014           East Hartford, CT 06108         Collected:         10/30/201	-9826 10:03 AM
---	-------------------

Project: 61.22573.0020 20069/ CT-DPW/ NURSES HOME/ SHORE RD./ WATERFORD, CT

# Test Report: Asbestos Analysis of Bulk Materials via EPA 600/R-93/116 Method using **Polarized Light Microscopy**

				Non-As	<u>bestos</u>	Asbestos
Sample	Description	Appearance	%	Fibrous	% Non-Fibrous	% Type
103014-2G	323 - WALL	Gray	4%	Hair	40% Quartz	None Detected
031442544-0014	PLASTER/ BASE	Non-Fibrous			3% Mica	
		Homogeneous			53% Non-fibrous (other)	
103014-3A	119 - CEILING	White			75% Gypsum	None Detected
031442544-0015	PLASTER/ SKIM	Non-Fibrous			10% Ca Carbonate	
		Heterogeneous			15% Non-fibrous (other)	
103014-3B	111 - CEILING	White			85% Gypsum	None Detected
031442544-0016	PLASTER/ SKIM	Non-Fibrous			5% Ca Carbonate	
		Homogeneous			10% Non-fibrous (other)	
103014-3C	CORRIDOR 134 -	Tan/White			80% Gypsum	None Detected
031442544-0017	CEILING PLASTER/ SKIM	Non-Fibrous			5% Ca Carbonate	
		Heterogeneous			15% Non-fibrous (other)	
103014-3D	207 - CEILING	White			80% Gypsum	None Detected
031442544-0018	PLASTER/ SKIM	Non-Fibrous			10% Ca Carbonate	
		Heterogeneous			10% Non-fibrous (other)	
103014-3E	213 - CEILING	Tan/White			70% Gypsum	None Detected
031442544-0019	PLASTER/ SKIM	Non-Fibrous			15% Ca Carbonate	
		Heterogeneous			15% Non-fibrous (other)	
103014-3F	316A - CEILING	Tan/White			80% Gypsum	None Detected
031442544-0020	PLASTER/ SKIM	Non-Fibrous			5% Ca Carbonate	
		Heterogeneous			15% Non-fibrous (other)	

EMSL maintains liability limited to cost of analysis. This report relates only to the samples reported and may not be reproduced, except in full, without written approval by EMSL, EMSL bears no responsibility for sample collection activities or analytical method limitations. Interpretation and use of test results are the responsibility of the client. This report must not be used by the client to claim product certification, approval, or endorsement by NVLAP, NIST or any agency of the federal government. Non-friable organically bound materials present a problem matrix and therefore EMSL recommends gravimetric reduction prior to analysis. Samples received in good condition unless otherwise noted. Estimated accuracy, precision and uncertainty data available upon request. Unless requested by the client, building materials manufactured with multiple layers (i.e. linoleum, wallboard, etc.) are reported as a single sample. Reporting limit is 1% Samples analyzed by EMSL Analytical, Inc. New York, NY AIHA-LAP, LLC--IHLAP Accredited #102581, NVLAP Lab Code 101048-9, NYS ELAP 11506, NJ NY022, CT PH-0170, MA AA000170



Attn: Ed Fennell Cardno ATC 290 Roberts Street Suite 301 East Hartford, CT 06108	Phone:       (860) 282-9924         Fax:       (860) 282-9826         Received:       11/04/14 10:03 AM         Analysis Date:       11/7/2014         Collected:       10/30/2014	
--	--	--

Project: 61.22573.0020 20069/ CT-DPW/ NURSES HOME/ SHORE RD./ WATERFORD, CT

# Test Report: Asbestos Analysis of Bulk Materials via EPA 600/R-93/116 Method using Polarized Light Microscopy

				Non-As	bestos	Asbestos
Sample	Description	Appearance	%	Fibrous	% Non-Fibrous	% Type
103014-3G	323 - CEILING	White			55% Ca Carbonate	None Detected
031442544-0021	PLASTER/ SKIM	Non-Fibrous Heterogeneous			45% Non-fibrous (other)	
			Inseparab	e paint / coating layer	included in analysis	
103014-4A	119 - CEILING	Gray	<1%	Hair	55% Quartz	None Detected
031442544-0022	PLASTER/ BASE	Non-Fibrous			35% Gypsum	
		Homogeneous			5% Ca Carbonate	
					5% Non-fibrous (other)	
103014-4B	111 - CEILING	Gray			60% Quartz	None Detected
031442544-0023	PLASTER/ BASE				30% Gypsum	
001442044-0020		Homogeneous			5% Ca Carbonate	
					5% Non-fibrous (other)	
103014-4C	CORRIDOR 134 -	Gray/White			45% Quartz	None Detected
031442544-0024	CEILING	Non-Fibrous			40% Gypsum	
001442044-0024	PLASTER/ BASE	Homogeneous			5% Ca Carbonate	
					10% Non-fibrous (other)	
103014-4D	207 - CEILING	Gray			55% Quartz	None Detected
031442544-0025	PLASTER/ BASE	Non-Fibrous			30% Gypsum	
		Homogeneous			5% Ca Carbonate	
					10% Non-fibrous (other)	
103014-4E	213 - CEILING	Gray	<1%	Hair	55% Quartz	None Detected
031442544-0026	PLASTER/ BASE	Non-Fibrous			30% Gypsum	
		Homogeneous			5% Ca Carbonate	
					10% Non-fibrous (other)	

EMSL maintains liability limited to cost of analysis. This report relates only to the samples reported and may not be reproduced, except in full, without written approval by EMSL. EMSL bears no responsibility for sample collection activities or analytical method limitations. Interpretation and use of test results are the responsibility of the client. This report must not be used by the client to claim product certification, approval, or endorsement by NVLAP, NIST or any agency of the federal government. Non-friable organically bound materials present a problem matrix and therefore EMSL recommends gravimetric reduction prior to analysis. Samples received in good condition unless otherwise noted. Estimated accuracy, precision and uncertainty data available upon request. Unless requested by the client, building materials manufactured with multiple layers (i.e. linoleum, wallboard, etc.) are reported as a single sample. Reporting limit is 1% Samples analyzed by EMSL Analytical, Inc. New York, NY AIHA-LAP, LLC--IHLAP Accredited #102581, NVLAP Lab Code 101048-9, NYS ELAP 11506, NJ NY022, CT PH-0170, MA AA000170



Attn:	Ed Fennell Cardno ATC 290 Roberts Street Suite 301	Phone: Fax: Received: Analysis Date: Collected:	(860) 282-9924 (860) 282-9826 11/04/14 10:03 AM 11/7/2014 10/30/2014
	East Hartford, CT 06108	Collected:	10/30/2014

Project: 61.22573.0020 20069/ CT-DPW/ NURSES HOME/ SHORE RD./ WATERFORD, CT

# Test Report: Asbestos Analysis of Bulk Materials via EPA 600/R-93/116 Method using Polarized Light Microscopy

			Non-Asbestos			<u>Asbestos</u>	
Sample	Description	Appearance	%	Fibrous	% Non-Fibrous	% Type	
103014-4F	316A - CEILING	Gray	<1%	Cellulose	55% Quartz	None Detected	
031442544-0027	PLASTER/ BASE	Non-Fibrous	1%	Hair	35% Gypsum		
		Homogeneous			4% Ca Carbonate		
					5% Non-fibrous (other)		
103014-4G	323 - CEILING	Gray	3%	Hair	45% Quartz	<1% Chrysotile	
031442544-0028	PLASTER/ BASE	Non-Fibrous Homogeneous			52% Non-fibrous (other)		
103014-5A	CORRIDOR 134 -	White			3% Mica	None Detected	
031442544-0029	JOINT COMPOUND/	Non-Fibrous Heterogeneous			77% Ca Carbonate		
	WHITE				20% Non-fibrous (other)		
103014-5B	118A - JOINT	White			4% Mica	None Detected	
031442544-0030	COMPOUND/ WHITE	Non-Fibrous			48% Ca Carbonate		
	VVI II I L	Heterogeneous			48% Non-fibrous (other)		
			Inseparab	le paint / coating layer	included in analysis		
103014-5C	WORKSHOP -	White	30%	Cellulose	5% Mica	None Detected	
031442544-0031	JOINT COMPOUND/	Fibrous			55% Ca Carbonate		
	WHITE	Heterogeneous			10% Non-fibrous (other)		
			Includes i	nseparable tape.			
103014-6A	CORRIDOR 134 -	Tan/White	<1%	Glass	85% Gypsum	None Detected	
031442544-0032	GYPSUM BOARD	Fibrous	4%	Cellulose	6% Ca Carbonate		
		Heterogeneous			5% Non-fibrous (other)		
103014-6B	118A - GYPSUM	Brown/Gray	18%	Cellulose	60% Gypsum	None Detected	
031442544-0033	BOARD	Non-Fibrous Homogeneous	2%	Glass	20% Non-fibrous (other)		

EMSL maintains liability limited to cost of analysis. This report relates only to the samples reported and may not be reproduced, except in full, without written approval by EMSL. EMSL bears no responsibility for sample collection activities or analytical method limitations. Interpretation and use of test results are the responsibility of the client. This report must not be used by the client to claim product certification, approval, or endorsement by NULAP, NIST or any agency of the federal government. Non-friable organically bound materials present a problem matrix and therefore EMSL recommends gravimetric reduction prior to analysis. Samples received in good condition unless otherwise noted. Estimated accuracy, precision and uncertainty data available upon request. Unless requested by the client, building materials manufactured with multiple layers (i.e. linoleum, wallboard, etc.) are reported as a single sample. Reporting limit is 1%

Samples analyzed by EMSL Analytical, Inc. New York, NY AIHA-LAP, LLC--IHLAP Accredited #102581, NVLAP Lab Code 101048-9, NYS ELAP 11506, NJ NY022, CT PH-0170, MA AA000170



307 West 38th Street, New York, NY 10018 Phone/Fax: (212) 290-0051 / (212) 290-0058 manhattanlab@emsl.com EMSL Order: 031442544 CustomerID: ATCE54 CustomerPO: 14-061-0001A ProjectID:

Attn: Ed Fennell	Phone:	(860) 282-9924
Cardno ATC	Fax:	(860) 282-9826
290 Roberts Street	Received:	11/04/14 10:03 AM
Suite 301	Analysis Date:	11/7/2014
East Hartford, CT 06108	Collected:	10/30/2014

Project: 61.22573.0020 20069/ CT-DPW/ NURSES HOME/ SHORE RD./ WATERFORD, CT

# Test Report: Asbestos Analysis of Bulk Materials via EPA 600/R-93/116 Method using **Polarized Light Microscopy**

				Non-Asb	estos	Asbestos
Sample	Description	Appearance	%	Fibrous	% Non-Fibrous	% Type
103014-6C	WORKSHOP -	Brown/White	<1%	Glass	75% Gypsum	None Detected
031442544-0034	GYPSUM BOARD	Fibrous	12%	Cellulose	8% Ca Carbonate	
		Heterogeneous			5% Non-fibrous (other)	
103014-7A	119 - BROWN	Brown	15%	Cellulose	55% Matrix	None Detected
031442544-0035	SHEET FLOORING	Fibrous Heterogeneous			30% Non-fibrous (other)	
103014-7B	207 - BROWN	Brown	10%	Cellulose	90% Non-fibrous (other)	None Detected
031442544-0036	SHEET FLOORING	Non-Fibrous Homogeneous				
103014-8A	119 - ADHESIVE/	Tan			95% Matrix	None Detected
031442544-0037	BACKING FOR BROWN SHEET FLOORING	Non-Fibrous Homogeneous			5% Non-fibrous (other)	
103014-8B	207 - ADHESIVE/	Brown	35%	Cellulose	65% Non-fibrous (other)	None Detected
031442544-0038	BACKING FOR BROWN SHEET FLOORING	Fibrous Heterogeneous				
103014-9A	CORRIDOR 134 -	Gray/Tan			65% Ca Carbonate	None Detected
031442544-0039	12" TAN MOTTLED FT	Non-Fibrous			30% Matrix	
	MOTILEDIT	Heterogeneous			5% Non-fibrous (other)	
103014-9B	321 - 12" TAN	Gray/Tan			53% Ca Carbonate	2% Chrysotile
031442544-0040	MOTTLED FT	Non-Fibrous			35% Matrix	
		Heterogeneous			10% Non-fibrous (other)	
			Tile visibl	y different from 9A.		
103014-10A	CORRIDOR 134 -	Tan/Beige			8% Ca Carbonate	None Detected
031442544-0041	YELLOW MASTIC FOR 12"	Non-Fibrous			85% Matrix	
	TAN MOTTLED	Heterogeneous			7% Non-fibrous (other)	

EMSL maintains liability limited to cost of analysis. This report relates only to the samples reported and may not be reproduced, except in full, without written approval by EMSL, EMSL bears no responsibility for sample collection activities or analytical method limitations. Interpretation and use of test results are the responsibility of the client. This report must not be used by the client to claim product certification, approval, or endorsement by NVLAP, NIST or any agency of the federal government. Non-friable organically bound materials present a problem matrix and therefore EMSL recommends gravimetric reduction prior to analysis. Samples received in good condition unless otherwise noted. Estimated accuracy, precision and uncertainty data available upon request. Unless requested by the client, building materials manufactured with multiple layers (i.e. linoleum, wallboard, etc.) are reported as a single sample. Reporting limit is 1%

Samples analyzed by EMSL Analytical, Inc. New York, NY AIHA-LAP, LLC--IHLAP Accredited #102581, NVLAP Lab Code 101048-9, NYS ELAP 11506, NJ NY022, CT PH-0170, MA AA000170



(212) 290-0051 / (212) 290-0058 manhattanlab@emsl.com EMSL Order: 031442544 CustomerID: ATCE54 CustomerPO: 14-061-0001A ProjectID:

Attn: Ed Fennell Cardno ATC 290 Roberts Street Suite 301 East Hartford, CT 06108	Phone:       (860) 282-9924         Fax:       (860) 282-9826         Received:       11/04/14 10:03 AM         Analysis Date:       11/7/2014         Collected:       10/30/2014	
--	--	--

Project: 61.22573.0020 20069/ CT-DPW/ NURSES HOME/ SHORE RD./ WATERFORD, CT

# Test Report: Asbestos Analysis of Bulk Materials via EPA 600/R-93/116 Method using **Polarized Light Microscopy**

				Non-As	Asbestos	
Sample	Description	Appearance	%	Fibrous	% Non-Fibrous	% Type
103014-10B	321 - YELLOW	Brown/Beige			88% Matrix	None Detected
031442544-0042	MASTIC FOR 12" TAN MOTTLED FT	Non-Fibrous Heterogeneous			12% Non-fibrous (other)	
103014-11A	119 - GRAY	Brown/Various/Gr	10%	Synthetic	55% Matrix	None Detected
	CABINET TOP/ SHEET	een	30%	Cellulose	5% Non-fibrous (other)	
031442544-0043	FLOORING	Fibrous Heterogeneous				
103014-11B	119 - GRAY	Brown/Gray/White	5%	Synthetic	15% Ca Carbonate	None Detected
031442544-0044	CABINET TOP/ SHEET FLOORING	Fibrous Heterogeneous	40%	Cellulose	40% Non-fibrous (other)	
103014-12A	119 - ADHESIVE/	Brown			95% Matrix	None Detected
031442544-0045	BACKING FOR	Non-Fibrous			5% Non-fibrous (other)	
	GRAY CABINET TOP/ SHEET FLOORING	Homogeneous				
103014-12B	119 - ADHESIVE/	Brown	3%	Cellulose	97% Non-fibrous (other)	None Detected
031442544-0046	BACKING FOR GRAY CABINET TOP/ SHEET FLOORING	Non-Fibrous Homogeneous				
103014-13A	119 - BLACK	Black	65%	Cellulose	33% Matrix	None Detected
031442544-0047	PAPER UNDER CABINET TOP	Fibrous Homogeneous			2% Non-fibrous (other)	
103014-13B	119 - BLACK	Black	60%	Cellulose	40% Non-fibrous (other)	None Detected
031442544-0048	PAPER UNDER CABINET TOP	Fibrous Heterogeneous				
103014-14A	119 - ADHESIVE/	Brown			95% Matrix	None Detected
031442544-0049	BACKING FOR BLACK PAPER UNDER	Non-Fibrous Homogeneous			5% Non-fibrous (other)	
	CABINET TOP					

EMSL maintains liability limited to cost of analysis. This report relates only to the samples reported and may not be reproduced, except in full, without written approval by EMSL, EMSL bears no responsibility for sample collection activities or analytical method limitations. Interpretation and use of test results are the responsibility of the client. This report must not be used by the client to claim product certification, approval, or endorsement by NVLAP, NIST or any agency of the federal government. Non-friable organically bound materials present a problem matrix and therefore EMSL recommends gravimetric reduction prior to analysis. Samples received in good condition unless otherwise noted. Estimated accuracy, precision and uncertainty data available upon request. Unless requested by the client, building materials manufactured with multiple layers (i.e. linoleum, wallboard, etc.) are reported as a single sample. Reporting limit is 1%

Samples analyzed by EMSL Analytical, Inc. New York, NY AIHA-LAP, LLC--IHLAP Accredited #102581, NVLAP Lab Code 101048-9, NYS ELAP 11506, NJ NY022, CT PH-0170, MA AA000170



Attn:	Ed Fennell	Phone:	(860) 282-9924
	Cardno ATC	Fax:	(860) 282-9826
	290 Roberts Street	Received:	11/04/14 10:03 AM
	Suite 301	Analysis Date:	11/7/2014
	East Hartford, CT 06108	Collected:	10/30/2014

Project: 61.22573.0020 20069/ CT-DPW/ NURSES HOME/ SHORE RD./ WATERFORD, CT

# Test Report: Asbestos Analysis of Bulk Materials via EPA 600/R-93/116 Method using **Polarized Light Microscopy**

				Non-Ast	Asbestos	
Sample	Description	Appearance	%	Fibrous	% Non-Fibrous	% Type
103014-14B	119 - ADHESIVE/	Brown	15%	Cellulose	85% Non-fibrous (other)	None Detected
031442544-0050	BACKING FOR BLACK PAPER UNDER CABINET TOP	Non-Fibrous Homogeneous				
103014-15A	111 - DAMP-	Black			25% Quartz	None Detected
031442544-0051	PROOFING ON BRICK	Non-Fibrous			60% Matrix	
	BRICK	Homogeneous			15% Non-fibrous (other)	
103014-15B	213 - DAMP-	Black	2%	Cellulose	4% Ca Carbonate	None Detected
031442544-0052	PROOFING ON BRICK	Non-Fibrous Homogeneous			94% Non-fibrous (other)	
103014-16A	CORRIDOR 134 -	Gray/White	20%	Min. Wool	15% Perlite	None Detected
031442544-0053	2'X2' WHITE PINHOLE- FISSURED SCT	Fibrous Heterogeneous	50%	Cellulose	15% Non-fibrous (other)	
103014-16B	CORRIDOR 233 -	Tan	55%	Cellulose	15% Perlite	None Detected
031442544-0054	2'X2' WHITE PINHOLE- FISSURED SCT	Fibrous Homogeneous	10%	Min. Wool	20% Non-fibrous (other)	
103014-17A	CORRIDOR 134 -	Tan/White	70%	Cellulose	30% Non-fibrous (other)	None Detected
031442544-0055	2'X2' WHITE CT	Fibrous Heterogeneous				
103014-17B	CORRIDOR 233 -	Tan/White	85%	Cellulose	15% Non-fibrous (other)	None Detected
031442544-0056	2'X2' WHITE CT	Fibrous Homogeneous				
103014-18A	131 - FIRE DOOR	White	45%	Cellulose	45% Non-fibrous (other)	None Detected
031442544-0057	INSULATION	Fibrous Homogeneous			10% Vermiculite	

EMSL maintains liability limited to cost of analysis. This report relates only to the samples reported and may not be reproduced, except in full, without written approval by EMSL, EMSL bears no responsibility for sample collection activities or analytical method limitations. Interpretation and use of test results are the responsibility of the client. This report must not be used by the client to claim product certification, approval, or endorsement by NVLAP, NIST or any agency of the federal government. Non-friable organically bound materials present a problem matrix and therefore EMSL recommends gravimetric reduction prior to analysis. Samples received in good condition unless otherwise noted. Estimated accuracy, precision and uncertainty data available upon request. Unless requested by the client, building materials manufactured with multiple layers (i.e. linoleum, wallboard, etc.) are reported as a single sample. Reporting limit is 1% Samples analyzed by EMSL Analytical, Inc. New York, NY AIHA-LAP, LLC--IHLAP Accredited #102581, NVLAP Lab Code 101048-9, NYS ELAP 11506, NJ NY022, CT PH-0170, MA AA000170



(212) 290-0051 / (212) 290-0058 manhattanlab@emsl.com EMSL Order: 031442544 CustomerID: ATCE54 CustomerPO: 14-061-0001A ProjectID:

Attn:	Ed Fennell	Phone:	(860) 282-9924
	Cardno ATC	Fax:	(860) 282-9826
	290 Roberts Street	Received:	11/04/14 10:03 AM
	Suite 301	Analysis Date:	11/7/2014
	East Hartford, CT 06108	Collected:	10/30/2014

Project: 61.22573.0020 20069/ CT-DPW/ NURSES HOME/ SHORE RD./ WATERFORD, CT

# Test Report: Asbestos Analysis of Bulk Materials via EPA 600/R-93/116 Method using **Polarized Light Microscopy**

				Non-Asl	Asbestos		
Sample	Description	Appearance	%	Fibrous	% Non-Fibrous	% Type	
103014-18B	102 - FIRE DOOR	White	35%	Cellulose	53% Non-fibrous (other)	None Detected	
031442544-0058	INSULATION	Fibrous Homogeneous			12% Vermiculite		
103014-19A	126 - SETTING	Gray			60% Quartz	None Detected	
031442544-0059	COMPOUND FOR 2"	Non-Fibrous			25% Ca Carbonate		
	CERAMIC FT/ GRAY	Homogeneous			15% Non-fibrous (other)		
103014-19B	229 - SETTING	Gray			60% Quartz	None Detected	
031442544-0060	COMPOUND FOR 2"	Non-Fibrous			20% Ca Carbonate		
	CERAMIC FT/ GRAY	Homogeneous			20% Non-fibrous (other)		
103014-20A	126 - GROUT	Gray			65% Quartz	None Detected	
031442544-0061	FOR 2" CERAMIC FT	Non-Fibrous			15% Ca Carbonate		
	CERAMIC FT	Homogeneous		20% Non-fibrous (other)			
103014-20B	229 - GROUT	Brown	2%	Cellulose	35% Quartz	None Detected	
031442544-0062	FOR 2"	Non-Fibrous			24% Ca Carbonate		
	CERAMIC FT	Homogeneous			39% Non-fibrous (other)		
103014-21A	124/ BATH -	Brown/Yellow			90% Matrix	None Detected	
031442544-0063	SETTING COMPOUND FOR 4" CERAMIC WALL TILE/ YELLOW	Non-Fibrous Homogeneous			10% Non-fibrous (other)		
103014-21B	116/ BATH -	Brown	2%	Cellulose	98% Non-fibrous (other)	None Detected	
031442544-0064	SETTING COMPOUND FOR 4" CERAMIC WALL TILE/ YELLOW	Non-Fibrous Homogeneous					

EMSL maintains liability limited to cost of analysis. This report relates only to the samples reported and may not be reproduced, except in full, without written approval by EMSL, EMSL bears no responsibility for sample collection activities or analytical method limitations. Interpretation and use of test results are the responsibility of the client. This report must not be used by the client to claim product certification, approval, or endorsement by NVLAP, NIST or any agency of the federal government. Non-friable organically bound materials present a problem matrix and therefore EMSL recommends gravimetric reduction prior to analysis. Samples received in good condition unless otherwise noted. Estimated accuracy, precision and uncertainty data available upon request. Unless requested by the client, building materials manufactured with multiple layers (i.e. linoleum, wallboard, etc.) are reported as a single sample. Reporting limit is 1% Samples analyzed by EMSL Analytical, Inc. New York, NY AIHA-LAP, LLC--IHLAP Accredited #102581, NVLAP Lab Code 101048-9, NYS ELAP 11506, NJ NY022, CT PH-0170, MA AA000170



Project: 61.22573.0020 20069/ CT-DPW/ NURSES HOME/ SHORE RD./ WATERFORD, CT

EMSL Order: 031442544 CustomerID: ATCE54 CustomerPO: 14-061-0001A ProjectID:

Attn:	Ed Fennell	Phone:	(860) 282-9924
	Cardno ATC	Fax:	(860) 282-9826
	290 Roberts Street	Received:	11/04/14 10:03 AM
	Suite 301	Analysis Date:	11/7/2014
	East Hartford, CT 06108	Collected:	10/30/2014

# Test Report: Asbestos Analysis of Bulk Materials via EPA 600/R-93/116 Method using Polarized Light Microscopy

				Non-As	<u>bestos</u>	<u>Asbestos</u>	
Sample	Description	Appearance	%	Fibrous	% Non-Fibrous	% Type	
103014-22A	124/ BATH -	White			85% Ca Carbonate	None Detected	
031442544-0065	GROUT FOR/ SETTING COMPOUND FOR 4" CERAMIC WALL TILE/ YELLOW	Non-Fibrous Homogeneous			15% Non-fibrous (other)		
103014-22B	116/ BATH -	White			55% Ca Carbonate	None Detected	
031442544-0066	GROUT FOR/ SETTING COMPOUND FOR 4" CERAMIC WALL TILE/ YELLOW	Non-Fibrous Homogeneous			45% Non-fibrous (other)		
103014-23A	116/ KITCHEN -	Gray/White			58% Ca Carbonate	12% Chrysotile	
031442544-0067	WHITE SINK UNDERCOATING	Non-Fibrous Homogeneous			30% Non-fibrous (other)		
103014-23B	116/ KITCHEN -					Stop Positive (Not Analyzed)	
031442544-0068	WHITE SINK UNDERCOATING						
103014-24A	116/ BATH - VINYL WALL	Brown/White/Gree	94%	Cellulose	6% Non-fibrous (other)	None Detected	
031442544-0069	PANEL	Fibrous Heterogeneous					
103014-24B	116/ BATH -	Brown	98%	Cellulose	2% Non-fibrous (other)	None Detected	
031442544-0070	VINYL WALL PANEL	Fibrous Homogeneous					
103014-25A	116/ BATH -	Yellow			35% Ca Carbonate	None Detected	
031442544-0071	ADHESIVE FOR VINYL WALL	Non-Fibrous			50% Matrix		
	PANEL	Homogeneous			15% Non-fibrous (other)		

EMSL maintains liability limited to cost of analysis. This report relates only to the samples reported and may not be reproduced, except in full, without written approval by EMSL. EMSL bears no responsibility for sample collection activities or analytical method limitations. Interpretation and use of test results are the responsibility of the client. This report must not be used by the client to claim product certification, approval, or endorsement by NVLAP, NIST or any agency of the federal government. Non-friable organically bound materials present a problem matrix and therefore EMSL recommends gravimetric reduction prior to analysis. Samples received in good condition unless otherwise noted. Estimated accuracy, precision and uncertainty data available upon request. Unless requested by the client, building materials manufactured with multiple layers (i.e. linoleum, wallboard, etc.) are reported as a single sample. Reporting limit is 1% Samples analyzed by EMSL Analytical, Inc. New York, NY AIHA-LAP, LLC--IHLAP Accredited #102581, NVLAP Lab Code 101048-9, NYS ELAP 11506, NJ NY022, CT PH-0170, MA AA000170



Attn:	Ed Fennell	Phone:	(860) 282-9924
	Cardno ATC	Fax:	(860) 282-9826
	290 Roberts Street	Received:	11/04/14 10:03 AM
	Suite 301	Analysis Date:	11/7/2014
	East Hartford, CT 06108	Collected:	10/30/2014

Project: 61.22573.0020 20069/ CT-DPW/ NURSES HOME/ SHORE RD./ WATERFORD, CT

### Test Report: Asbestos Analysis of Bulk Materials via EPA 600/R-93/116 Method using Polarized Light Microscopy

				Non-Asbes	stos	Asbestos	
Sample	Description	Appearance	%	Fibrous	% Non-Fibrous	% Type	
103014-25B	116/ BATH -	Yellow			45% Ca Carbonate	None Detected	
031442544-0072	ADHESIVE FOR VINYL WALL	Non-Fibrous			50% Matrix		
	PANEL	Homogeneous			5% Non-fibrous (other)		
103014-26A	116/ KITCHEN -	Gray/Tan			85% Ca Carbonate	None Detected	
031442544-0073	EXTERIOR WINDOW GLAZING	Non-Fibrous Homogeneous			15% Non-fibrous (other)		
103014-26B	206 - EXTERIOR	Gray/White	2%	Fibrous (other)	40% Ca Carbonate	None Detected	
031442544-0074	WINDOW GLAZING	Non-Fibrous Homogeneous			58% Non-fibrous (other)		
			TEM reco	mmended			
103014-27A	118A - WALL	Gray/White	<1%	Hair	55% Quartz	None Detected	
031442544-0075	PLASTER/ SCRATCH COAT	Non-Fibrous			35% Gypsum		
	CONTONICOAL	Homogeneous			5% Ca Carbonate		
					5% Non-fibrous (other)		
103014-27B	111 - WALL	Gray/White	<1%	Hair	50% Quartz	None Detected	
031442544-0076	PLASTER/ SCRATCH COAT	Non-Fibrous			35% Gypsum		
	SCRATCH COAT	Homogeneous			10% Ca Carbonate		
					5% Non-fibrous (other)		
103014-27C	CORRIDOR 134 -	Gray/White	1%	Cellulose	55% Quartz	None Detected	
031442544-0077	WALL PLASTER/	Non-Fibrous	<1%	Hair	30% Gypsum		
	SCRATCH COAT	Homogeneous			4% Ca Carbonate		
					10% Non-fibrous (other)		
103014-27D	207 - WALL	White/Rust	<1%	Hair	50% Quartz	None Detected	
031442544-0078	PLASTER/	Non-Fibrous			35% Gypsum		
	SCRATCH COAT	Heterogeneous			10% Ca Carbonate		
					5% Non-fibrous (other)		

EMSL maintains liability limited to cost of analysis. This report relates only to the samples reported and may not be reproduced, except in full, without written approval by EMSL. EMSL bears no responsibility for sample collection activities or analytical method limitations. Interpretation and use of test results are the responsibility of the client. This report must not be used by the client to claim product certification, approval, or endorsement by NVLAP, NIST or any agency of the federal government. Non-friable organically bound materials present a problem matrix and therefore EMSL recommends gravimetric reduction prior to analysis. Samples received in good condition unless otherwise noted. Estimated accuracy, precision and uncertainty data available upon request. Unless requested by the client, building materials manufactured with multiple layers (i.e. linoleum, wallboard, etc.) are reported as a single sample. Reporting limit is 1%

Samples analyzed by EMSL Analytical, Inc. New York, NY AIHA-LAP, LLC--IHLAP Accredited #102581, NVLAP Lab Code 101048-9, NYS ELAP 11506, NJ NY022, CT PH-0170, MA AA000170



Project: 61.22573.0020 20069/ CT-DPW/ NURSES HOME/ SHORE RD./ WATERFORD, CT

EMSL Order: 031442544 CustomerID: ATCE54 CustomerPO: 14-061-0001A ProjectID:

Ed Fennell	Phone:	(860) 282-9924
Cardno ATC	Fax:	(860) 282-9826
290 Roberts Street	Received:	11/04/14 10:03 AM
Suite 301	Analysis Date:	11/7/2014
East Hartford, CT 06108	Collected:	10/30/2014

# Test Report: Asbestos Analysis of Bulk Materials via EPA 600/R-93/116 Method using Polarized Light Microscopy

				Non-As	<u>Asbestos</u>	
Sample	Description	Appearance	%	Fibrous	% Non-Fibrous	% Type
103014-27E	213 - WALL	White	<1%	Hair	55% Quartz	None Detected
031442544-0079	PLASTER/ SCRATCH COAT	Non-Fibrous			30% Gypsum	
	SCRATCH COAT	Homogeneous			5% Ca Carbonate	
					10% Non-fibrous (other)	
103014-27F	316A - WALL	White	<1%	Hair	60% Quartz	None Detected
031442544-0080	PLASTER/ SCRATCH COAT	Non-Fibrous			30% Gypsum	
	SCRATCH COAT	Homogeneous			5% Ca Carbonate	
					5% Non-fibrous (other)	
103014-27G	323 - WALL	Tan/White	4%	Cellulose	44% Quartz	None Detected
031442544-0081	PLASTER/ SCRATCH COAT	Non-Fibrous Homogeneous	3%	Hair	49% Non-fibrous (other)	
103014-28A	207 -	Gray/Rust			20% Ca Carbonate	45% Chrysotile
031442544-0082	CORRIGATED	Fibrous			35% Non-fibrous (other)	-
007712077 0002	PIPE INSULATION	Heterogeneous				
103014-28B	WORKSHOP -					Stop Positive (Not Analyzed)
031442544-0083	CORRIGATED PIPE					
	INSULATION					
103014-29A	CORRIDOR 233 -	Brown/Gray/White			65% Ca Carbonate	None Detected
031442544-0084	12" GRAY MOTTLED FT	Non-Fibrous			30% Matrix	
	WOTTLEDFT	Heterogeneous			5% Non-fibrous (other)	
103014-29B	CORRIDOR 233 -	Gray/White			25% Ca Carbonate	None Detected
031442544-0085	12" GRAY MOTTLED FT	Non-Fibrous			75% Non-fibrous (other)	
	MUTTLEDFI	Homogeneous				

EMSL maintains liability limited to cost of analysis. This report relates only to the samples reported and may not be reproduced, except in full, without written approval by EMSL. EMSL bears no responsibility for sample collection activities or analytical method limitations. Interpretation and use of test results are the responsibility of the client. This report must not be used by the client to claim product certification, approval, or endorsement by NVLAP, NIST or any agency of the federal government. Non-friable organically bound materials present a problem matrix and therefore EMSL recommends gravimetric reduction prior to analysis. Samples received in good condition unless otherwise noted. Estimated accuracy, precision and uncertainty data available upon request. Unless requested by the client, building materials manufactured with multiple layers (i.e. linoleum, wallboard, etc.) are reported as a single sample. Reporting limit is 1% Samples analyzed by EMSL Analytical, Inc. New York, NY AIHA-LAP, LLC--IHLAP Accredited #102581, NVLAP Lab Code 101048-9, NYS ELAP 11506, NJ NY022, CT PH-0170, MA AA000170



EMSL Order: CustomerID: CustomerPO: ProjectID:

Attn:	Cardno ATC 290 Roberts Street Suite 301	Phone: Fax: Received: Analysis Date: Collected:	(860) 282-9924 (860) 282-9826 11/04/14 10:03 AM 11/7/2014 10/30/2014
	East Hartford, CT 06108	Collected.	10/30/2014

Project: 61.22573.0020 20069/ CT-DPW/ NURSES HOME/ SHORE RD./ WATERFORD, CT

# Test Report: Asbestos Analysis of Bulk Materials via EPA 600/R-93/116 Method using Polarized Light Microscopy

				Non-As	<u>pestos</u>	<u>A</u>	<u>sbestos</u>
Sample	Description	Appearance	%	Fibrous	% Non-Fibrous	%	Туре
103014-30A	CORRIDOR 233 -	Tan/Yellow			35% Ca Carbonate		None Detected
031442544-0086	YELLOW MASTIC	Non-ribrous			55% Matrix		
		Homogeneous			10% Non-fibrous (other)		
103014-30B	CORRIDOR 233 -	Brown	2%	Cellulose	98% Non-fibrous (other)		None Detected
031442544-0087	YELLOW MASTIC	Non-Fibrous Homogeneous					
103014-31A	206 - 12" GRAY	Brown/Tan			60% Ca Carbonate	<1%	Chrysotile
031442544-0088	STREAK FT	Non-Fibrous			35% Matrix		
		Heterogeneous			5% Non-fibrous (other)		
103014-31B	206 - 12" GRAY	Brown/Tan			60% Ca Carbonate	<1%	Chrysotile
031442544-0089	STREAK FT	Non-Fibrous			35% Matrix		
		Heterogeneous			5% Non-fibrous (other)		
103014-32A	206 - YELLOW	Brown			5% Ca Carbonate		None Detected
031442544-0090	MASTIC FOR 12" GRAY STREAK	Non-Fibrous			90% Matrix		
	FT	Homogeneous			5% Non-fibrous (other)		
103014-32B	206 - YELLOW	Brown/Clear	3%	Cellulose	22% Ca Carbonate		None Detected
031442544-0091	MASTIC FOR 12" GRAY STREAK	Non-Fibrous			55% Matrix		
	FT	Homogeneous			20% Non-fibrous (other)		
103014-33A	206 - BLACK	Black			78% Matrix	12%	Chrysotile
031442544-0092	SINK UNDERCOATING	Non-Fibrous Homogeneous			10% Non-fibrous (other)		
103014-33B	108 - BLACK SINK					Stop	Positive (Not Analyzed)
031442544-0093	UNDERCOATING						

EMSL maintains liability limited to cost of analysis. This report relates only to the samples reported and may not be reproduced, except in full, without written approval by EMSL. EMSL bears no responsibility for sample collection activities or analytical method limitations. Interpretation and use of test results are the responsibility of the client. This report must not be used by the client to claim product certification, approval, or endorsement by NVLAP, NIST or any agency of the federal government. Non-friable organically bound materials present a problem matrix and therefore EMSL recommends gravimetric reduction prior to analysis. Samples received in good condition unless otherwise noted. Estimated accuracy, precision and uncertainty data available upon request. Unless requested by the client, building materials manufactured with multiple layers (i.e. linoleum, wallboard, etc.) are reported as a single sample. Reporting limit is 1% Samples analyzed by EMSL Analytical, Inc. New York, NY AIHA-LAP, LLC--IHLAP Accredited #102581, NVLAP Lab Code 101048-9, NYS ELAP 11506, NJ NY022, CT PH-0170, MA AA000170



East Hartford, CT 06108	Attn:	Cardno ATC 290 Roberts Street Suite 301	Phone: Fax: Received: Analysis Date: Collected:	(860) 282-9924 (860) 282-9826 11/04/14 10:03 AM 11/7/2014 10/30/2014
-------------------------	-------	---	---	--

Project: 61.22573.0020 20069/ CT-DPW/ NURSES HOME/ SHORE RD./ WATERFORD, CT

# Test Report: Asbestos Analysis of Bulk Materials via EPA 600/R-93/116 Method using Polarized Light Microscopy

				Non-As	bestos	Asbestos
Sample	Description	Appearance	%	Fibrous	% Non-Fibrous	% Type
103014-34A	210 - 12" WHITE	Gray/Tan			65% Ca Carbonate	None Detected
031442544-0094	FT	Non-Fibrous			30% Matrix	
		Heterogeneous			5% Non-fibrous (other)	
103014-34B	210 - 12" WHITE	White			22% Ca Carbonate	None Detected
031442544-0095	FT	Non-Fibrous Homogeneous			78% Non-fibrous (other)	
103014-35A	210 - YELLOW	Brown/Yellow	8%	Cellulose	27% Ca Carbonate	None Detected
031442544-0096	MASTIC FOR 12" WHITE FT	Non-Fibrous	<1%	Hair	55% Matrix	
		Heterogeneous			10% Non-fibrous (other)	
103014-35B	210 - YELLOW	Brown	3%	Cellulose	97% Non-fibrous (other)	None Detected
031442544-0097	MASTIC FOR 12" WHITE FT	Non-Fibrous Homogeneous				
103014-36A	226 - YELLOW	Various/Blue/Yello			45% Quartz	None Detected
	AND BLUE SHEET	w Non-Fibrous			45% Matrix	
031442544-0098	FLOORING	Heterogeneous			10% Non-fibrous (other)	
103014-36B	227 - YELLOW	Blue/Yellow			100% Non-fibrous (other)	None Detected
031442544-0099	AND BLUE SHEET FLOORING	Non-Fibrous Homogeneous				
103014-37A	226 - ADHESIVE/	Gray/Tan			65% Quartz	None Detected
031442544-0100	BACKING FOR YELLOW AND	Non-Fibrous			5% Ca Carbonate	
	BLUE SHEET FLOORING	Homogeneous			30% Non-fibrous (other)	
			Sample is	s mortar.		

EMSL maintains liability limited to cost of analysis. This report relates only to the samples reported and may not be reproduced, except in full, without written approval by EMSL. EMSL bears no responsibility for sample collection activities or analytical method limitations. Interpretation and use of test results are the responsibility of the client. This report must not be used by the client to claim product certification, approval, or endorsement by NVLAP, NIST or any agency of the federal government. Non-friable organically bound materials present a problem matrix and therefore EMSL recommends gravimetric reduction prior to analysis. Samples received in good condition unless otherwise noted. Estimated accuracy, precision and uncertainty data available upon request. Unless requested by the client, building materials manufactured with multiple layers (i.e. linoleum, wallboard, etc.) are reported as a single sample. Reporting limit is 1%

Samples analyzed by EMSL Analytical, Inc. New York, NY AIHA-LAP, LLC--IHLAP Accredited #102581, NVLAP Lab Code 101048-9, NYS ELAP 11506, NJ NY022, CT PH-0170, MA AA000170



Attn:	Ed Fennell Cardno ATC 290 Roberts Street Suite 301 East Hartford, CT 06108	Phone: Fax: Received: Analysis Date: Collected:	(860) 282-9924 (860) 282-9826 11/04/14 10:03 AM 11/7/2014 10/30/2014	
-------	--	---	--	--

Project: 61.22573.0020 20069/ CT-DPW/ NURSES HOME/ SHORE RD./ WATERFORD, CT

### Test Report: Asbestos Analysis of Bulk Materials via EPA 600/R-93/116 Method using Polarized Light Microscopy

				Non-As	bestos	Asbestos
Sample	Description	Appearance	%	Fibrous	% Non-Fibrous	% Type
103014-37B	227 - ADHESIVE/	Gray			40% Quartz	None Detected
031442544-0101	BACKING FOR YELLOW AND BLUE SHEET FLOORING	Non-Fibrous Homogeneous			60% Non-fibrous (other)	
			Sample is m	ortar.		
103014-38A	CORRIDOR 233 -	Gray/Blue			65% Ca Carbonate	None Detected
031442544-0102	12" LIGHT GREEN	Non-Fibrous			30% Matrix	
	MOTTLED FT	Heterogeneous			5% Non-fibrous (other)	
103014-38B	209 - 12" LIGHT	Blue			25% Ca Carbonate	None Detected
031442544-0103	GREEN MOTTLED FT	Non-Fibrous Homogeneous			75% Non-fibrous (other)	
103014-39A	CORRIDOR 233 -	Black			92% Matrix	None Detected
031442544-0104	BLACK MASTIC FOR 12" LIGHT GREEN MOTTLED FT	Non-Fibrous Homogeneous			8% Non-fibrous (other)	
103014-39B	209 - BLACK	Brown/Black	3% 0	Cellulose	97% Non-fibrous (other)	None Detected
031442544-0105	MASTIC FOR 12" LIGHT GREEN MOTTLED FT	Non-Fibrous Homogeneous				
103014-40A	211 - 12" LIGHT	Gray/Green			60% Ca Carbonate	None Detected
031442544-0106	GREEN MOTTLED FT	Non-Fibrous			35% Matrix	
	MOTILEDIT	Heterogeneous			5% Non-fibrous (other)	
103014-40B	230 - 12" LIGHT	Gray/Blue/Green			65% Ca Carbonate	None Detected
031442544-0107	GREEN MOTTLED FT	Non-Fibrous			30% Matrix	
		Heterogeneous			5% Non-fibrous (other)	

EMSL maintains liability limited to cost of analysis. This report relates only to the samples reported and may not be reproduced, except in full, without written approval by EMSL. EMSL bears no responsibility for sample collection activities or analytical method limitations. Interpretation and use of test results are the responsibility of the client. This report must not be used by the client to claim product certification, approval, or endorsement by NVLAP, NIST or any agency of the federal government. Non-friable organically bound materials present a problem matrix and therefore EMSL recommends gravimetric reduction prior to analysis. Samples received in good condition unless otherwise noted. Estimated accuracy, precision and uncertainty data available upon request. Unless requested by the client, building materials manufactured with multiple layers (i.e. linoleum, wallboard, etc.) are reported as a single sample. Reporting limit is 1% Samples analyzed by EMSL Analytical, Inc. New York, NY AIHA-LAP, LLC--IHLAP Accredited #102581, NVLAP Lab Code 101048-9, NYS ELAP 11506, NJ NY022, CT PH-0170, MA AA000170



Attn:	Cardno ATC 290 Roberts Street Suite 301	Phone: Fax: Received: Analysis Date: Collected:	(860) 282-9924 (860) 282-9826 11/04/14 10:03 AM 11/7/2014 10/30/2014
East	East Hartford, CT 06108	Concorca.	10,00,2011

Project: 61.22573.0020 20069/ CT-DPW/ NURSES HOME/ SHORE RD./ WATERFORD, CT

# Test Report: Asbestos Analysis of Bulk Materials via EPA 600/R-93/116 Method using Polarized Light Microscopy

				Non-As	bestos	Asbestos
Sample	Description	Appearance	%	Fibrous	% Non-Fibrous	% Туре
103014-41A	211 - YELLOW	Yellow	7%	Cellulose	80% Matrix	None Detected
031442544-0108	MASTIC FOR 12" LIGHT GREEN MOTTLED FT	Non-Fibrous Homogeneous			13% Non-fibrous (other)	
103014-41B	230 - YELLOW	Yellow	6%	Cellulose	9% Ca Carbonate	None Detected
031442544-0109	MASTIC FOR 12" LIGHT GREEN	Non-Fibrous	<1%	Hair	75% Matrix	
	MOTTLED FT	Homogeneous			10% Non-fibrous (other)	
103014-42A	224 - 12" RED FT	Tan/Red/Black			60% Ca Carbonate	<1% Chrysotile
031442544-0110		Non-Fibrous			35% Matrix	
		Heterogeneous			5% Non-fibrous (other)	
103014-42B	224 - 12" RED FT	Brown/Red			20% Ca Carbonate	<1% Chrysotile
031442544-0111		Non-Fibrous Homogeneous			80% Non-fibrous (other)	
103014-43A	224 - YELLOW	Tan/Yellow	3%	Cellulose	22% Ca Carbonate	None Detected
031442544-0112	MASTIC FOR 12" RED FT	Non-Fibrous			55% Matrix	
		Heterogeneous			20% Non-fibrous (other)	
103014-43B	224 - YELLOW	Gray/Yellow			5% Quartz	None Detected
031442544-0113	MASTIC FOR 12" RED FT	Non-Fibrous			10% Ca Carbonate	
	REDFI	Heterogeneous			85% Non-fibrous (other)	
103014-44A	215 - BEIGE	Gray/Tan			25% Ca Carbonate	20% Chrysotile
031442544-0114	SHEET FLOORING	Fibrous Heterogeneous			55% Non-fibrous (other)	
103014-44B	215 - BEIGE SHEET					Stop Positive (Not Analyzed)
031442544-0115	FLOORING					

EMSL maintains liability limited to cost of analysis. This report relates only to the samples reported and may not be reproduced, except in full, without written approval by EMSL. EMSL bears no responsibility for sample collection activities or analytical method limitations. Interpretation and use of test results are the responsibility of the client. This report must not be used by the client to claim product certification, approval, or endorsement by NVLAP, NIST or any agency of the federal government. Non-friable organically bound materials present a problem matrix and therefore EMSL recommends gravimetric reduction prior to analysis. Samples received in good condition unless otherwise noted. Estimated accuracy, precision and uncertainty data available upon request. Unless requested by the client, building materials manufactured with multiple layers (i.e. linoleum, wallboard, etc.) are reported as a single sample. Reporting limit is 1% Samples analyzed by EMSL Analytical, Inc. New York, NY AIHA-LAP, LLC--IHLAP Accredited #102581, NVLAP Lab Code 101048-9, NYS ELAP 11506, NJ NY022, CT PH-0170, MA AA000170



manhattanlab@emsl.com

EMSL Order: 031442544 CustomerID: ATCE54 CustomerPO: 14-061-0001A ProjectID:

Cardno ATC 290 Roberts Street	none:       (860) 282-9924         ax:       (860) 282-9826         eceived:       11/04/14 10:03 AM         nalysis Date:       11/7/2014         pllected:       10/30/2014	
----------------------------------	---	--

Project: 61.22573.0020 20069/ CT-DPW/ NURSES HOME/ SHORE RD./ WATERFORD, CT

# Test Report: Asbestos Analysis of Bulk Materials via EPA 600/R-93/116 Method using **Polarized Light Microscopy**

			Non-A	<u>sbestos</u>	Asbestos
Sample	Description	Appearance	% Fibrous	% Non-Fibrous	% Type
103014-45A	215 - ADHESIVE/	Yellow/Clear		95% Matrix	None Detected
031442544-0116	BACKING FOR BEIGE SHEET FLOORING	Non-Fibrous Homogeneous		5% Non-fibrous (other)	
103014-45B	215 - ADHESIVE/	Yellow/Clear		95% Matrix	None Detected
031442544-0117	BACKING FOR BEIGE SHEET FLOORING	Non-Fibrous Homogeneous		5% Non-fibrous (other)	
103014-46A	223 - YELLOW	Brown/White/Yello		35% Quartz	None Detected
	WITH BLACK SHEET	W		55% Matrix	
031442544-0118	FLOORING	Non-Fibrous Heterogeneous		10% Non-fibrous (other)	
103014-46B	223 - YELLOW	Tan/White/Yellow		10% Ca Carbonate	None Detected
031442544-0119	WITH BLACK SHEET FLOORING	Non-Fibrous Heterogeneous		90% Non-fibrous (other)	
103014-47A	223 - ADHESIVE/	Gray/Tan		65% Quartz	None Detected
031442544-0120	BACKING FOR YELLOW WITH	Non-Fibrous		5% Ca Carbonate	
	BLACK SHEET FLOORING	Homogeneous		30% Non-fibrous (other)	
			Sample is mortar.		
103014-47B	223 - ADHESIVE/	Gray		30% Quartz	None Detected
031442544-0121	BACKING FOR	Non-Fibrous		10% Ca Carbonate	
	YELLOW WITH BLACK SHEET FLOORING	Homogeneous		60% Non-fibrous (other)	
			Sample is mortar.		
103014-48A	CORRIDOR 233 -	Gray		80% Gypsum	None Detected
031442544-0122	WHITE FLOOR LEVELER/	Non-Fibrous		5% Ca Carbonate	
	COMPOUND	Homogeneous		15% Non-fibrous (other)	

EMSL maintains liability limited to cost of analysis. This report relates only to the samples reported and may not be reproduced, except in full, without written approval by EMSL, EMSL bears no responsibility for sample collection activities or analytical method limitations. Interpretation and use of test results are the responsibility of the client. This report must not be used by the client to claim product certification, approval, or endorsement by NVLAP, NIST or any agency of the federal government. Non-friable organically bound materials present a problem matrix and therefore EMSL recommends gravimetric reduction prior to analysis. Samples received in good condition unless otherwise noted. Estimated accuracy, precision and uncertainty data available upon request. Unless requested by the client, building materials manufactured with multiple layers (i.e. linoleum, wallboard, etc.) are reported as a single sample. Reporting limit is 1% Samples analyzed by EMSL Analytical, Inc. New York, NY AIHA-LAP, LLC--IHLAP Accredited #102581, NVLAP Lab Code 101048-9, NYS ELAP 11506, NJ NY022, CT PH-0170, MA AA000170



EMSL Order: CustomerID: CustomerPO: ProjectID:

031442544
ATCE54
14-061-0001A

Suite 30	ATC erts Street	Phone: Fax: Received: Analysis Date: Collected:	(860) 282-9924 (860) 282-9826 11/04/14 10:03 AM 11/7/2014 10/30/2014
----------	--------------------	---	--

Project: 61.22573.0020 20069/ CT-DPW/ NURSES HOME/ SHORE RD./ WATERFORD, CT

### Test Report: Asbestos Analysis of Bulk Materials via EPA 600/R-93/116 Method using **Polarized Light Microscopy**

				Non-Asbe	Asbestos	
Sample	Description	Appearance	%	Fibrous	% Non-Fibrous	% Type
103014-48B 031442544-0123	CORRIDOR 233 - WHITE FLOOR LEVELER/ COMPOUND	Tan Non-Fibrous Homogeneous			40% Gypsum 15% Ca Carbonate 45% Non-fibrous (other)	None Detected
103014-49A 031442544-0124	229 - SETTING COMPOUND FOR 4" PLASTIC WALL TILE	White Non-Fibrous Homogeneous			65% Ca Carbonate 35% Non-fibrous (other)	None Detected
103014-49B 031442544-0125	229 - SETTING COMPOUND FOR 4" PLASTIC WALL TILE	White Non-Fibrous Homogeneous	<1%	Fibrous (other)	20% Ca Carbonate 80% Non-fibrous (other)	None Detected
103014-50A 031442544-0126	229 - GROUT FOR SETTING COMPOUND FOR 4" PLASTIC WALL TILE	White Non-Fibrous Homogeneous			65% Ca Carbonate 35% Non-fibrous (other)	None Detected
103014-50B 031442544-0127	229 - GROUT FOR SETTING COMPOUND FOR 4" PLASTIC WALL TILE	White Non-Fibrous Homogeneous			75% Ca Carbonate 25% Non-fibrous (other)	None Detected
103014-51A 031442544-0128	205 - YELLOW CARPET GLUE	Tan/Blue/Yellow Fibrous Heterogeneous		Synthetic Cellulose	20% Ca Carbonate 40% Matrix 10% Non-fibrous (other)	None Detected
103014-51B 031442544-0129	204 - YELLOW CARPET GLUE	Brown Fibrous Heterogeneous	30%	Synthetic	70% Non-fibrous (other)	None Detected
103014-52A 031442544-0130	226 - PIPE FITTINGS	White Fibrous Homogeneous			45% Non-fibrous (other)	55% Chrysotile

EMSL maintains liability limited to cost of analysis. This report relates only to the samples reported and may not be reproduced, except in full, without written approval by EMSL, EMSL bears no responsibility for sample collection activities or analytical method limitations. Interpretation and use of test results are the responsibility of the client. This report must not be used by the client to claim product certification, approval, or endorsement by NVLAP, NIST or any agency of the federal government. Non-friable organically bound materials present a problem matrix and therefore EMSL recommends gravimetric reduction prior to analysis. Samples received in good condition unless otherwise noted. Estimated accuracy, precision and uncertainty data available upon request. Unless requested by the client, building materials manufactured with multiple layers (i.e. linoleum, wallboard, etc.) are reported as a single sample. Reporting limit is 1%

Samples analyzed by EMSL Analytical, Inc. New York, NY AIHA-LAP, LLC--IHLAP Accredited #102581, NVLAP Lab Code 101048-9, NYS ELAP 11506, NJ NY022, CT PH-0170, MA AA000170



Attn: Ed Fennell	Phone:	(860) 282-9924
Cardno ATC	Fax:	(860) 282-9826
290 Roberts Street	Received:	11/04/14 10:03 AM
Suite 301	Analysis Date:	11/7/2014
East Hartford, CT 06108	Collected:	10/30/2014

Project: 61.22573.0020 20069/ CT-DPW/ NURSES HOME/ SHORE RD./ WATERFORD, CT

# Test Report: Asbestos Analysis of Bulk Materials via EPA 600/R-93/116 Method using Polarized Light Microscopy

		Non-Asbest			<u>pestos</u>	<u>Asbestos</u>	
Sample	Description	Appearance	%	% Fibrous % Non-Fibrous		% Type	
103014-52B	WORKSHOP -					Stop Positive (Not Analyzed)	
031442544-0131	PIPE FITTINGS						
103014-52C	WORKSHOP -					Stop Positive (Not Analyzed)	
031442544-0132	PIPE FITTINGS						
103014-53A	226 - 2'X4'	Gray/White	35%	Cellulose	15% Non-fibrous (other)	None Detected	
031442544-0133	WHITE FISSURED SCT	Fibrous Heterogeneous	50%	Min. Wool			
103014-53B	226 - 2'X4'	Tan/White	58%	Cellulose	10% Perlite	None Detected	
031442544-0134	WHITE FISSURED SCT	Fibrous Homogeneous	15%	Min. Wool	17% Non-fibrous (other)		
103014-54A	130 - 12" MOCHA	Brown/Tan			55% Ca Carbonate	None Detected	
031442544-0135	MOTTLED FT	Non-Fibrous			40% Matrix		
		Heterogeneous			5% Non-fibrous (other)		
103014-54B	130 - 12" MOCHA	Beige			15% Ca Carbonate	None Detected	
031442544-0136	MOTTLED FT	Non-Fibrous Homogeneous			85% Non-fibrous (other)		
103014-55A	130 - BLACK	Black	7%	Synthetic	78% Matrix	None Detected	
031442544-0137	MASTIC FOR 12" MOCHA MOTTLED FT	Non-Fibrous Homogeneous			15% Non-fibrous (other)		
103014-55B	130 - BLACK	Black	4%	Cellulose	86% Non-fibrous (other)	None Detected	
031442544-0138	MASTIC FOR 12" MOCHA MOTTLED FT	Non-Fibrous Homogeneous	10%	Synthetic			
103014-56A	CORRIDOR 327 -	Gray/Tan			55% Ca Carbonate	None Detected	
031442544-0139	6" WHITE FL. TILE	Non-Fibrous			40% Matrix		
		Homogeneous			5% Non-fibrous (other)		

EMSL maintains liability limited to cost of analysis. This report relates only to the samples reported and may not be reproduced, except in full, without written approval by EMSL. EMSL bears no responsibility for sample collection activities or analytical method limitations. Interpretation and use of test results are the responsibility of the client. This report must not be used by the client to claim product certification, approval, or endorsement by NVLAP, NIST or any agency of the fderal government. Non-friable organically bound materials present a problem matrix and therefore EMSL recommends gravimetric reduction prior to analysis. Samples received in good condition unless otherwise noted. Estimated accuracy, precision and uncertainty data available upon request. Unless requested by the client, building materials manufactured with multiple layers (i.e. linoleum, wallboard, etc.) are reported as a single sample. Reporting limit is 1%

Samples analyzed by EMSL Analytical, Inc. New York, NY AIHA-LAP, LLC--IHLAP Accredited #102581, NVLAP Lab Code 101048-9, NYS ELAP 11506, NJ NY022, CT PH-0170, MA AA000170



Attn:	Ed Fennell Cardno ATC 290 Roberts Street	Phone: Fax: Received: Analysis Date:	(860) 282-9924 (860) 282-9826 11/04/14 10:03 AM 11/7/2014
	Suite 301 East Hartford, CT 06108	Collected:	10/30/2014

Project: 61.22573.0020 20069/ CT-DPW/ NURSES HOME/ SHORE RD./ WATERFORD, CT

# Test Report: Asbestos Analysis of Bulk Materials via EPA 600/R-93/116 Method using Polarized Light Microscopy

				Non-Asl	<u>Asbestos</u>	
Sample	Description	Appearance	%	Fibrous	% Non-Fibrous	% Туре
103014-56B	CORRIDOR 327 -	Gray/Tan			45% Ca Carbonate	None Detected
031442544-0140	6" WHITE FL. TILE	Non-Fibrous			50% Matrix	
	IILE	Homogeneous			5% Non-fibrous (other)	
103014-57A	CORRIDOR 327 -	Yellow			5% Ca Carbonate	None Detected
031442544-0141	YELLOW MASTIC FOR 6"	Non-Fibrous			88% Matrix	
	WHITE FL. TILE	Homogeneous			7% Non-fibrous (other)	
103014-57B	CORRIDOR 327 -	Brown/Yellow			92% Matrix	None Detected
031442544-0142	YELLOW MASTIC FOR 6" WHITE FL. TILE	Non-Fibrous Heterogeneous			8% Non-fibrous (other)	
103014-58A	CORRIDOR 327 -	Gray/Tan	98%	Synthetic	2% Non-fibrous (other)	None Detected
031442544-0143	FIRE HOUSE	Fibrous Homogeneous				
103014-58B	CORRIDOR 327 -	Tan	98%	Synthetic	2% Non-fibrous (other)	None Detected
031442544-0144	FIRE HOUSE	Fibrous Homogeneous				
103014-59A	320 - 9" WHITE	Gray/Tan			53% Ca Carbonate	2% Chrysotile
031442544-0145	FT	Non-Fibrous			40% Matrix	
		Homogeneous			5% Non-fibrous (other)	
103014-59B	320 - 9" WHITE					Stop Positive (Not Analyzed)
031442544-0146	FT					
103014-60A	320 - YELLOW	Brown/Yellow			88% Matrix	None Detected
031442544-0147	MASTIC/ BROWN MASTIC COMPOSITE	Non-Fibrous Heterogeneous			12% Non-fibrous (other)	

EMSL maintains liability limited to cost of analysis. This report relates only to the samples reported and may not be reproduced, except in full, without written approval by EMSL. EMSL bears no responsibility for sample collection activities or analytical method limitations. Interpretation and use of test results are the responsibility of the client. This report must not be used by the client to claim product certification, approval, or endorsement by NVLAP, NIST or any agency of the federal government. Non-friable organically bound materials present a problem matrix and therefore EMSL recommends gravimetric reduction prior to analysis. Samples received in good condition unless otherwise noted. Estimated accuracy, precision and uncertainty data available upon request. Unless requested by the client, building materials manufactured with multiple layers (i.e. linoleum, wallboard, etc.) are reported as a single sample. Reporting limit is 1% Samples analyzed by EMSL Analytical, Inc. New York, NY AIHA-LAP, LLC--IHLAP Accredited #102581, NVLAP Lab Code 101048-9, NYS ELAP 11506, NJ NY022, CT PH-0170, MA AA000170



2 2 5	Ed Fennell Cardno ATC 290 Roberts Street Suite 301 East Hartford, CT 06108	Phone: Fax: Received: Analysis Date: Collected:	(860) 282-9924 (860) 282-9826 11/04/14 10:03 AM 11/7/2014 10/30/2014
-------------	--	---	--

Project: 61.22573.0020 20069/ CT-DPW/ NURSES HOME/ SHORE RD./ WATERFORD, CT

# Test Report: Asbestos Analysis of Bulk Materials via EPA 600/R-93/116 Method using Polarized Light Microscopy

	Non-Asbestos		bestos	Asbestos		
Sample	Description	Appearance	%	Fibrous	% Non-Fibrous	% Type
103014-60B	320 - YELLOW	Brown/Yellow			92% Matrix	None Detected
031442544-0148	MASTIC/ BROWN MASTIC COMPOSITE	Non-Fibrous Heterogeneous			8% Non-fibrous (other)	
103014-61A	316A - CEILING	Gray/White	<1%	Cellulose	55% Quartz	None Detected
031442544-0149	PLASTER/ SCRATCH COAT	Non-Fibrous Homogeneous	<1%	Hair	35% Gypsum 5% Ca Carbonate 5% Non-fibrous (other)	
103014-61B	323 - CEILING	Gray/White	<1%	Cellulose	55% Quartz	None Detected
031442544-0150	PLASTER/ SCRATCH COAT	Non-Fibrous Homogeneous	<1%		30% Gypsum 5% Ca Carbonate 10% Non-fibrous (other)	
103014-61C 031442544-0151	306 - CEILING PLASTER/ SCRATCH COAT	White Non-Fibrous Homogeneous	4%	Hair	40% Quartz 56% Non-fibrous (other)	None Detected
103014-62A 031442544-0152	ROOF - BLACK ROOFING CEMENT/ UNDER SLATE SHINGLES	Black Non-Fibrous Homogeneous			70% Matrix 20% Non-fibrous (other)	10% Chrysotile
103014-62B 031442544-0153	ROOF - BLACK ROOFING CEMENT/ UNDER SLATE SHINGLES					Stop Positive (Not Analyzed)
103014-63A 031442544-0154	ATTIC - BROWN BLOWN INSULATION	Gray/Tan Fibrous Homogeneous	98%	Cellulose	2% Non-fibrous (other)	None Detected

EMSL maintains liability limited to cost of analysis. This report relates only to the samples reported and may not be reproduced, except in full, without written approval by EMSL. EMSL bears no responsibility for sample collection activities or analytical method limitations. Interpretation and use of test results are the responsibility of the client. This report must not be used by the client to claim product certification, approval, or endorsement by NVLAP, NIST or any agency of the federal government. Non-friable organically bound materials present a problem matrix and therefore EMSL recommends gravimetric reduction prior to analysis. Samples received in good condition unless otherwise noted. Estimated accuracy, precision and uncertainty data available upon request. Unless requested by the client, building materials manufactured with multiple layers (i.e. linoleum, wallboard, etc.) are reported as a single sample. Reporting limit is 1% Samples analyzed by EMSL Analytical, Inc. New York, NY AIHA-LAP, LLC--IHLAP Accredited #102581, NVLAP Lab Code 101048-9, NYS ELAP 11506, NJ NY022, CT PH-0170, MA AA000170



manhattanlab@emsl.com

EMSL Order: 031442544 CustomerID: ATCE54 CustomerPO: 14-061-0001A ProjectID:

Attn: Ed Fennell	Phone:	(860) 282-9924
Cardno ATC	Fax:	(860) 282-9826
290 Roberts Street	Received:	11/04/14 10:03 AM
Suite 301	Analysis Date:	11/7/2014
East Hartford, CT 06108	Collected:	10/30/2014

Project: 61.22573.0020 20069/ CT-DPW/ NURSES HOME/ SHORE RD./ WATERFORD, CT

# Test Report: Asbestos Analysis of Bulk Materials via EPA 600/R-93/116 Method using **Polarized Light Microscopy**

				<u>Non-As</u>	bestos	<u>Asbestos</u>
Sample	Description	Appearance	%	Fibrous	% Non-Fibrous	% Туре
103014-63B	ATTIC - BROWN	Gray/Tan	98%	Cellulose	2% Non-fibrous (other)	None Detected
031442544-0155	BLOWN INSULATION	Fibrous Homogeneous				
103014-63C	ATTIC - BROWN	Tan	98%	Cellulose	2% Non-fibrous (other)	None Detected
031442544-0156	BLOWN INSULATION	Fibrous Homogeneous				
103014-64A	226 - THERMAL	White			75% Non-fibrous (other)	25% Chrysotile
031442544-0157	MAG. PIPE INSULATION	Fibrous Homogeneous				
103014-64B	WORKSHOP -					Stop Positive (Not Analyzed)
031442544-0158	THERMAL MAG. PIPE INSULATION					
103014-64C	BASEMENT					Stop Positive (Not Analyzed)
031442544-0159	CORRIDOR - THERMAL MAG. PIPE INSULATION					,
103014-65A	WORKSHOP - 9"	Tan			54% Ca Carbonate	6% Chrysotile
031442544-0160	BEIGE FT	Non-Fibrous			35% Matrix	
		Homogeneous			5% Non-fibrous (other)	
103014-65B	WORKSHOP - 9"					Stop Positive (Not Analyzed)
031442544-0161	BEIGE FT					
103014-66A	WORKSHOP -	Black			92% Matrix	None Detected
031442544-0162	BLACK MASTIC	Non-Fibrous Homogeneous			8% Non-fibrous (other)	
103014-66B	WORKSHOP -	Black			85% Matrix	None Detected
031442544-0163	BLACK MASTIC	Non-Fibrous Homogeneous			15% Non-fibrous (other)	

EMSL maintains liability limited to cost of analysis. This report relates only to the samples reported and may not be reproduced, except in full, without written approval by EMSL, EMSL bears no responsibility for sample collection activities or analytical method limitations. Interpretation and use of test results are the responsibility of the client. This report must not be used by the client to claim product certification, approval, or endorsement by NVLAP, NIST or any agency of the federal government. Non-friable organically bound materials present a problem matrix and therefore EMSL recommends gravimetric reduction prior to analysis. Samples received in good condition unless otherwise noted. Estimated accuracy, precision and uncertainty data available upon request. Unless requested by the client, building materials manufactured with multiple layers (i.e. linoleum, wallboard, etc.) are reported as a single sample. Reporting limit is 1%

Samples analyzed by EMSL Analytical, Inc. New York, NY AIHA-LAP, LLC--IHLAP Accredited #102581, NVLAP Lab Code 101048-9, NYS ELAP 11506, NJ NY022, CT PH-0170, MA AA000170



(212) 290-0051 / (212) 290-0058 manhattanlab@emsl.com EMSL Order: 031442544 CustomerID: ATCE54 CustomerPO: 14-061-0001A ProjectID:

Attn:	Ed Fennell	Phone:	(860) 282-9924
	Cardno ATC	Fax:	(860) 282-9826
	290 Roberts Street	Received:	11/04/14 10:03 AM
	Suite 301	Analysis Date:	11/7/2014
	East Hartford, CT 06108	Collected:	10/30/2014

Project: 61.22573.0020 20069/ CT-DPW/ NURSES HOME/ SHORE RD./ WATERFORD, CT

# Test Report: Asbestos Analysis of Bulk Materials via EPA 600/R-93/116 Method using **Polarized Light Microscopy**

				Non-Asl	<u>bestos</u>	Asbestos
Sample	Description	Appearance	%	Fibrous	% Non-Fibrous	% Type
103014-67A	WORKSHOP -	Tan/White	30%	Cellulose	15% Perlite	None Detected
031442544-0164	2'X4' WHITE PINHOLE FISSURED SCT	Fibrous Heterogeneous	45%	Min. Wool	10% Non-fibrous (other)	
103014-67B	WORKSHOP -	Brown/White	45%	Cellulose	12% Perlite	None Detected
031442544-0165	2'X4' WHITE PINHOLE FISSURED SCT	Fibrous Homogeneous	25%	Min. Wool	18% Non-fibrous (other)	
103014-68A	008 - WALL	Brown/White	94%	Cellulose	6% Non-fibrous (other)	None Detected
031442544-0166	PANEL	Fibrous Heterogeneous				
103014-68B	009 - WALL	Brown	98%	Cellulose	2% Non-fibrous (other)	None Detected
031442544-0167	PANEL	Fibrous Homogeneous				
103014-69A	008 - ADHESIVE	Yellow			5% Ca Carbonate	None Detected
031442544-0168	FOR WALL PANEL	Non-Fibrous			90% Matrix	
		Homogeneous			5% Non-fibrous (other)	
103014-69B	009 - ADHESIVE	Brown	6%	Cellulose	94% Non-fibrous (other)	None Detected
031442544-0169	FOR WALL PANEL	Non-Fibrous Homogeneous				
103014-70A	BOILER ROOM -	White			60% Non-fibrous (other)	40% Chrysotile
031442544-0170	EXTERIOR/ BOILER INSULATION	Fibrous Homogeneous				
103014-70B	BOILER ROOM -					Stop Positive (Not Analyzed)
031442544-0171	EXTERIOR/ BOILER INSULATION					

EMSL maintains liability limited to cost of analysis. This report relates only to the samples reported and may not be reproduced, except in full, without written approval by EMSL, EMSL bears no responsibility for sample collection activities or analytical method limitations. Interpretation and use of test results are the responsibility of the client. This report must not be used by the client to claim product certification, approval, or endorsement by NVLAP, NIST or any agency of the federal government. Non-friable organically bound materials present a problem matrix and therefore EMSL recommends gravimetric reduction prior to analysis. Samples received in good condition unless otherwise noted. Estimated accuracy, precision and uncertainty data available upon request. Unless requested by the client, building materials manufactured with multiple layers (i.e. linoleum, wallboard, etc.) are reported as a single sample. Reporting limit is 1% Samples analyzed by EMSL Analytical, Inc. New York, NY AIHA-LAP, LLC--IHLAP Accredited #102581, NVLAP Lab Code 101048-9, NYS ELAP 11506, NJ NY022, CT PH-0170, MA AA000170



Attn:	Ed Fennell Cardno ATC 290 Roberts Street Suite 301	Phone: Fax: Received: Analysis Date: Collected:	(860) 282-9924 (860) 282-9826 11/04/14 10:03 AM 11/7/2014 10/30/2014
	East Hartford, CT 06108	Collected:	10/30/2014

Project: 61.22573.0020 20069/ CT-DPW/ NURSES HOME/ SHORE RD./ WATERFORD, CT

### Test Report: Asbestos Analysis of Bulk Materials via EPA 600/R-93/116 Method using Polarized Light Microscopy

				Non-As	bestos	Asbestos
Sample	Description	Appearance	%	Fibrous	% Non-Fibrous	% Type
103014-70C	BOILER ROOM -					Stop Positive (Not Analyzed)
031442544-0172	EXTERIOR/ BOILER INSULATION					
103014-71A	BOILER ROOM -	Gray/Tan			35% Non-fibrous (other)	65% Chrysotile
031442544-0173	INTERIOR/ BOILER INSULATION	Fibrous Homogeneous				
103014-71B	BOILER ROOM -					Stop Positive (Not Analyzed)
031442544-0174	INTERIOR/ BOILER INSULATION					
103014-71C	BOILER ROOM -					Stop Positive (Not Analyzed)
031442544-0175	INTERIOR/ BOILER INSULATION					
103014-72A	BOILER ROOM -	Tan			5% Quartz	None Detected
031442544-0176	FIRE BRICK/ INCINERATOR	Non-Fibrous Homogeneous			95% Non-fibrous (other)	
103014-72B	BOILER ROOM -	Brown			30% Quartz	None Detected
031442544-0177	FIRE BRICK/ INCINERATOR	Non-Fibrous Homogeneous			70% Non-fibrous (other)	
103014-73A	BOILER ROOM -	Gray			60% Quartz	None Detected
031442544-0178	MORTAR FOR FIRE BRICK/	Non-Fibrous			25% Ca Carbonate	
	INCINERATOR	Homogeneous			15% Non-fibrous (other)	
103014-73B	BOILER ROOM -	Gray			55% Quartz	None Detected
031442544-0179	MORTAR FOR FIRE BRICK/ INCINERATOR	Non-Fibrous Homogeneous			45% Non-fibrous (other)	

EMSL maintains liability limited to cost of analysis. This report relates only to the samples reported and may not be reproduced, except in full, without written approval by EMSL. EMSL bears no responsibility for sample collection activities or analytical method limitations. Interpretation and use of test results are the responsibility of the client. This report must not be used by the client to claim product certification, approval, or endorsement by NVLAP, NIST or any agency of the federal government. Non-friable organically bound materials present a problem matrix and therefore EMSL recommends gravimetric reduction prior to analysis. Samples received in good condition unless otherwise noted. Estimated accuracy, precision and uncertainty data available upon request. Unless requested by the client, building materials manufactured with multiple layers (i.e. linoleum, wallboard, etc.) are reported as a single sample. Reporting limit is 1% Samples analyzed by EMSL Analytical, Inc. New York, NY AIHA-LAP, LLC--IHLAP Accredited #102581, NVLAP Lab Code 101048-9, NYS ELAP 11506, NJ NY022, CT PH-0170, MA AA000170



East Hartford, CT 06108	Attn: Ed Fennell	Phone:	(860) 282-9924
	Cardno ATC	Fax:	(860) 282-9826
	290 Roberts Street	Received:	11/04/14 10:03 AM
	Suite 301	Analysis Date:	11/7/2014
	Fast Hartford, CT 06108	Collected:	10/30/2014

Project: 61.22573.0020 20069/ CT-DPW/ NURSES HOME/ SHORE RD./ WATERFORD, CT

# Test Report: Asbestos Analysis of Bulk Materials via EPA 600/R-93/116 Method using Polarized Light Microscopy

				Non-As	<u>bestos</u>	Asbestos
Sample	Description	Appearance	%	Fibrous	% Non-Fibrous	% Type
103014-74A 031442544-0180	WATER TANK ROOM - WATER TANK INSULATION	Gray/White/Rust Fibrous Heterogeneous	10%	Glass	55% Non-fibrous (other)	35% Chrysotile
103014-74B 031442544-0181	WATER TANK ROOM - WATER TANK INSULATION					Stop Positive (Not Analyzed)
103014-74C 031442544-0182	WATER TANK ROOM - WATER TANK INSULATION					Stop Positive (Not Analyzed)
103014-75A 031442544-0183	BOILER ROOM - BOILER BREECHING	Gray/White Fibrous Homogeneous			45% Non-fibrous (other)	55% Chrysotile
103014-75B 031442544-0184	BOILER ROOM - BOILER BREECHING					Stop Positive (Not Analyzed)
103014-75C 031442544-0185	BOILER ROOM - BOILER BREECHING					Stop Positive (Not Analyzed)
103014-76A 031442544-0186	FRONT BEACH SIDE - EXTERIOR/ WINDOW FRAME CAULK	Brown/Gray/Green Non-Fibrous Heterogeneous			94% Non-fibrous (other)	6% Chrysotile
103014-76B 031442544-0187	FRONT BEACH SIDE - EXTERIOR/ WINDOW FRAME CAULK					Stop Positive (Not Analyzed)

EMSL maintains liability limited to cost of analysis. This report relates only to the samples reported and may not be reproduced, except in full, without written approval by EMSL. EMSL bears no responsibility for sample collection activities or analytical method limitations. Interpretation and use of test results are the responsibility of the client. This report must not be used by the client to claim product certification, approval, or endorsement by NVLAP, NIST or any agency of the federal government. Non-friable organically bound materials present a problem matrix and therefore EMSL recommends gravimetric reduction prior to analysis. Samples received in good condition unless otherwise noted. Estimated accuracy, precision and uncertainty data available upon request. Unless requested by the client, building materials manufactured with multiple layers (i.e. linoleum, wallboard, etc.) are reported as a single sample. Reporting limit is 1% Samples analyzed by EMSL Analytical, Inc. New York, NY AIHA-LAP, LLC--IHLAP Accredited #102581, NVLAP Lab Code 101048-9, NYS ELAP 11506, NJ NY022, CT PH-0170, MA AA000170



Attn:	Cardno ATC 290 Roberts Street Suite 301	Phone: Fax: Received: Analysis Date: Collected:	(860) 282-9924 (860) 282-9826 11/04/14 10:03 AM 11/7/2014 10/30/2014
	East Hartford, CT 06108		

Project: 61.22573.0020 20069/ CT-DPW/ NURSES HOME/ SHORE RD./ WATERFORD, CT

# Test Report: Asbestos Analysis of Bulk Materials via EPA 600/R-93/116 Method using Polarized Light Microscopy

			Non-A	sbestos	<u>Asbestos</u>
Sample	Description	Appearance	% Fibrous	% Non-Fibrous	% Туре
103014-77A	REAR -	Gray/Tan		16% Ca Carbonate	4% Chrysotile
031442544-0188	EXTERIOR/ DOOR FRAME	Non-Fibrous		45% Matrix	
	CAULK	Heterogeneous		35% Non-fibrous (other)	
103014-77B	REAR -				Stop Positive (Not Analyzed)
031442544-0189	EXTERIOR/ DOOR FRAME CAULK				
103014-78A	LOUNGE 132 -	Gray		65% Quartz	None Detected
031442544-0190	SETTING COMPOUND	Non-Fibrous		15% Ca Carbonate	
	FOR QUARRY TILE/ WHITE	Homogeneous		20% Non-fibrous (other)	
103014-78B	LOUNGE 132 -	Tan		58% Quartz	None Detected
031442544-0191	SETTING COMPOUND FOR QUARRY TILE/ WHITE	Non-Fibrous Homogeneous		42% Non-fibrous (other)	
103014-79A	LOUNGE 132 -	Gray		70% Quartz	None Detected
031442544-0192	GROUT FOR QUARRY TILE	Non-Fibrous		10% Ca Carbonate	
		Homogeneous		20% Non-fibrous (other)	
103014-79B	LOUNGE 132 -	Tan		45% Quartz	None Detected
031442544-0193	GROUT FOR QUARRY TILE	Non-Fibrous		3% Mica	
	QUARRY HEL	Homogeneous		52% Non-fibrous (other)	
103014-80A	BASEMENT/	Gray/Black/Rust	6% Cellulose	44% Ca Carbonate	None Detected
031442544-0194	REAR DOOR - DOOR FRAME	Non-Fibrous		35% Matrix	
	WINDOW GLAZE	Heterogeneous		15% Non-fibrous (other)	

EMSL maintains liability limited to cost of analysis. This report relates only to the samples reported and may not be reproduced, except in full, without written approval by EMSL. EMSL bears no responsibility for sample collection activities or analytical method limitations. Interpretation and use of test results are the responsibility of the client. This report must not be used by the client to claim product certification, approval, or endorsement by NVLAP, NIST or any agency of the federal government. Non-friable organically bound materials present a problem matrix and therefore EMSL recommends gravimetric reduction prior to analysis. Samples received in good condition unless otherwise noted. Estimated accuracy, precision and uncertainty data available upon request. Unless requested by the client, building materials manufactured with multiple layers (i.e. linoleum, wallboard, etc.) are reported as a single sample. Reporting limit is 1% Samples analyzed by EMSL Analytical, Inc. New York, NY AIHA-LAP, LLC--IHLAP Accredited #102581, NVLAP Lab Code 101048-9, NYS ELAP 11506, NJ NY022, CT PH-0170, MA AA000170



(212) 290-0051 / (212) 290-0058 manhattanlab@emsl.com EMSL Order: 031442544 CustomerID: ATCE54 CustomerPO: 14-061-0001A ProjectID:

Cardno ATC         Fax:         (860) 282-9826           290 Roberts Street         Received:         11/04/14 10:03 AM           Suite 301         Analysis Date:         11/7/2014           East Hartford, CT 06108         Collected:         10/30/2014
--

Project: 61.22573.0020 20069/ CT-DPW/ NURSES HOME/ SHORE RD./ WATERFORD, CT

# Test Report: Asbestos Analysis of Bulk Materials via EPA 600/R-93/116 Method using **Polarized Light Microscopy**

		Non-Asbestos				Asbestos	
Sample	Description	Appearance	%	Fibrous	% Non-Fibrous	% Type	
103014-80B 031442544-0195	BASEMENT/ REAR DOOR - DOOR FRAME WINDOW GLAZE	Gray Non-Fibrous Homogeneous		Cellulose Fibrous (other)	25% Ca Carbonate 63% Non-fibrous (other)	None Detected	
103014-81A 031442544-0196	SIDE DOOR - DOOR WINDOW GLAZING	Gray/White Non-Fibrous Homogeneous			83% Ca Carbonate 15% Non-fibrous (other)	2% Chrysotile	
103014-81B 031442544-0197	Side Door - Door Window Glazing					Stop Positive (Not Analyzed)	

EMSL maintains liability limited to cost of analysis. This report relates only to the samples reported and may not be reproduced, except in full, without written approval by EMSL, EMSL bears no responsibility for sample collection activities or analytical method limitations. Interpretation and use of test results are the responsibility of the client. This report must not be used by the client to claim product certification, approval, or endorsement by NVLAP, NIST or any agency of the federal government. Non-friable organically bound materials present a problem matrix and therefore EMSL recommends gravimetric reduction prior to analysis. Samples received in good condition unless otherwise noted. Estimated accuracy, precision and uncertainty data available upon request. Unless requested by the client, building materials manufactured with multiple layers (i.e. linoleum, wallboard, etc.) are reported as a single sample. Reporting limit is 1%

Samples analyzed by EMSL Analytical, Inc. New York, NY AIHA-LAP, LLC--IHLAP Accredited #102581, NVLAP Lab Code 101048-9, NYS ELAP 11506, NJ NY022, CT PH-0170, MA AA000170



manhattanlab@emsl.com

EMSL Order: 031442544 CustomerID: ATCE54 CustomerPO: 14-061-0001A ProjectID:

Attn:	Ed Fennell	Phone:	(860) 282-9924
	Cardno ATC	Fax:	(860) 282-9826
	290 Roberts Street	Received:	11/04/14 10:03 AM
	Suite 301	Analysis Date:	11/7/2014
	East Hartford, CT 06108	Collected:	10/30/2014

61.22573.0020 20069/ CT-DPW/ NURSES HOME/ SHORE RD./ WATERFORD, CT Project:

The samples in this report were submitted to EMSL for analysis by Asbestos Analysis of Bulk Materials via EPA 600/R-93/116 Method using Polarized Light Microscopy. The reference number for these samples is the EMSL Order ID above. Please use this reference number when calling about these samples.

# **Report Comments:**

Sample Receipt Date:: Analysis Completed Date:

11/4/2014 11/7/2014 Sample Receipt Time: Analysis Completed Time: 10:03 AM 4:55 AM

## Analyst(s):

es for

Jon Williams PLM (50)

### Samples reviewed and approved by:

Steve Jusczuk PLM (125)

James PAU

James Hall, Laboratory Manager or other approved signatory

EMSL maintains liability limited to cost of analysis. This report relates only to the samples reported and may not be reproduced, except in full, without written approval by EMSL, EMSL bears no responsibility for sample collection activities or analytical method limitations. Interpretation and use of test results are the responsibility of the client. This report must not be used by the client to claim product certification, approval, or endorsement by NVLAP, NIST or any agency of the federal government. Non-friable organically bound materials present a problem matrix and therefore EMSL recommends gravimetric reduction prior to analysis. Samples received in good condition unless otherwise noted. Estimated accuracy, precision and uncertainty data available upon request. Unless requested by the client, building materials manufactured with multiple layers (i.e. linoleum, wallboard, etc.) are reported as a single sample. Reporting limit is 1% Samples analyzed by EMSL Analytical, Inc. New York, NY AIHA-LAP, LLC--IHLAP Accredited #102581, NVLAP Lab Code 101048-9, NYS ELAP 11506, NJ NY022, CT PH-0170, MA AA000170

Report Amended: 11/07/2014 08:50:04 Replaces Report Amended: 11/07/2014 08:48:42. Reason Code: Data Entry-Change to Appearance

	<b>Cardno</b> ° ATC Shaping the Future	B	BULK SAMPLE LOG	MPLE I	COG		Page	Page L of <b>JO</b> 290 Roberts Street, Suite 301	_
					hhsznhied	hhsz	East Har (860) 282	East Hartford, CT 06108 (860) 282-9924 Fax: (9	6108 Fax: (860) 282-9826
Accreditation No.	"Steve Duckes	Shen Salag	Client Name:		CT-DPV	.			
	±87	403 、	Project N	Project No./Task No.: 61.22572 0070	61.22572	000	0000	14	ЕМ
ourvey uate;	10.30.44	,	Project Manager:	lanader:			1000	- <del>K</del>	s.
Signature:	da Non La		Requeste	lafio	s <b>rvars, icnael</b>	<b>[</b> ]		ÖV	M. Ri
Lab Name: FMC		ested turnaround time (circle) 3	3 HR 6 HR 24	24 HR 48 HR	╞			-1	AN EC
Building:					No. 0	Samples Collected	ted	ļ	HA IV
Duining. NUrses Home	ome	Address: She	hore Rd - Waterford	erfend, CI				vik ič	TTA YED
Location	Mater	Material Description	TSI MISC	Estimated Quantity	Friable Y/N	Condition (SD D ND)	Sample_of	Field Outper	H LA
Corridor 134	Wall Plaster SICIM	Sitim					material)	- 103014-	B
213							4 4		201
323	4								1 r.
	Wall Plaster Base	Base					-	+	20
							~ 4		55
							4- 1-	-	202
bil							م <del>ہ</del> ج		いな
Califider 134	Cerling Haster Skim	skr Skim					4 4		n RG
- 213 316A						)   	Ч- 74		0'U 10'U
325	<b> </b>	-		_			4		35
Comments	Leiling Plaskr Base	er Base						+	
	Austy Is Vin PLM Bachue Step-	ANalyze	All Distas			117/14		1	
<u>Notes</u> Damage Factors;	Physical (sin dmo-dmo-oo		1		2		4c		
Disturbance Factors:	dmg) Proximity (<1ft-1-6ft->6ft) Ventulation (yes-no: if yes,	<u>Artern</u> (externsive-moderate-slight-none) <u>Accessibility</u> (within reach-barely feachable-not reachable) <u>Air conquits</u> (air plenum - air shaft -		<u>Deterion</u> (heavy-moderate.โตูกt-none) <u>Vibration</u> (gym-music เสา-auditorium-mechanical mi-elevator-other) Air Movement Innth-moderate toola	one) iechanical m-elevato		Etiebility (yes-no; hard-mod-soft surface) Barriers (perm airtight-enclosed-encapsulated)	oft surface) d-encapsulated)	
Relinquished By/Date:	the for	elevator shaft - duct) 10.30.1V	Received By/Date: Received By/Date:	By/Date: By/Date:	X	22 Nice	Texture (rough-pitted-moderate-smooth)	IO: OLA M	
S.\BidgSe\Admin\Templates and Forms\Asbestos\Asbestos Bulk Sample Form.doc	Asbestos/Asbestos Buik Sampi	lle Form.doc	A Walter	Non-			10	ľ	
1		-	Anton /	-	Л	70% - 1	SOLI 3405 416	و)	

\_\_\_\_\_

# OrderID: 031442544

.

ī

	Page Z of 10	290 Koberts Street, Suite 301 East Hartford, CT 06108 (860) 282-2002	Fax: (860) 282-9826		70069	E				Sample_of Fields AV		3-7-103014-40		-	<b>n</b>	3	4L 2 1	2	2 - 2	z 2 10H	2 2 2	2 2 24		111 34	Etiebility (ves-no: hard-mod-code auto-code	Battlets (perm sirtight-enclosed-encapsulated)	Texture (rough-pitted-moderate-smooth)	11/4/64 10:02 AM		Į
(	BULK SAMPLE LOG	hh Szhnigo	Client Name: CT-DP. /	0000			6 HR 24 HR 48 HR	Address: Show P.J. 1 / 1 / 1 / 1	Type	c Quantity Y/N (Sh D Mon													Pleires Mert	th 12		<u>viorettori</u> (gym-music rim-auditorium-mechanical rm-elevator-other) <u>Alr movement</u> (high-moderate-low)	/	Received By/Date:		Al 11/6/14 Jun
CO Cardno			Accreditation No. 20-7 Deux dr. Shan Sales			Rad Redested turnsoned in (	The set of	Building: Nurses Home	Location Matanial Parts	waterial Description	Ceiling Physics Barro		Linger By Joint Control 1111		119 6ypsem Board	207 Brown Sheet Flooring	4	h.	411 Xillow Muthe for	119 Gray (abinet Top (and Francis)		Comments:	Mary 22 - Va PLM Backue Stop - Analyze All Declar	Damage Factors: Physical (sig ding-dim-mn Writer function)			Relinquished By/Date: Refinencie/and Burnary		and the second state and remain the second sector Bulk Sample Form doo	

.

OrderID: 031442544

Page 2 Of

10

• ¦

BUL BUL Pre (circle) 3HR Pre (circle) 3HR Address; Shore R Address; Shore R To the rest Pre to the r	E LOG 031442544 [860] 282 924 Fax: (860) 282-9826	CT-DPW	61.22573.0020 2.0069		48 HR No. Samples Collected	5	d Friable Condition St Y/N (SD D ND) (ho				۲۰ ۲۰ ۲۰	4-1	2 2	2 2	r- 7	2	1 2 1	1114 300	Deterioration     Entrability     Vise-no:     Intra-mod-soft surface)       Mibration     (gym-music rm-auditorium-hechanical rm-elevator-other)     Barriaga     (permaining)       Mir mavement     (nigh-moderate-low)     Intraction     Intractice       Received By/Date:     Not	
Cardino ATC Inspector: Strive Durke Gam Shaping the Fature Shaping the Fature Gardino ATC Inspector: Strive Durke Gam Accreditation No.: 287 40 Survey Date: 0.0.004 Survey Date: 0.0.004 Survey Date: 0.0.004 Survey Date: 0.0.004 Survey Date: 0.0.004 Survey Date: 0.0.004 Lab Name: EMS L Bandested turnaround Lab Name: EMS L Bandested turnaround Lab Name: EMS L Bandested turnaround Lab Name: EMS L Bandested turnaround Survey Date: 0.0.004 Survey Date: 0.004 Survey Date: 0.005 Survey Date: 0.004 Survey Date: 0.004 Survey Date: 0.005 Survey Date: 0.055 Survey Date: 0.055 Survey Date	BULK SAMPLE LOG	Shew Sales Client Name: 402 Protect No. Task N		Reque	3 HR 6 HR 24 HR	Address: Shore Rd - Water Pord	 51	Бр	6	Using proofing an Brick	3	2'x 2' What G CT	Fre Door Insulation	LIRAMIC FT	Grant Sur 2" Curamic FT			2	(and	

9

# OrderID: 031442544

Page 3 Of 10

<b>Cardno</b> ° ATC	Shaping the Future
5	

# BULK SAMPLE LOG

(

290 Roberts Street, Suite 301 East Hartford, CT 06108 (860) 282-9924 Fax: (860) 282-9826

Page 4 of 10

Cardno ATC Inspector: Strvc Divelec	Steve Doucles	Stan Salas	Client	Client Name:	CT-DPV					
Accreditation No.:	287	493	Projec	Project No./Task No.: 61.225-73.0020	61.22573.	0200	20069			
Survey Date:	10.30.14		Projec	Project Manager:	ctuland. frame!	el)			11	EMS
Signature:	dan		Reque	Requested Completion Date:	ם Date:				_	
Lab Name: EMSL		ested turnaround time (circle) 5 DY	3 HR 6 HR	24 HR 48 HR		No. Samples Collected	pe		rec N -	MAP
Building: Nurses Home	AC	Address:	Shore Rd - Waterford, CI	aterford, c	F				EIV 4	НA
Location		Material Description	Type S TSI MISC	Estimated Quantity	Friable Y/N	Condition (SD D ND)	Sample_of_ (homogeneous material)	of sous	LIELU ETEN	TAN
116-Kithen	White Sal	White Sing Underwating					4-	2	103014@ 2	23.00 23.00
116 - Bath	Vinyl Well Bull	174					-12	2	N 19	8h2 8h2
-4	Adhusite fort	4					له	4		2539
11-1 Kitalan 2015	EXAMOR Window Galing	w Gaeing						5		26A 26B
118A Lacoldor 134	Whill Plushr Scrutch Coat	rutch coat						N.	e e	276
Loz							وعد	ĸ	12 112	
316A 323	4						ope	m		剂
207 Verkshop Workshop	Corrigated Ry	Consignated Rove Insulisation					7	ч	264 286	
- Corridor 233	12" Gray Mottled F1	"Hed FT			1		-2	2	298	1E
-4	Yellow Mushe	ŕ					-~)	2	Son Subject	氮
Comments:	Va PUM Best	Muchig ze Via PLM Bashire Stop - Analyze Al Desling	22 AU Dist	5		A	1174	34		
<u>Notes</u> Damage Factors:	Physical (sig dmg-dmg-no	no <u>Water</u> (extensive-moderate-silght-none)		Deterloration (heavy-moderate-light-none)	ght-none)	5	Friability (yes-no; hard-mod-soft surface)	hard-mod-soft su	urface)	
Disturbance Factors:	<u>Proximity</u> (<1ft- 1-6ft- >6ft) <u>Ventilation</u> (yes-no; if yes, type)	<li>Accessibility (within reach-barely reachable-not reachable) es, <u>Alr conduits</u> (air plenum - air shaft - elevator shaft - duct)</li>		<u>Vibration</u> (gym-music rm-auditorium-mechanical rm-elevator-other) <u>Air movement</u> (high-moderate-low)	ium-mechanical rm-elev w)		<u>Barriers</u> (perm airtight-enclosed-encapsulated) <u>Texture</u> (rough-pitted-moderate-smooth)	ght-enclosed-en ed-moderate-sm	icapsulated) tooth)	

StBidgSchAdmintTemplates and FormstAsbestostAsbestos Bulk Sample Form.doc

Relinquished By/Date:

• | • |

Jyyyy C

HACCOTO 1 WINH

Received By/Date: Received By/Date:

10.30.14

l

4

OrderID: 031442544

Plose Setter State	Notest former     Page 5 of LO       Input to fatter     0.3 1 V1 2 S.V.V     Page 5 Of LO       Input to fatter     0.3 1 V1 2 S.V.V     Page 5 Of LO       Input to fatter     0.3 1 V1 2 S.V.V     Page 5 Of LO       Input to fatter     0.3 1 V1 2 S.V.V     Page 5 Of LO       Input to fatter     Page 5 Of LO     Page 5 OF LO       Input to fatter     Page 5 OF LO     Page 5 OF LO       Input to fatter     Page 5 OF LO     Page 5 OF LO       Input to fatter     Page 5 OF LO     Page 5 OF LO       Input to fatter     Page 5 OF LO     Page 5 OF LO       Input to fatter     Page 5 OF LO     Page 5 OF LO       Input to fatter     Page 5 OF LO     Page 5 OF LO       Input to fatter     Page 5 OF LO     Page 5 OF LO       Input to fatter     Page 5 OF LO     Page 5 OF DO       Input to fatter     Page 5 OF DO     Page 5 OF DO       Input to fatter     Page 5 OF DO     Page 5 OF DO       Input to fatter     Page 5 OF DO     Page 5 OF DO       Input to fatter     Page 5 OF DO     Page 5 OF DO       Input to fatter     Page 5 OF DO     Page 5 OF DO       Input to fatter     Page 5 OF DO     Page 5 OF DO       Input to fatter     Page 5 OF DO     Page 5 OF DO       Input to fatter		(	I ! 		-
031442344     031442344     East flarted of To (60) 3233934       03142344     03142344     East flarted of To (60) 3233934       133     Project No.Task No.: 61,225.73,0020     20060       133     Estimated     Frable     No. Samples Collected       Address. Shore Rel - Mate Rel - Mate Rel / Man (50 D ND)     No. Samples Collected     20000       13     No     Samples Collected     21       13     Task No     Samples Collected     22       14     Task No     Samples Collected     22       14     No     Samples Collected     23       15     Condition     No     Samples Collected	031442544     308 Roberts Streets       031442544     (50)3233934       103125934     (50)3233934       103125934     (50)3233934       103125934     (50)3233934       103125934     (50)3233934       103125934     (50)323934       103125934     (50)323934       103125     (50)323934       10312     (50)323934       10312     (50)323934       10312     (50)323934       10312     (50)323934       10312     (50)323934       10312     (50)323934       10312     (50)323934       10312     (50)323934       10312     (50)323934       10312     (50)323934       10312     (50)323934       10312     (50)323934       10312     (50)323934       11312     (50)323934       11312     (50)323934       11312     (50)323934       11312     (51)314       11312     (51)314       11312     (51)314       11312     (51)314       11312     (51)314       11312     (51)314       11312     (51)314       11312     (51)314       11312     (51)314       113124     (51)314 </td <td><b>.0</b></td> <td>TKSAMDTET</td> <td></td> <td>Page</td> <td></td>	<b>.0</b>	TKSAMDTET		Page	
051442544     Jast Brutond CT 0       1343     Client Name:     CT-DPV       13     Project No.Task No.:     LIZZ 733020       14     Project No.Task No.:     LIZZ 733020       15     Project No.Task No.:     LiZZ 733020       16     Project No.Task No.:     LiZZ 733020       17     Requested Completion Date:     Address:       17     Address:     Samples Collected       17     No. Samples Collected     Project Manager:       17     No. Samples Collected     No. Samples Collected       17     No. Samples Collected     1       17     No. Samples Collected     2       17     No. Samples Collected     2       17     No. Samples Collected     2       17     1     2       17     2     2       17     2     2       17     2     2       17     2     2       17     2     2       17     2     2       17     2     2       17     2     2	0.51442.544     Rest Bartlond, CT 0       1.534.5     Client Name:     CT-DPV       1.5     Project No.Task No:: 61.2573.0020     20069       1.5     Project No.Task No:: 61.2573.0020     20069       1.6     Project No.Task No:: 61.2573.0020     20069       1.6     Project No.Task No:: 61.2573.0020     20069       1.7     Project No.Task No:: 61.2573.0020     20069       1.4     Requested Completion Date:     No. Samples Collected       1.4     Project Manager:     No. Samples Collected       1.4     Project Manager:     Project Manager:       1.7     Niss     Guartity     Vin       1.7     Niss     Guartity     Vin       1.7     Niss     Guartity     Vin     Sinter Lege       1.7     Project Manager:     Project Manager:     Project Manager:       1.7     Project Manager:     Project Manager:<		T TITIIN SAMPLE IL	50	290 Robe	erts Street, Suite 301
Addate     Client Name.     CT-DPV       B     Project No./Task No.:     EL1.22-73.0020     20069       Project No./Task No.:     EL1.22-73.0020     20069       Project No./Task No.:     EL1.22-73.0020     20069       Address:     Shurk R.JHR. Ja HR     No. Samples Collected     Address:       Address:     Shurk R.JHR. Ja HR     No. Samples Collected     Address:       Topo     Topo     Estimated     Friable     Condition       Topo     Topo     VIN     (SD D NU)     Monogeneus       Topo     Topo     VIN     Samples Collected     Address:       Address: Shurk R.JMaterPark CT     VIN     (SD D NU)     Monogeneus       Topo     Topo     VIN     VIN     VIN       Topo     Topo     Z     Z     VIN       Topo <td< td=""><td>All and Balay     Client Name:     CT-DPN       13     Project No.Task No:     617     2020     2006       Project No.Task No:     617     2010     2006       Project No.Task No:     617     2010     2006       Address:     617     24     2     1030       Project No.Task No:     617     100     257     2000       Address:     617     101     (50)     1030     2000       17     173     101     (50)     1030     2000       17     173     1030     2     2     2       17     173     1030     2     2     2       17     173     1030     2     2     1030       17     173     1030     2     2     2       17     173     1030     2     2     2       17     173     1030     2     2     2       17     173     2     2     2     1030       17     173     2     2     2     2       17     174     2     2     2     2       17     174     2     2     2     2       17     174     2     2</td><td>ļ-</td><td></td><td>031442<b>S</b>44</td><td>East Har (860) 282</td><td>tford, CT 06108 -9924 Fax: (860) 282-982</td></td<>	All and Balay     Client Name:     CT-DPN       13     Project No.Task No:     617     2020     2006       Project No.Task No:     617     2010     2006       Project No.Task No:     617     2010     2006       Address:     617     24     2     1030       Project No.Task No:     617     100     257     2000       Address:     617     101     (50)     1030     2000       17     173     101     (50)     1030     2000       17     173     1030     2     2     2       17     173     1030     2     2     2       17     173     1030     2     2     1030       17     173     1030     2     2     2       17     173     1030     2     2     2       17     173     1030     2     2     2       17     173     2     2     2     1030       17     173     2     2     2     2       17     174     2     2     2     2       17     174     2     2     2     2       17     174     2     2	ļ-		031442 <b>S</b> 44	East Har (860) 282	tford, CT 06108 -9924 Fax: (860) 282-982
B     Project No. Task No.: 61,225     2020     2004       Project Manager:     Address: About Knull     Requested Completion Date:     Requested Completion Date:       Address:     Requested Completion Date:     Requested Completion Date:     Project Manager:       Address:     Shar Ad- Mit Ad- Mit     No. Samples Collected     Address:       Address:     Shar Ad- Mit Ad- Mit     No. Samples Collected     Address:       Address:     Topicon     Topicon     Topicon     Samples Collected       T     Topicon     Topicon     Topicon     Samples Collected       T     Topicon     Topicon     Topicon     Samples Collected       T     Topicon     Topicon     Samples Collected     Address:       T     Topicon     Topicon     Samplesion     Address:	B     Project No./Task No.:     (I, 22: 73, 002:0)     200:0       Requested Completion Date:     Requested Completion Date:     Address: Shore Rel - Mater Branch       Address: Shore Rel - Mater Branch     No. Samples Collected     No.       Address: Shore Rel - Mater Branch     YNN     (SD D ND)     Requesting Completion Date:       Tiption     YP     Samples Collected     No.       The Carter State	╾┿╸		T-DPV		
Project Manage:       Charl Annel)         Requested Completion Date:       Requested Completion Date:         Requested Completion Date:       Requested Completion Date:         Address: Sharr Rd - Mart Nd - Mart Nd - Mart Nd       No. Samples Collected         Address: Sharr Rd - Mart Nd - Mart Nd       No. Samples Collected         Tribilion       TSI MISC       Quantity         Tris Misc       Quantity       Yilo         Tris Misc       Quantity       Z       Z	Project Manager:     Advances:       Address: Shore Rd Mar Gam     Requested Completion Date:       Address: Shore Rd Mar Gam     No. Samples Collected       Tription     Tolendation       Tription     No. Samples Collected       Tription     Tolendation       Tription     No. Samples Collected       Tription     Tolendation       Tription     Tolendation       Tription     Tolendation       Tription     Tolendation       Tription     Tolendat	+ 27	No.:	1.225-73.0020	20060	
Requested Completion Date:       d time (circle)       JHR 24 HR 24 HR 24 HR       Additess: Sharr Rel- WaterPard, CT       Inpla     Estimated       File     Yin       (SD D NU)     (SD D NU)       (SD D NU)     (SD	Image: Carbon of the complexity	10:01:01	Project Manager:	Hard. Geneel		
Address     Short River River Find     No. Samples Collected       Apples     Storn Rive     Water Pind, CT       Signation     TSI MISC     Quantity     YNN     (SD D NU)     Ramples of       T     TSI MISC     Quantity     YNN     (SD D NU)     Ramples of     No.       T     TSI MISC     Quantity     YNN     (SD D NU)     Ramples of     No.       T     TSI MISC     Quantity     YNN     (SD D NU)     Ramples of     No.       T     TSI MISC     Quantity     YNN     (SD D NU)     Ramples of     No.       T     T     Recording     Recording     Recording     Recording     Recording       T     T     Recording     Recording     Recording     Recording     Recording       T     T     Recording     Recording     Recording     Recording     Recording	Address     Sharry and	Redested turnaround time (circle)	Requested Completio	ate:		
Transmission     Transmission     Transmission     Condition     Sample_of- malerial       Tippe     Estimated     Friable     Condition     Sample_of- malerial     FialdRu       T     TSI MISC     Quantity     VIN     (SD D ND)     Imalerial     FialdRu       T     TSI MISC     Quantity     VIN     (SD D ND)     Imalerial     FialdRu       T     T     T     T     T     10300000     2     2     10300000       T     T     T     T     T     2     2     10300000       T     T     T     T     2     2     2     2       Cooking     T     T     2     2     2     2     2       T     T     T     2     2     2     2     2       Mind ET     Hind ET     1     2     2     2     2     2       Hind ET     Mind ET     2     2     2     2     2     2       Hind ET     Mind ET     1     2     2     2     2     2       Hind ET     Mind ET     1     2     2     2     2     2       Mind ET     Mind ET     Mind ET     1     2     2	Truncess Shorr Ret - Writerford CT       Siption     Type     Estimated     Filable     Condition     Sample_of     Filable       T     TSI MISC     Quantity     YN     (SD D NU)     menogeneous     Filable       T     TSI MISC     Quantity     YN     (SD D NU)     menogeneous       T     TSI MISC     Quantity     YN     (SD D NU)     menogeneous       T     TSI MISC     Quantity     YN     (SD D NU)     menogeneous       T     T     N     T     2     2     030145       T     T     N     T     2     2     030145       T     T     T     2     2     030145       T     T     2     2     2     2       T     T     2     2     2     2       T     T     2     2     2     2       T     T     2     2     2     2       T     T     2     2     2     2       T     T     2     2     2     2       T     T     2     2     2     2       T     T     2     2     2     2       T     T <t< td=""><td>3DV 5DY</td><td>0 0.01K 24 HK 48 HK</td><td>No. Samples Collec</td><td>ted .</td><td>R NOV</td></t<>	3DV 5DY	0 0.01K 24 HK 48 HK	No. Samples Collec	ted .	R NOV
ciption     Type     Estimated     Friable     Condition     Sample_of       T     TSI MISC     Quantity     YIN     (SD D ND)     Matterial       T     TSI MISC     Quantity     YIN     (SD D ND)     matterial       T     TSI MISC     Quantity     YIN     (SD D ND)     matterial       T     TSI MISC     Quantity     YIN     (SD D ND)     matterial       T     T     Z     Z     1030145       T     Z     Z     Z     1030145       T     Z     Z     Z     2     Z       T     Z     Z     Z     Z     1030145       T     Z     Z     Z     Z     1030145       T     Z     Z     Z     Z     Z       T     Z     Z     Z     Z     Z       T     Z     Z     Z     Z     Z       T     T     Z     Z     Z     Z       T     T     Z     Z     Z     Z       T     T     Z     Z     Z     Z       T     T     Z     Z     Z     Z       T     T     T     Z     Z	Calibration     Type Settimated T     Estimated No     Frable Condition     Sample-of- material       T     TSI MISC     Quantity     YiN     (SD D ND)     material       T     T     No     T     T     10000000       T     T     T     T     T     10000000000       T     T     T     T     T     1000000000000000000000000000000000000					ANEC -
T     malerial       T     a       T     a       T     b       <	T     matterial)       r.T     matterial)       Cooking     2       T     2	escriptio	Type Estimated S MISC Quantity		Sample_of	
Image: Contract of the second seco	Image: State of the state o	t			material)	AD those
Cooking     Cooking     2     2       T     Electronic set     2     2     2       T     1     2     2     2       T     1     2     2     2       T     1     2     2     2       T     1     2     2     2       T     1     1     2     2       T     1     1     2     2       T     1     1     2     2       T     1     1     2     2       T     1     1     2     2       T     1     1     2     2       T     1     1     1     1       T     1     1     1     1       T     1     1     1     1       T     1     1     1     1       T     1     1     1     1       T     1     1     1     1   <	Cooking     Cooking     2     2       T     T     2     2       T     T     2     2       T     T     2     2       T     T     2     2       T     T     2     2       T     T     2     2       T     T     2     2       T     2     2     2       T     2     2     2       T     2     2     2       T     2     2     2       T     2     2     2       T     2     2     2       T     2     2     2       T     2     2     2       T     2     2     2       T     2     2     2       T     2     2     2       T     2     2     2       T     2     2     2       T     2     2     2       T     2     2     2       T     2     2     2       T     2     2     2       T     2     2     2       T     2     2     2    2				+-	
T     E     E     E       T     E     E     E     E       T     E     E     E     E       T     E     E     E     E       T     E     E     E     E       T     E     E     E     E       T     E     E     E     E       T     E     E     E     E       T     E     E     E     E       T     E     E     E     E       T     E     E     E     E       T     E     E     E     E       E     E     E     E     E       E     E     E     E     E       E     E     E     E     E       E     E     E     E     E       E     E     E     E     E       E     E     E     E     E       E     E     E     E     E       E     E     E     E     E       E     E     E     E     E       E     E     E     E     E       E     E     E     E     E <td>T     Electricity     Electrity     Electricity     Electricity</td> <td>Black Sak Under coating</td> <td></td> <td></td> <td></td> <td>328</td>	T     Electricity     Electrity     Electricity     Electricity	Black Sak Under coating				328
T     2     2       Sr 4     2     2       Sr 4     2     2       Hud FT     2     2       Hud FT     2     2       Mud FT     2     2       Mutual FT     2     2<	T     Electricity     Electricity     Electricity     Electricity       F     F     Electricity     Electricity     Electricity       Huid ET     2     2     2     2       Huid ET     2     2     2     2       Huid ET     2     2     2     2       Muid ET     2     2	12" With FT		,		338
If Flooring     Image: Solution of the solution of t	Freenrish     Efferrish     Endelight     Endel	Yellow Mashe for I			-	346
Minul FT     2     2       Minul FT     <	Area     Initial ET     Initial ET     Initial ET     Initial ET       Area     Initial ET     Initial ET     Initial ET       Area     Initial ET     Initial ET     Initial ET       Area     Initial ET     Initial ET     Initial ET       Menderate alightwork     Initial ET     Initial ET     Initial ET       Menderate alightwork     Initial ET     Initial ET     Initial ET	Yellow and Blue Shirt Flooring				800 E
Hud ET     1     2     2       Mud Vallence     1     2     2       Mus Vallence     1     1     1	Hud FT     2     2       Minul FT     2     2       Manilue Internation     2     2       Manilie Inte	Adluste / backing 2. 4				368
The definition of the definitio	Image: Second	12 Matt 2				378
Mud FT     2     2       Pe-Rived FT     1     2     2       Pe-Rived FT     1     1     1       Performance     1     1     1       Primation     1	Hurd FT     2       Preduction     2       Prediction     2   <	mil I Diete Indomede HI			<u> </u>	384
Mr.J.F.1     L     L     L     L       P - Mucluyze HI Mr.J.wc     Deterioration (heavy-moderate-light-none)     Eriability (yes-no: hard-mod-soft surface)       Within reach-barely     Vibration (gym-music m-auditorium-inechanical rm-elevator-other)     Eriability (yes-no: hard-mod-soft surface)       Birtle static     Vibration (gym-music m-auditorium-inechanical rm-elevator-other)     Eriability (yes-no: hard-mod-soft surface)       Birtle static     Vibration (gym-music m-auditorium-inechanical rm-elevator-other)     Eriability (yes-no: hard-mod-soft surface)       Birtle static     Vibration (gym-music m-auditorium-inechanical rm-elevator-other)     Eriability (yes-no: hard-mod-soft surface)       Birtle static     Vibration (gym-music m-auditorium-inechanical rm-elevator-other)     Eriability (yes-no: hard-mod-soft surface)       Birtle static     Vibration (gym-music m-auditorium-inechanical rm-elevator-other)     Eriability (yes-no: hard-mod-soft surface)       Birtle static     Vibration (gym-music m-auditorium-inechanical rm-elevator-other)     Eriability (yes-no: hard-mod-soft surface)       Birtle static     Vibration (gym-music m-auditorium-inechanical rm-elevator-other)     Eriability (yes-no: hard-mod-soft surface)       Birtle static     Vibratic     Vibratic     Eriability (yes-no: hard-moderate-smooth)       Birtle static     Vibratic     Vibratic     Vibratic       Birtle static     Vibratic     Vibratic     Vibratic	Mr.J. F.     Image: State of the state of th	Druck must for tor-				396-336-
R - Rivelyze III Ricks     In 71/14       Markyze III Ricks     Deterioration (heavy-moderate-light-none)     Eriability (yes-no: hard-mod-soft surface)       Milly (within reach-barely     Vibration (sym-music m-auditorium-inechanical rm-elevator-other)     Berriers (pom antright-encices-transchalted)       Milly (within reach-barely     Vibration (sym-music m-auditorium-inechanical rm-elevator-other)     Berriers (pom antright-encices-transchalted)       arise (arise)     Vibration (sym-music m-auditorium-inechanical rm-elevator-other)     Berriers (pom antright-encices-transchalted)       arise (arise)     Vibration (sym-music m-auditorium-inechanical rm-elevator-other)     Berriers (pom antright-encices-transchalted)       arise (arise)     Milly (symenon (s	P-Muclyce HI Mr.     Mr.       Skinstyce HI Mr.     Deterioration (heavy-moderate-light-none)       Extension     Deterioration (heavy-moderate-light-none)       Extension     Deterioration (sym-music m-auditorium-fracehanical rm-elevator-other)       Extension     Berriers (prom sintight-enclosed-encoputated)       Extension     Extension       Extension     Berriers (prom sintight-enclosed-encoputated)       Extension     Extension       Extension     Extensin	12 light Orein Mothed FI				Pot
ytenslve-moderate-slight-none) <u>Deterforation</u> (heavy-moderate-light-none) <u>Illity</u> (within reach-barely <u>Vilbration</u> (sym-music m-auditorium-inechanical rm-elevator-other) e-ror (ar plenum - air shaft, <u>Air movement</u> (high-moderate-low) shaft - duct) <b>Po. W</b> Received By/Date: Received By/Date:	Event     Extension       Bill (within reach-barely contents)     Detertion (gym-music m-auditorium-inechanical m-elevator-other)       Bill (within reach-barely contents)     Event       e-not reachable)     Within reach-barely contents       Bill (within reach-barely contents)     Mit contents       Bill (within reach)     Mit contents <t< td=""><td>Te Va PLM Bospice Style - Analyse A</td><td>Bichan</td><td></td><td></td><td></td></t<>	Te Va PLM Bospice Style - Analyse A	Bichan			
xitensive-moderate-slight-none) <u>Deterioration</u> (heavy-moderate-light-none) <u>Illity</u> (within reach-barely <u>Vibration</u> (sym-music m-auditorium-inechanical rm-elevator-ohner) <u>dis</u> (air plenum - air shaft - <u>Air movement</u> (high-moderate-low) shaft - duct) <b>Received By/Date:</b> <b>Received By/Date:</b>	xytensive-moderate-slight-none)     Deterioration     (heavy-moderate-light-none)     Friability       Illy (within reach-barely     Vibration     (sym-music m-auditorium-mechanical rm-elevator-other)     Barriers       e-not reachable)     Mile (within reach-barely     Vibration     (sym-music m-auditorium-mechanical rm-elevator-other)     Barriers       diff. (within reach-barely     Vibration     (sym-music m-auditorium-mechanical rm-elevator-other)     Barriers       diff. (within reach-barely     Vibration     (high-moderate-low)     Lexture       htt: - duct)     Arrowennent (high-moderate-low)     Lexture       No. W     Received By/Date:     Received By/Date:					
shaft - duct) Co. // Received By/Date: Received By/Date:	Shaft - duct) an and - All Rovement (high-moderate-low) Iexture Co. // Received By/Date: Received By/Date:		<u>Deterioration</u> (heavy-moderate-light-non <u>Vibration</u> (gym-music <i>m</i> -auditorium-mec	Inical Im-elevator-other)	<u>ability</u> (yes-no; hard-mod-sc <u>triers</u> (perm alrtight-enclose	oit surface) J-encensulated)
Received By/Date:	Received By/Date:		<u>Air movement</u> (high-moderate-low)		dure (rough-pitted-moderate	-smooth)
		10:30-11	Received By/Date: Received By/Date:	Jul	11/4/14/10	2342

OrderID: 031442544

Page 5 Of 10

.

ļ

	-	Page_6 of _10	03 14 4 2 5 4 4 East Hartford, CT 06108	(860) 282-9924 Fax: (860) 282-9924		0020 20069			No. Samples Collected	NO		(SD D ND) (homogeneous Field Number 2)	2 2 1030140 H	;; p: 	3	2 2 438	RUN BUL	2 2 45A	 2 2 470	418	1001 - Z Z	644 C :		1 1/14	L		<u>Barriers</u> (perm airtighi A feature (muchana	active ich HAMUN INFORM	
(		<b>BULK SAMPLE LOG</b>		Client Name:	Project No./Task No.:	Project Manager		3 HR 6 HP 71 UP 15.20	24 JH 48 HR	Materbar, Char Rd - Waterbard, CT		TSIMISC	The filler of the filler										lokes AU CV 1	Servin	<b>[</b>		-	Received By/Date: Received By/Date:	P
		Shaping the Future	F	2 - 13 m	1 - 20+		Y	Lab Name: EMSI Regested turnaround time (c	ame and		Material Descriptio	211 Xilow Mashe Ge 124 1.1 4	224 17"P.J.CT		215 relies Meshe tor-1	50196 Shuet Plaoring	- Adwerve/backing ]	223 Yillew With Black Sunt Flearing	Corridor 233 White Floor bush - 6- 000	229 Setter Gampered Ser 411 plashe		Comments	MUCH TE VIA PLM BOSHUE Stor - ANOLI	Notes Damage Factors:	5	Proximity (<1ft- 1-6ft- >6ft) <u>Ventilation</u> (yes-no; ff yes,	(yes)	Relinquished By/Date:	or reverse and multilemplates and FormatAsbestostAsbestos Buik Sample Form.doc

į.

1

OrderID: 031442544

Т

Т

Orde	riD.	031442544	±							ł	
	Page Z of 10	290 Roberts Street, Suite 301 East Hartford, CT 06108 (860) 282-9924 Fax: (860) 282-9926	6900	MANHATT RECEIVEL	01		1000 C	1989 2269 2269	5000 5000 5000 5000 5000 5000 5000 500		M 11/1 JUCA H
(	BULK SAMPLE LOG	Client Name: CT-DPN	1.0020 heli	TSI MISC Quantity YIN (SD D MD)						eavy-moderate-light-none) nusic m-suditorium-inechanical im-elevator-other; igh-moderate-iow) Sy/Date:	
Cardino:		IC Inspector: Style Dougles Stan Sales on No.: 287 994 493	Signature: Lab Name: EMSL Represent turnaround time (circle) Building: Murses Ham	Location Material Description 205 Veilow Grov Stur	Varkshop Proc F.Hings	<u>∞</u> – ]	vortuber 32.7 6" Which Floor The Yellow Mistre Dr. T	1 1	men Marche Congressed	(extensive-moderate-slight-none) DIIIt (within reach-barely le-not reachable) Uts (air plenum - air shaft - shaft - duct) <b>Co. //</b>	entry romanusbestos/Asbestos Buik Sample Form.doc

|--|

\_ \_ .

1 1 ,

OrderID: 031442544

-	Page 4 of 10	290 Roberts Street, Suite 301 East Hartford, CT 06108	(aou) 282-9924 Fax: (860) 282-9826	70010		EM				(homogeneous Field Number)	0/		824 C 4		0	~	2 2 7	2	487 2 3		2 2	803	hittin	مرمد (yes-no; hard-mod-soft surface)	<u>warrers</u> (perm alritght-enclosed-encapsulated) Texture (rough-pitted-moderate-smooth)	1/1/14 D:03 4 4		A interior 74 car
(***	BULK SAMPLE LOG	031442544	Client Name: CT-DPV	No.: 61,22573.0070	d. Gennell	January Completio	No. Samples Collected	5	Friable Condition	(QN Q QS) N/A Annuary												*		N-rrore) n-mechanical rm-elevator-other)	V	Received By/Date:		
<b>Cardno</b> ° ATC			- Shen Salag			Reorested turnaround time (circle) 3 HR 6		2040. acontest	Material Description	Interner Bozer Insulation	Fire Brick - incinerator	Murkel & I	Wehr Task insultan	Red - Real	Fullers 11 6	the loss of the second france quality	XIM THAT AND THAT AND A SALAN	Jether Compress for Query File	struct for Quarry fell	Poor Frank Warny Door Frank Window Gluss		when we have the builder All Destand	<u>Water</u> (extensive-moderate-siight-none)	utur (strit-Jefft) <u>Accessibility</u> (within reach-barely reachable-not reachable) <u>liation</u> (yes-no; if yes, <u>Air conduits</u> (air pienum - air shaft -	ŕ		ų	
S	Shaping	Cardno ATC Inspector: CLur, A.	Accreditation No.:	Signature:		Lab Name: EMSI	Building: NUrses Home	Location	2 7 9	DONE ROOM	Pag	L_	to high Tink Room	Beiler Room	10	1 1	Į	3	1	BABARANT - Ray Door Bar - That	Huch 22-V	Notes Demona Economic	ğ		Relinquished By/Date: Relinquished By/Date:	8:BidgSciMdminiTemplates and Forms/Asbestos/Asbestos Bulk Sample Form.doc		

OrderID: 031442544

ATC Shaping the Future Cardno ATC Inspector: Steve Deuclos Accreditation No.: 287 Survey Date: 10.10.4		ILK SAI	BULK SAMPLE LOG	0G 03/4 H1544		290 Robe East Harl	290 Roberts Street, Suite 301 Fast Hartford, CT, 06108
01: 54.46 De 287					1. 1. 6. 7.	(860) 282	(860) 282-9924 Fax: (860) 282-9826
287 10.30-4	che Shan Salas	Client Name:		CT-DPV			
10.30.4		Project N	Project No./Task No.: 61.225-73,0020	1.225-73.	020	20069	
AKIN.		Project N	Project Manager:	contend. femel	el)		
Bed		Request	Requested Completion Date:	late:			
	ested turnaround time (circle) 3 HR	6 HR	24 HR 48 HR	No. S	Samples Collected	ted	EM\$ 14
Home	Address:	re Rd - Wet	Shore Rd - Waterford, CT				SL N NO
, Location	Material Description	Type S TSI MISC	Estimated Quantity	Friable Y/N	Condition (SD D ND)	Sample_of_ (homogeneous material)	I F
Sitte Door W	Doot Window Steams					ہم تم –	103014 10501
							1
		, , , ,	   	1	, , ,		, ,
Comments:					,		
	1 2 Chong a burn wayne and a wange 1	Swith In 12					
<u>Notes</u> Damage Factors: <u>Physical</u> (sig dmg-dmg-no dmg) Disturbance Factors: <u>Proximity</u> (<1ti- 1-6ti->6ti) <u>Ventilation</u> (yes-no; rf yes,	dmg-dmg-mo <u>Water</u> (extensive-moderate-slight-none) ft-1-6ft->6ft) <u>Accessibility</u> (within reach-barely reachable-not reachable) es-no; if yes, <u>Air conduits</u> (air pienum - air shaft -		<u>Deterioration</u> (heavy-moderate-light-none) <u>Vibration</u> (gym <sup>1</sup> -music <i>m</i> -euditorium-mechanical <i>m</i> -elevator-other) <u>Air movement</u> (high-moderate-low)	none) mechanical rm-eleva		<u>Eurobiliti</u> (yes-no: hard-mod-soft surface) <u>Barriers</u> (perm airtight-enclosed-encapsulated) <u>Texture</u> (rough-pilted-moderate-smooth)	od-soft, surface) (osed-encapsulated) rrate-smooth)
Relinquished By/Date:	eievator shatt - cuct)	Receive Receive	ا Received By/Date: Received Bv/Date:		1000	L MUH	10-22 Br
S:\BidgSci\Admin\Tempiates and Forms\Asbestos\Asbestos Bulk Sample Form.doc	ios Bulk Sample Form.doc				2	P	J 11/8 14 746 2

Ì

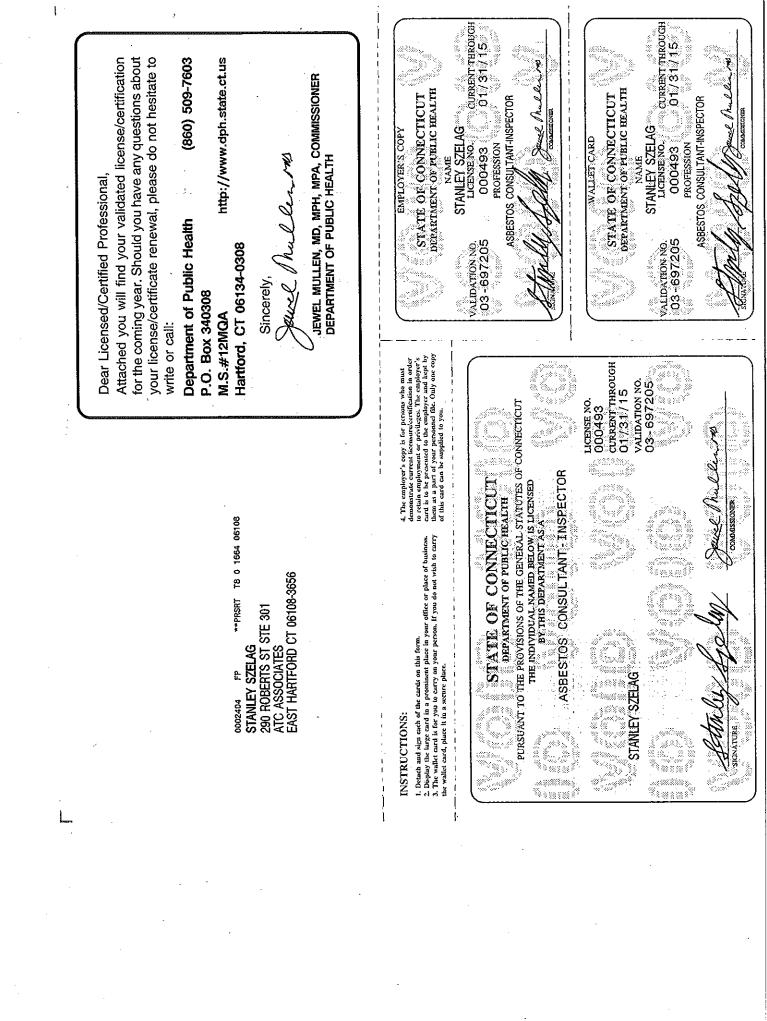
(

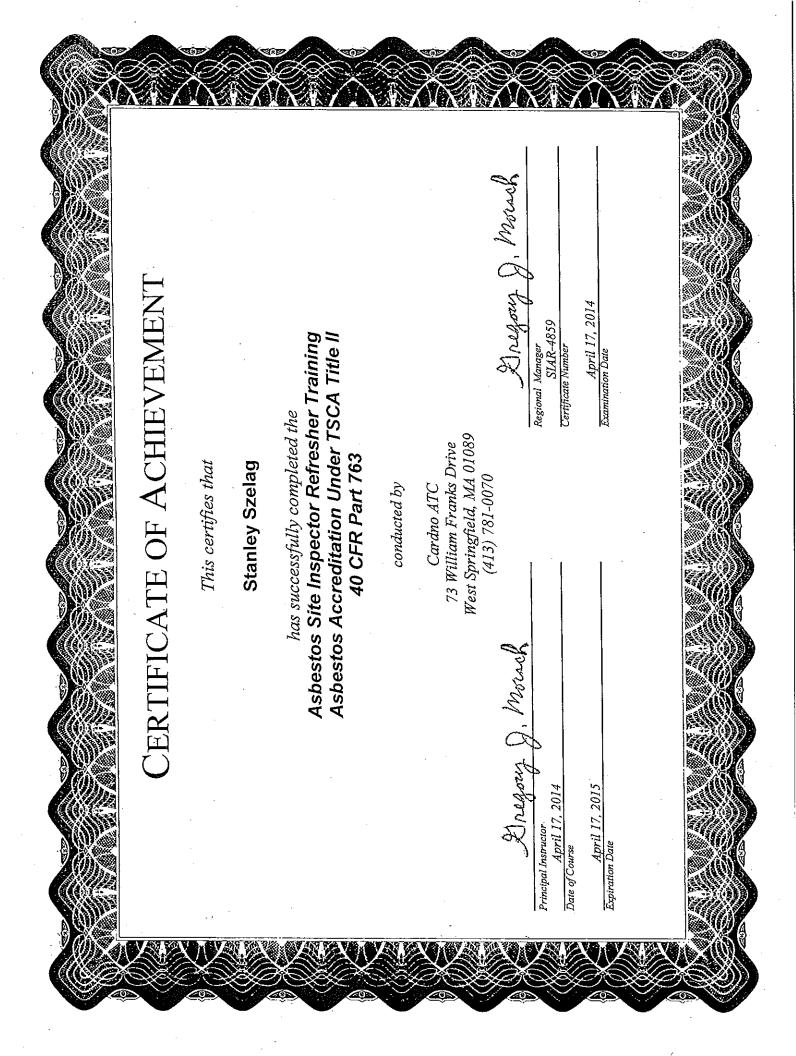
Page 10 Of 10

٢

. F APPENDIX A

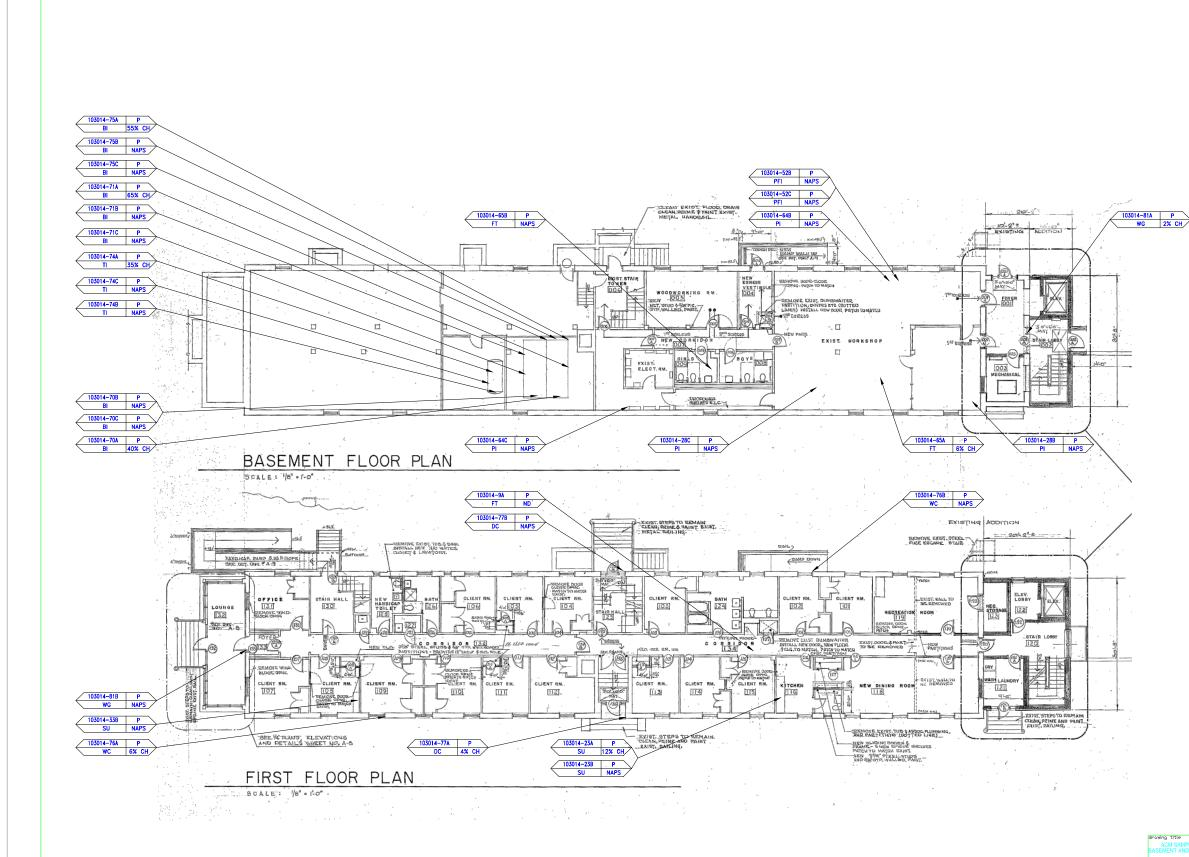
LICENSE AND CERTIFICATION

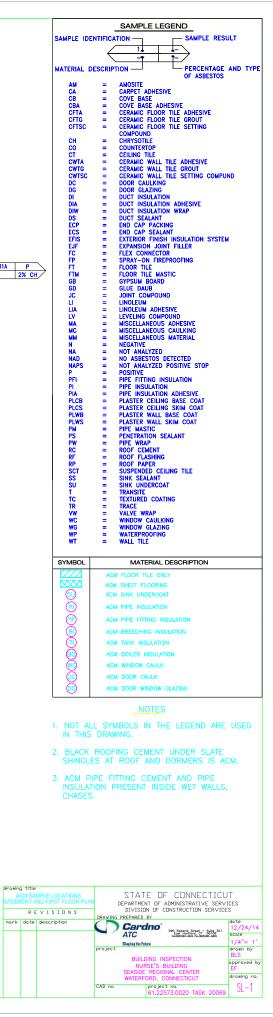


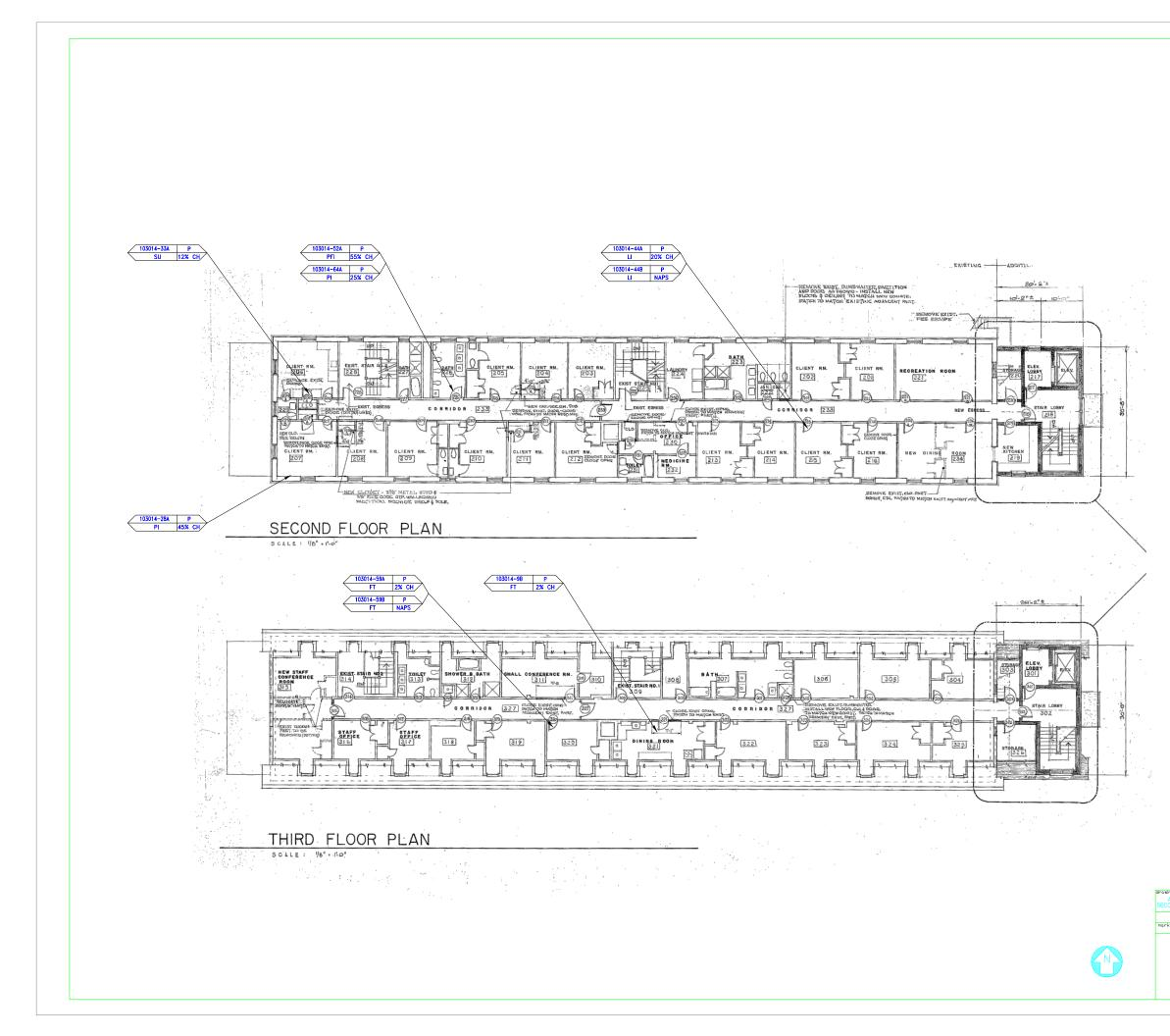


**APPENDIX B** 

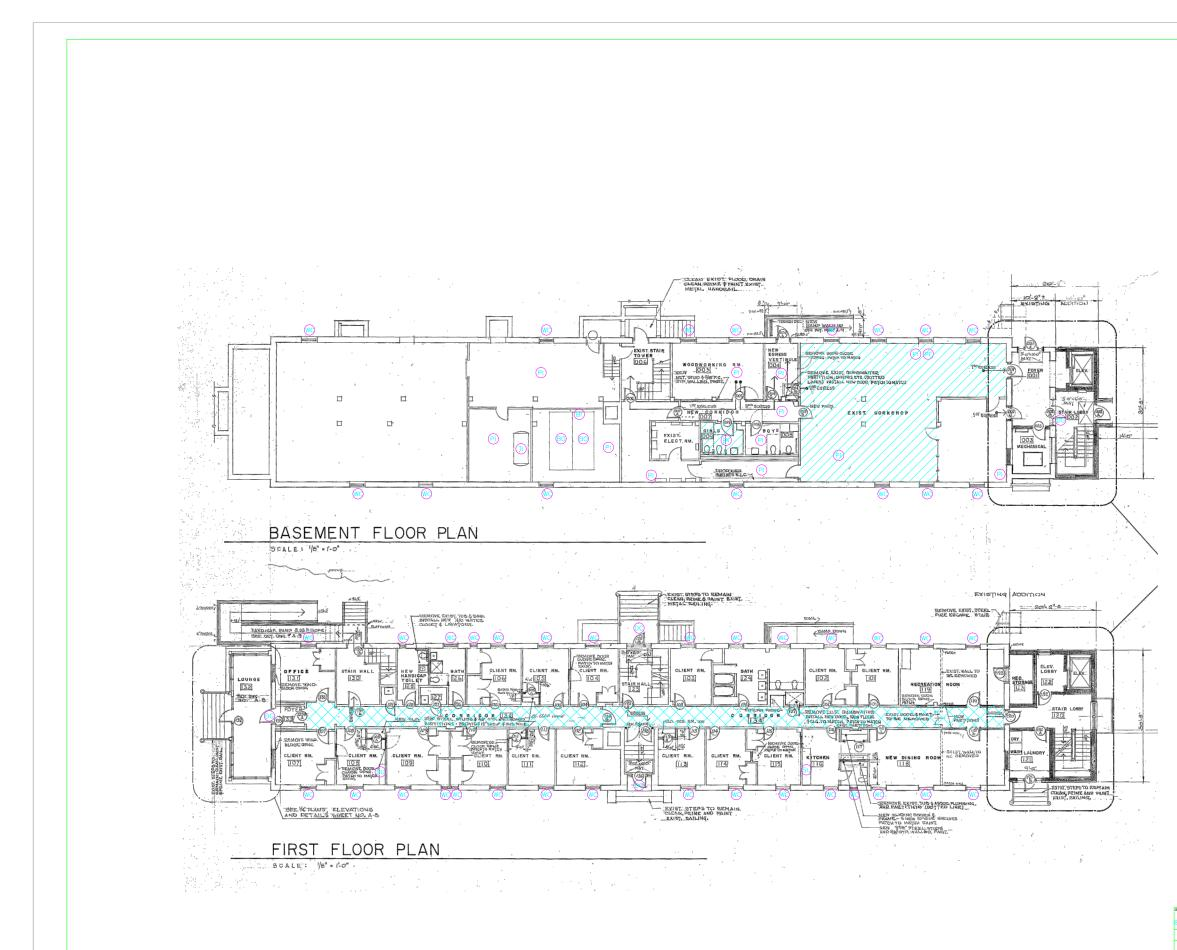
DRAWINGS



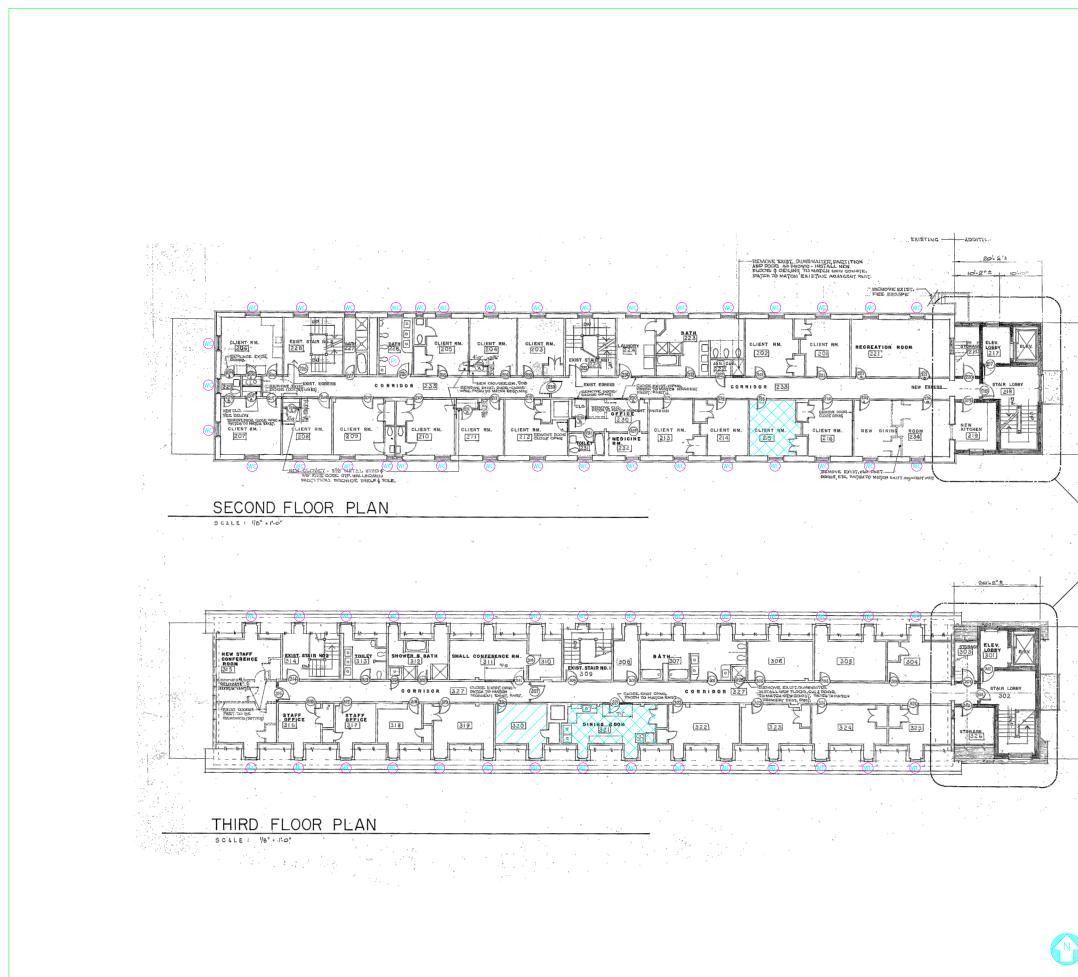




		SAMPLE LEGEND
	SAMPLE IDE	SAMPLE RESULT
		ESCRIPTION
	AM CA CB	= CARPET ADHESIVE
	CBA CFTA	= COVE BASE = COVE BASE ADHESIVE = CERAMIC FLOOR TILE ADHESIVE = CERAMIC FLOOR TILE GROUT
	CFTG CFTSC	= CERAMIC FLOOR TILE SETTING
	CH CO	COMPOUND = CHRYSOTILE = COUNTERTOP
	CT	= CEILING TILE = CERAMIC WALL TILE ADHESIVE
	CWTA CWTG CWTSC	= CEILING TILE = CERAMIC WALL TILE ADHESIVE = CERAMIC WALL TILE GROUT = CERAMIC WALL TILE SETTING COMPUND = DOOR CAUKING = DOOR GLAZING
	DC DG	= DOOR CAULKING = DOOR GLAZING = DUCT INSULATION
	DI DIA DIW	= DUCT INSULATION = DUCT INSULATION ADHESIVE = DUCT INSULATION WRAP
	DS ECP	= DUCT SEALANT = END CAP PACKING = END CAP SEALANT
	ECS EFIS	= EXTERIOR FINISH INSULATION SYSTEM
	EJF FC FP	= EXPANSION JOINT FILLER = FLEX CONNECTOR = SPRAY-ON FIREPROOFING
	FT	= FLOOR TILE = FLOOR TILE MASTIC
	FTM GB GD	= GYPSUM BOARD = GLUE DAUB
	JC	= JOINT COMPOUND = LINOLEUM
	LIA LV MA	= LINOLEUM ADHESIVE = LEVELING COMPOUND = MISCELLANEOUS ADHESIVE
	MC	= MISCELLANEOUS CAULKING = MISCELLANEOUS MATERIAL
	N NA	= NEGATIVE = NOT ANALYZED
	NAD NAPS P	= NO ASBESTOS DETECTED = NOT ANALYZED POSITIVE STOP = POSITIVE
	PFI PI	= PIPE FITTING INSULATION
	PIA PLCB	= PIPE INSULATION = PIPE INSULATION ADHESIVE = PLASTER CEILING BASE COAT
	PLCS PLWB	= PLASTER CEILING SKIM COAT = PLASTER WALL BASE COAT = PLASTER WALL SKIM COAT
	PLWS PM PS	= PLASTER WALL SKIM COAT = PIPE MASTIC = PENETRATION SEALANT
	PW RC	= PIPF WRAP
	RF RP	= ROOF CEMENT = ROOF FLASHING = ROOF PAPER
	SCT SS	= SUSPENDED CEILING TILE = SINK SEALANT = SINK UNDERCOAT
	SU T TC	= SINK UNDERCOAT = TRANSITE = TEXTURED COATING
	TR	= TRACE = VALVE WRAP
	WC WG	= WINDOW CAULKING = WINDOW GLAZING
	WP WT	= WATERPROOFING = WALL TILE
	SYMBOL	MATERIAL DESCRIPTION
		ACM FLOOR TILE ONLY ACM SHEET FLOORING
	0	ACM SINK UNDERCOAT
	<b>P</b>	ACM PIPE INSULATION
	(PF) (B)	ACM PIPE FITTING INSULATION ACM BREECHING INSULATION
		ACM TANK INSULATION
	<u> </u>	
		ACM WINDOW CAULK ACM DOOR CAULK
	õ	ACM DOOR WINDOW GLAZING
	I	NOTES
		LL SYMBOLS IN THE LEGEND ARE USED
		DRAWING.
		ROOFING CEMENT UNDER SLATE ES AT ROOF AND DORMERS IS ACM.
		IPE FITTING CEMENT AND PIPE
	INSULAT CHASES	TION PRESENT INSIDE WET WALLS,
tle SAMPLE	LOCATIONS	STATE OF CONNECTICUT
SAMPLE	LOCATIONS RD FLOOR PLANS S I D N S	DEPARTMENT OF ADMINISTRATIVE SERVICES DIVISION OF CONSTRUCTION SERVICES
SAMPLE	SIDNS	DEPARTMENT OF ADMINISTRATIVE SERVICES DIVISION OF CONSTRUCTION SERVICES DRAVING PREPARED BY Cardino' TO Batta State - State 11/2/24/14
SAMPLE AND TH∥ REVI	SIDNS	DEPARTMENT OF ADMINISTRATIVE SERVICES DIVISION OF CONSTRUCTION SERVICES DRAVING PREPARED BY Carcino Social Methods Social Methods
SAMPLE AND TH∥ REVI	SIDNS	DEPARTMENT OF ADMINISTRATIVE SERVICES DEVINE PREPARED BY DO Carcino 100 America Service - 201, 501 ATTC 200 America Service - 201, 501 Project BUILDING INSPECTION BUILDING INSPECTION
SAMPLE AND THI	SIDNS	DEPARTMENT DF ADMINISTRATIVE SERVICES DEVINO PREPARED BY Carcino 200 American Services Department Prepared By Carcino 200 American Service - Selva 30 Project BUILDING INSPECTION NURSE'S BUILDING SESSIDE REGIONAL CENTER BUILDING INSPECTION NURSE'S BUILDING EFF
SAMPLE AND THI	SIDNS	DEPARTMENT OF ADMINISTRATIVE SERVICES DEVINO PREPARED BY DO Carchoo ATC 200 Rent Administrative Services Devino Prepared By Devino Prepared By Service Prepared By Devino Prepared By Service Prepared By Devino Prepared By Service P



SAMPLE IDENTIFICATION SAMPLE RESULT WATERIAL DESCRIPTION PERCENTAGE AND TYP OF ASBESTOS AM = AMOSITE CB = COVE BASE CB = COVE BASE CGB = COVE BASE CGB = COVE BASE CGB = COVE DASE CGB = COVE CALLENCE CGF = CERANCE WALL THE ADHESIVE CGF = COVE CALLENCE DG = DOOR GLAZING DI = DUCT INSULATION WAPAP DS = DUCT SEALANT ECS = END CGF PACKINF ECS = END CGF PACKINF EFF = EFFANON JOINT FUER FF = FFANON THEERROOTING FF = FFANON THEERROOTING FF = FFANON THE MASTIC GB = COVENDAR GB = COVENDAR GC = JOOR THE MASTIC GB = COVENDAR GC = UNCE CAMPACINF FF = FFANON THEERROOTING FF = FFANON THE MASTIC GB = COVENDAR GD = GULE DABE JC = JOINT COMPOUND LL = LINCLEUM MA = MISCELLANEOUS CAUKING MM = NO ASBESTOS DETECTED NAD = NO ASBESTOS DETECTED NAD = NO ASBESTOR DETECTED NAD = NO ASBESTOR DETECTED MAD = NO ASBESTOR THE MAIL SKIM COAT PH = PHFE INSULATION MA = MINDOW CAUKING WF = VALVE WRAP MC = WINDOW CAUKING WF = WALL THE ONLY ACM SHEET FLOORING ACM SHEET FLOORING MA = WINDOW CAUKING WF = WALL STREE COLING SIME COAT MA = WINDOW CAUKING WF = WALL STREEROOFING MA = MINDERECAT ACM SHEET FLOORING ACM SHEET FLOORIN	MATERIAL DESCRIPTION       PERCENTAGE AND TYP OF ASBESTOS         AM       =       CAMPET ADRESIVE CF A       =       CASESTOS         CA       =       CAMPET ADRESIVE CF A       =       CASESTOS         CFTA       =       COVE BASE COVE DASE COVE DASE COVE DASE COVE OF THE COVE THE ADRESIVE CFTG       =       CENTIC COMPOUND         CH       =       CHEVIC FLOOR THE ADRESIVE CFTG       =       CENTIC COMPOUND         CH       =       CHEVIC FLOOR THE ADRESIVE COVEC       =       COMPOUND         CH       =       CHEVIC FLOOR THE ADRESIVE COVEC       =       COMPOUND         CH       =       CHEVIC FLOOR THE ADRESIVE COVEC       =       COMPOUND         CH       =       DUCT INSULATION ADRESIVE DIW       =	MATERIAL DESCRIPTION       PERCENTAGE AND TYP OF ASSESTOS         MA       =       CAMPET ADLESIVE CBA       COVE BASE CBA       COVE BASE COVE THE ADLESIVE CFTG       COVE CASE CFTA         CFTA       CERANIC FLOOR THE ADLESIVE CFTG       CERANIC FLOOR THE ADLESIVE CFTG       CERANIC FLOOR THE ADLESIVE CFTG         CFTA       CERANIC WALL THE ADLESIVE CWTG       CERANIC WALL THE ADLESIVE CWTG       CERANIC WALL THE ADLESIVE CWTG         CWTG       C CERANIC WALL THE ADLESIVE CWTG       CERANIC WALL THE ADLESIVE CWTG       CERANIC WALL THE ADLESIVE CWTG         CWTG       C CERANIC WALL THE ADLESIVE CWTG       COVE DOOR CAULKING         DG       DOOR CAULKING       DOOR CAULKING         DG       DOUT INSULATION ADLESIVE DIV       DUCT INSULATION WARP         DS       DUCT INSULATION WARP       STEM         EFS       EXPANSION JOINT FILLER       FILOR FILSIN MISSILATION SYSTEM         EFF       EFS       EXPANSION JOINT FILLER         FT       FLOOR THE MASTIC       GB         GB       G CYPSWIND       ADLESINE         JC       JOINT COMPOUND       ADLESINE         JA       LINOLEDIM       EXPENDED CONTECTOR         FT       FLOOR THE MASTIC       GB         JC       JOINT CAURCING       ADLESINE <td< th=""><th></th><th>SAMPLE LEGEND</th></td<>		SAMPLE LEGEND
MATERIAL DESCRIPTION       PERCENTAGE AND TYP         AM       =       AMOSITE         CA       =       CARPET ADHESIVE         CB       =       COVE BASE         CH       =       CERMIC FLOOR TILE ADHESIVE         CTC       =       CERMIC FLOOR TILE ADHESIVE         CTC       =       CERMIC FLOOR TILE ADHESIVE         CTC       =       CERMIC VALL TILE ADHESIVE         CWTA       =       CERMIC WALL TILE ADHESIVE         CWTSC       =       CERMIC WALL TILE ADHESIVE         CWTSC       =       CERMIC WALL TILE ADHESIVE         DW       DOUT INSULATION       WAPAP         DB       =       DUCT INSULATION         DW       DOUT INSULATION WAPAP       DUCT INSULATION         CWTSC       =       CERMIC TOOR TILE MASTIC         GB       =       OPTOR TILE MAS	MATERIAL DESCRIPTION       PERCENTAGE AND TYP         AM       = AMOSITE         CA       = CAPET ADHESIVE         CB       = COVE BASE         CHA       = COVE THE ADHESIVE         CRA       = COVE BASE         CHA       = COVE BASE         CA       = CERMIC MALL TILE ADHESIVE         CWTA       = CERAMIC WALL TILE GRUT         CWTA       = CERAMIC WALL TILE GRUT         CWTA       = CERAMIC WALL TILE GRUT         DG       = DOOR GLAZING         DI       = DUCT INSULATION ADHESIVE         OK       = DUCT INSULATION ADHESIVE         DIA       = DUCT INSULATION ADHESIVE         DIA       = DUCT INSULATION ADHESIVE         FIS       = EXTERIOR FINISH INSULATION SYSTEM         EJF       = EXTERIOR FINISH INSULATION SYSTEM         FIS       = CENERATION         GB       = GUE ADHESIVE         JC       = JOINT COMPOIND         LI       = LINDILIMA	MATERIAL DESCRIPTION       PERCENTAGE AND TYP         AM       =       CARPET ADJESNYE         CBA       =       COVE BASE         CBA       =       COVE DASE         CBA       =       COVE DASE         CBA       =       COVE DASE         CBA       =       COVENDIAL         CO       =       COUNTERTOP         CT       =       CERANIC WALL TILE ADRESIVE         CWTA       =       CERANIC WALL TILE ADRESIVE         CWTA       =       CERANIC WALL TILE ADRESIVE         CWTSC       =       CERANIC WALL TILE ADRESIVE         CWTSC       =       COUNTRETOP         CT       =       DOOR GLAZING         DIG       =       DOOR TILE MASTIC	SAMPLE IDE	
OF ASBESTOS           AM         =         ANOSITE           CA         =         COVE BASE           CB         =         COVE BASE           CFTA         =         CERANIC FLOOR TILE GAPLESIVE           CFTG         =         CERANIC FLOOR TILE ADHESIVE           CFTG         =         CERNATIC FLOOR TILE ADHESIVE           CCTG         =         COUNTERTOP           CTT         =         CERNATIC WALL TILE ADHESIVE           CWTG         =         CERNATIC WALL TILE ADHESIVE           CWTG         =         CERNATIC WALL TILE ADHESIVE           CWTG         =         DOOR CAULKING           DI         =         DUCT INSULATION ADHESIVE           DW         =         DUCT INSULATION ADHESIVE           DW         =         DUCT INSULATION ADHESIVE           ECP         =         EDA SEALANT           ECP         =         DUCT INSULATION ADHESIVE           CT         =         FLOCO TILE           FF         =         EXTERIOR FINISIA           FF         =         SEALANT           ECP         =         END CASTRESON JOINT FILLER           FC         =         FLEX CONNECTOR	OF ASBESTOS       AM     =     CAMPET ADRESIVE       CA     =     COVE BASE       CBA     =     COVE BASE       CFTA     =     CERANIC FLOOR TILE SOFTING       CFTSC     =     CERANIC FLOOR TILE SOFTING       CTTSC     =     CERANIC FLOOR TILE SOFTING       CTTSC     =     CERANIC FLOOR TILE SOFTING       COTTSC     =     CERANIC FLOOR TILE ADRESIVE       COTTSC     =     CERANIC WALL TILE ADRESIVE       CWTSC     =     CERANIC WALL TILE ADDRESIVE       OW     =     DUOT INSULATION ADDRESIVE       DW     =     DUOT INSULATION WARP       DS     =     DUOT SALANT       ECP     =     EXANT       ECP     =     EXANT       ECP     =     DUOT INSULATION ADDRESIVE       DW     =     DUOT INSULATION ADDRESIVE       DW     =     DUOT INSULATION ADDRESIVE       CCP     =     EXTERNOR FINISH INSULATION SYSTEM       ELF     =     CRANNIC COMPOUND       LI     =     LINOLEUM ADDRESIVE       VC     =     GUE DAUG       GB     =     GUE DAUG       GB     =     GUE DAUG       GB     =     GUE DAUG       JL </td <td>OF ASESTOS           AM         = CAMPET ADHESIVE           CA         = COVE BASE           CBA         = COVE BASE           CFTA         = CERANIC FLOOR TILE GAPLESIVE           CFTS         = CERANIC FLOOR TILE GAPLESIVE           CFTS         = CERANIC FLOOR TILE GAPLESIVE           CFTS         = CERANIC FLOOR TILE ADHESIVE           COVE         = COUNTERTOP           CT         = CERANIC WALL TILE ADHESIVE           CWTS         = CERANIC WALL TILE ADHESIVE           OW         = DUCT INSULATION ADHESIVE           DW         = DUCT INSULATION ADHESIVE           CT         = FLOOR TILE           FTS         = EXTERIOR FINISH INSULATION SYSTEM           EVF         = EVASTIC COMPOUND           LI         = LINOCLUM ADHESIVE           CV         = GOOT TILE           FTM         = FLOOR TILE           FTM         = FLOOR TILE           CC         = GUNCLINATION           CC         = GUNCLINATION           CC         = GUNCLANNESINGUNICIDIN</td> <td></td> <td></td>	OF ASESTOS           AM         = CAMPET ADHESIVE           CA         = COVE BASE           CBA         = COVE BASE           CFTA         = CERANIC FLOOR TILE GAPLESIVE           CFTS         = CERANIC FLOOR TILE GAPLESIVE           CFTS         = CERANIC FLOOR TILE GAPLESIVE           CFTS         = CERANIC FLOOR TILE ADHESIVE           COVE         = COUNTERTOP           CT         = CERANIC WALL TILE ADHESIVE           CWTS         = CERANIC WALL TILE ADHESIVE           OW         = DUCT INSULATION ADHESIVE           DW         = DUCT INSULATION ADHESIVE           CT         = FLOOR TILE           FTS         = EXTERIOR FINISH INSULATION SYSTEM           EVF         = EVASTIC COMPOUND           LI         = LINOCLUM ADHESIVE           CV         = GOOT TILE           FTM         = FLOOR TILE           FTM         = FLOOR TILE           CC         = GUNCLINATION           CC         = GUNCLINATION           CC         = GUNCLANNESINGUNICIDIN		
CA       =       CARET ADJESIVE         CBA       =       CCVE BASE         CFTA       =       CERAMIC FLOOR TILE ADJESIVE         CFTBC       =       CERAMIC FLOOR TILE ADJESIVE         CFTBC       =       CERAMIC FLOOR TILE SETTING         CO       =       COUNTERTOP         CT       =       CERAMIC WALL TILE ADJESIVE         CWTA       =       DEGUT INSULATION ADJESIVE         DW       =       DUCT INSULATION WAP         DW       =       DUCT INSULATION ADJESIVE         ECP       =       END CAP PACKING         EGB       =       DUCT INSULATION ADJESIVE         FT       =       FURANISON JOINT FILLER         FT       =       CERACINY       FURANISON JOINT FILLER         FT       = <td>CA       =       COVE BASE         CBA       =       COVE BASE         CFTA       =       CERAMIC FLOOR TILE ADHESIVE         CFTG       =       CERAMIC FLOOR TILE ADHESIVE         CTTG       =       CERAMIC FLOOR TILE ADHESIVE         COMPOUND       C       COMPOUND         CTTG       =       CERAMIC WALL TILE ADHESIVE         CWTA       =       CERAMIC WALL TILE ADHESIVE         DW       =       DUCT INSULATION ADHESIVE         DW       =       DUCT INSULATION ADHESIVE         DW       =       DUCT INSULATION ADHESIVE         EVE       =       END CAP FACKING         EVE       =       EVE ADUB         CC       =       FILE ADUB         CC       =       FILE ADHESIVE         LIA       =       LINOE TILE ADHESIVE</td> <td>CA       =       COVE BASE         CBA       =       COVE BASE         CFTA       =       CRAMIC FLOOR TILE ADHESIVE         CFTG       =       CERAMIC FLOOR TILE ADHESIVE         CTTC       =       CERAMIC FLOOR TILE GROUT         CTTC       =       CERAMIC WALL TILE ADHESIVE         CWTA       =       DUCT INSULATION WRAP         DB       =       DUCT INSULATION WRAP         DB       =       DUCT INSULATION ADHESIVE         LIF       =       ENDATAON TILE REPROFINE         FT       =       FLOR TILE ADATIC         CG       =       MATERISON JOINT FILER         FT       =       C</td> <td></td> <td>OF ASBESTOS</td>	CA       =       COVE BASE         CBA       =       COVE BASE         CFTA       =       CERAMIC FLOOR TILE ADHESIVE         CFTG       =       CERAMIC FLOOR TILE ADHESIVE         CTTG       =       CERAMIC FLOOR TILE ADHESIVE         COMPOUND       C       COMPOUND         CTTG       =       CERAMIC WALL TILE ADHESIVE         CWTA       =       CERAMIC WALL TILE ADHESIVE         DW       =       DUCT INSULATION ADHESIVE         DW       =       DUCT INSULATION ADHESIVE         DW       =       DUCT INSULATION ADHESIVE         EVE       =       END CAP FACKING         EVE       =       EVE ADUB         CC       =       FILE ADUB         CC       =       FILE ADHESIVE         LIA       =       LINOE TILE ADHESIVE	CA       =       COVE BASE         CBA       =       COVE BASE         CFTA       =       CRAMIC FLOOR TILE ADHESIVE         CFTG       =       CERAMIC FLOOR TILE ADHESIVE         CTTC       =       CERAMIC FLOOR TILE GROUT         CTTC       =       CERAMIC WALL TILE ADHESIVE         CWTA       =       DUCT INSULATION WRAP         DB       =       DUCT INSULATION WRAP         DB       =       DUCT INSULATION ADHESIVE         LIF       =       ENDATAON TILE REPROFINE         FT       =       FLOR TILE ADATIC         CG       =       MATERISON JOINT FILER         FT       =       C		OF ASBESTOS
CTTA       =       CERAMIC FLOOR THE ADMESIVE         CTTSC       =       CERAMIC FLOOR THE SETTING         COMPOIND       C       CONTRETOP         CT       =       CERAMIC WALL THE ADMESIVE         CWTA       CERAMIC WALL THE ADMESIVE         CWTG       =       CERAMIC WALL THE ADMESIVE         CWTG       =       CERAMIC WALL THE SETTING COMPUND         DC       =       DOOR CAULKING         DI       =       DUCT INSULATION ADMESIVE         DW       =       DUCT INSULATION WEAP         DS       =       DUCT SELAAT         ECF       =       END CAP SEALANT         ECF       =       EXTERIOR FINISH INSULATION SYSTEM         ECF       =       EXTERIOR THE ADMESIVE         G0       =       GUT THE CONTUCTOR         FT       =       FLOOR THE         FT       =       FLOOR THE         FT       =       FLOOR THE MASTIC         G0       =       GUT STEAR CELINE         G0       =	CFTA       =       CERAMIC FLOOR TILE GROUT         CFTSC       =       CERAMIC FLOOR TILE GROUT         CFTSC       =       CERAMIC FLOOR TILE GROUT         COT       =       CERAMIC WALL TILE ADHESIVE         CWTA       =       CERAMIC WALL TILE ADHESIVE         CWTG       =       CERAMIC WALL TILE ADHESIVE         CWTG       =       CERAMIC WALL TILE SUTTING COMPUND         DC       =       DOOR CAULING         DG       =       DUCT INSULATION ADHESIVE         DW       =       DUCT INSULATION ADHESIVE         DW       =       DUCT INSULATION WEAP         DS       =       DUCT SEALANT         ECF       =       ENDIC ACAP SEALANT         ECF       =       ENDIC ADABISION JOINT FILLER         FF       =       FOOR TILE MASTIC         GB       =       GYPSUM BOARD         GD       =       LINDLEUM         LI       =       LINDLEW         LI       =       LINDLEUM ADHESIVE         LV       =       EVELOS TILE ADHESIVE         LV       =       LINDLEUM         LA       =       LINDLEW         GB       =       GYPACIN	CTTA       =       CERAMIC FLOOR THE ADMESIVE         CTTSC       =       CERAMIC FLOOR THE SETTING         COMPOIND       C       CONTRETOP         CT       =       CERAMIC WALL THE ADMESIVE         CWTA       CERAMIC WALL THE ADMESIVE         CWTG       =       CERAMIC WALL THE ADMESIVE         CWTG       =       CERAMIC WALL THE SETTING COMPUND         DC       =       DOOR CAULKING         DG       =       DUCT INSULATION ADMESIVE         DW       =       DUCT INSULATION MARP         DS       =       DUCT INSULATION WEAP         DS       =       DUCT SEALANT         ECF       =       END CAP SEALANT         EFF       =       SPACTON FILE MASTIC         GB       =       GUTT TOMPOND         LI       =       LINDLEUM         LA       =       LINDLEUM ADMESIVE         LV       =       LINDLEUM ADMESIVE	CA	= CARPET ADHESIVE
CTSC       =       CERAMIC FLOOR THE SETTING COMPOUND         CH       =       CHRYSOTHE         CO       =       COUNTERTOP         CT       =       CERAMIC WALL THE ADHESIVE         CWTG       =       CERAMIC WALL THE ADHESIVE         CWTG       =       CERAMIC WALL THE SETTING COMPUND         DC       =       DOOR CAULKING         DB       =       DUCT INSULATION ADHESIVE         DW       =       DUCT INSULATION ADHESIVE         DW       =       DUCT SEALANT         ECP       =       END CAP SEALANT         ETF       =       SEXTENSON JOINT FILLER         FF       =       SEXTENSON JOINT FILLER         FF       =       SEXTENSON JOINT FILLER         CC       =       FILS CONNECTOR         FF       =       SEXTENSON JOINT FILLER         G0       =       GUT TO COMPOUND         L1       =       LINDLEUM         L4       =       LINDLEUM ADHESIVE         WA       =       MISCELLANEOUS ADHESIVE         MA       =       MISCELLANEOUS ADHESIVE         MA       =       MOT ADHESIVE         WA       =       COMERINE CO	CTSC       =       CERAMIC FLOOR THE SETTING COMPOUND         CH       =       CHRYSOTHE         CO       =       COUNTERTOP         CT       =       CERAMIC WALL THE ADHESIVE         CWTG       =       CERAMIC WALL THE ADHESIVE         CWTG       =       CERAMIC WALL THE SETTING COMPUND         DC       =       DOOR CAULKING         DI       =       DUCT INSULATION ADHESIVE         DW       =       DUCT INSULATION ADHESIVE         DW       =       DUCT INSULATION ADHESIVE         DW       =       DUCT SEALANT         ECS       =       EACAP FACING         CC       =       FILSICONFICTOR         FF       =       SPRAY-ON FIREPROFING         FT       =       FILOR THE MASTIC         GB       =       GYPSUM BOARD         GJ       =       JOINT COMPOUND         LI       =       LINOLEUM ADHESIVE         LV       =       LEVELING COMPOUND         LI       =       LINOLEUM ADHESIVE         MA       =       MOT ADALIZED         MA       =       MOT ADALIZED         MA       =       MOT ADHESIVE	CTSC       =       CERAMIC FLOOR THE SETTING COMPOUND         CH       =       CHRYSOTHE         CO       =       COUNTERTOP         CT       =       CERAMIC WALL THE ADHESIVE         CWTG       =       CERAMIC WALL THE ADHESIVE         CWTG       =       CERAMIC WALL THE SETTING COMPUND         DC       =       DOOR CAULKING         DI       =       DUCT INSULATION ADHESIVE         DW       =       DUCT INSULATION ADHESIVE         DW       =       DUCT SEALANT         ECS       =       END CAP SEALANT         ET       =       EXTEMOR FILLER         FF       =       SEALANT         EDF       =       SEALANT         ECS       =       DOR CAULKING         GO       =       LINDEEN       NULLION ADHESIVE         ELF       =       EXTERNOR THE MASTIC       SS         GO       =       LINDEEN       ADARD         GO       =       LINDEEN       ADARD         GO       =       LINDEEN       ADARD         GO       =       LINDEEN       ADARD         GO       =       LINDEEN       ADARD      <	CBA	= COVE BASE ADHESIVE = CERAMIC FLOOR TILE ADHESIVE
CH       = CHRYSOTILE         CO       = COUNTERTOP         CT       = CERANIC WALL THE ADHESIVE         CWTG       = CERANIC WALL THE ADHESIVE         CWTG       = CERANIC WALL THE SETTING COMPUND         DC       = DOOR CAULKING         DI       = DUCT INSULATION ADHESIVE         DW       = DUCT INSULATION ADHESIVE         DW       = DUCT INSULATION ADHESIVE         DW       = DUCT SEALANT         ECP       = EXTENSION JOINT FILER         FFS       = EXTENSION JOINT FILER         FC       = FILEX CONNECTOR         FF       = SPRAY-ON FIREPROFING         FT       = FLOOR THE         FG       = SPRAY-ON FIREPROFING         FT       = FLOOR THE         FM       = LINOLEUM         LIA       = LINOLEUM	CH       = CHRYSOTILE         CO       = COUNTERTOP         CT       = CERAMIC WALL THE ADHESIVE         CWTG       = CERAMIC WALL THE ADHESIVE         CWTG       = CERAMIC WALL THE SETTING COMPUND         DC       = DOOR CAULKING         DI       = DUCT INSULATION ADHESIVE         DW       = DUCT INSULATION ADHESIVE         DW       = DUCT INSULATION ADHESIVE         DW       = DUCT SEALANT         ECS       = END CAP SEALANT         EFIS       = EXTERIOR FINISH INSULATION SYSTEM         EJS       = EXTERIOR FINISH INSULATION SYSTEM         EGE       = CONDARD         GD       = GUE DAUB         JC       = JOINT COMPOUND         LA       = LINOLEUM ONTONOND         MA       = MOT ANALYZED         NA       = NOT ANALYZED POSITIVE STOP         PF       = PIPE FITTING INSULATION         NA       = NOT ANALYZED POSITIVE STOP         PA       = POSITIVE         PIA       = PIPE FITTING INSULATION         PLA       = PIPE FI	CH       = CHRYSOTILE         CO       = COUNTERTOP         CT       = CERANIC WALL TILE ADHESIVE         CWTG       = CERANIC WALL TILE ADHESIVE         CWTG       = CERANIC WALL TILE SETTING COMPUND         DC       = DOOR CAULKING         DI       = DUCT INSULATION ADHESIVE         DW       = DUCT INSULATION ADHESIVE         DW       = DUCT INSULATION ADHESIVE         DW       = DUCT SEALANT         ECP       = EXTERIOR FINISH INSULATION SYSTEM         EFIS       = EXTERIOR FILE         FC       = FILEX CONNECTOR         FF       = SPRAY-ON FIREPROFING         FT       = FILOR TILE         FG       = SPRAY-ON FIREPROFING         FT       = FILOR TILE         GB       = GYPSUM BOARD         GB       = GYPSUM BOARD         GB       = GYPSUM BOARD         GB       = GYPSUM BOARD         GD       = LINOLEUM         LIA       = LINOLEUM	CFTG	= CERAMIC FLOOR TILE SETTING
CT = CELING THE CELING COMPUND CWTG = CERANIC WALL THE ADHESIVE CWTG = CERANIC WALL THE SETTING COMPUND DC = DOOR CAULKING DI = DUCT INSULATION ADHESIVE DIW = DUCT INSULATION ADHESIVE DIW = DUCT INSULATION ADHESIVE DIW = DUCT INSULATION WRAP DS = DUCT SELAANT ECP = END CAP SELAANT EFTIS = EXTERIOR FINISH INSULATION SYSTEM EJF = EXPANSION JOINT FILLER FC = FILEX CONNECTOR FT = FLOOR TILE MASTIC GB = GYPSUM BOARD CC = JOINT COMPOUND LI = LINOLEUM MA = MISCELLANEOUS CAULKING MM = MISCELLANEOUS CAULKING MM = MISCELLANEOUS CAULKING MM = MISCELLANEOUS CAULKING MM = NOT ANALYZED NAD = NOT ANALYZED POSITIVE STOP P = POSITIVE PL = PIPE FITTING INSULATION ADHESIVE PLAS = NOT ANALYZED POSITIVE STOP P = POSITIVE PL = PIPE FITTING INSULATION PL = PIPE INSULATION PL = PIPE INSULATION ANPS = NOT ANALYZED POSITIVE STOP P = POSITIVE PL = PIPE FITTING INSULATION PL = PIPE MISULATION ANPS = NOT ANALYZED POSITIVE STOP P = POSITIVE PL = PIPE MISULATION PL = PIPE MISULATION ANPS = NOT ANALYZED POSITIVE STOP P = POSITIVE PL = PIPE MISULATION PL = MASTIC PS = PLASTER WALL BASE COAT PLWS = MASTER EVALL BASE COAT PLWS = MASTER WALL BASE COAT PLWS = MASTER EVALL BASE COAT PLWS = MASTER WALL BASE COAT PLWS = MASTER EVALL BASE COAT PL = MASTER WALL BA	CT = CEILING TILE CWTG = CERAUIC WALL TILE ADMESIVE CWTG = CERAUIC WALL TILE ADMESIVE CWTG = CERAUIC WALL TILE ADMESIVE CWTG = CERAUIC WALL TILE SETTING COMPUND DC = DOOR CAULKING DI = DUCT INSULATION ADMESIVE DIW = DUCT INSULATION ADMESIVE DIW = DUCT INSULATION ADMESIVE DIW = DUCT INSULATION ADMESIVE DIW = DUCT SEALANT ECP = EXPANSION JOINT FILER FC = FLEX CONNECTOR FT = FLOOR TILE MASTIC GB = CYPSUM BOARD GD = GLUE DAUB JC = JOINT COMPOUND LI = LINOLEUM GD = GLUE DAUB JC = JOINT COMPOUND MA = MISCELLANEOUS CAULKING MM = MISCELLANEOUS CAULKING MM = MISCELLANEOUS CAULKING MM = MISCELLANEOUS CAULKING MM = NOT ANALYZED NAD = NO ASESTOS DETECTED NAPS = NOT ANALYZED POSITIVE STOP P = POSITIVE PFI = PIPE FITTING INSULATION PL = PIPE FITTING INSULATION PL = PIPE FITTING INSULATION PL = PIPE FITTING INSULATION PL = PIPE MISULATION ADMESS = NOT ANALYZED NAD = PLASTER CEILING BASE COAT PLVS = PLASTER MALL BASE COAT PLVS = ADMESSION SEALANT PW = PIPE HASTIC PS = SINK SEALANT PW = PIPE HASTIC POOR TILE ONLY ACM SHEET FLORING CM ACM MODERCAT PM = WHIDOW CAULKING CM ACM MODERCAT PM = WHIDOW CAULKING PM ACM DOOR VINDOW C	CT = CEILING TILE CWTG = CERAUIC WALL TILE ADHESIVE CWTG = CERAUIC WALL TILE ADHESIVE CWTG = CERAUIC WALL TILE GROUT CWTSC = DOOR CAULKING DG = DOOR CAULKING DI = DUCT INSULATION ADHESIVE DIW = DUCT INSULATION ADHESIVE DIW = DUCT INSULATION ADHESIVE DIW = DUCT SEALANT ECP = END CAP SEALANT ECP = EXTENOR FINISH INSULATION SYSTEM EJF = EXPANSION JOINT FILLER FC = FILEX CONNECTOR FT = FLOOR TILE MASTIC GB = GVPSUM BOARD GD = GLUE DAUB JC = JOINT COMPOUND LI = LINOLEUM GD = GLUE DAUB JC = JOINT COMPOUND MA = MISCELLANEOUS CAULKINO MM = MISCELLANEOUS CAULKINO MM = MISCELLANEOUS CAULKINO MM = MISCELLANEOUS CAULKINO MM = NOT ANALYZED NAD = NOT ANALYZED NAD = NOT ANALYZED POSITIVE STOP P = POSITIVE PFI = PIPE FITTING INSULATION PL = PIPE FITTING INSULATION PL = PIPE FITTING INSULATION PL = PIPE FITTING INSULATION PL = PIPE MISULATION ANPS = NOT ANALYZED NAD = PLASTER CEILING BASE COAT PLVS = PLASTER WALL BASE COAT PLVS = ADMENT WALL BASE COAT PLUS = ADMENT WALL BASE COAT PLVS = ADMENT WALL BASE COAT PLUS = ADMENT WALL BASE COAT PLVS = ADMENT WALL BASE COAT PLUS = ADMENT WAL		COMPOUND = CHRYSOTILE
DIA       =       DUCT INSULATION ADHESIVE         DW       =       DUCT SEALANT         ECP       =       END CAP SEALANT         ECP       =       EXTERNO FINISH INSULATION SYSTEM         EJF       =       EXTERNO FINISH INSULATION SYSTEM         EGF       =       EXTERNO FINISH INSULATION SYSTEM         EGF       =       EXTERNO FINISH INSULATION SYSTEM         GB       =       GUISE DAUB         GB       =       GUISE DAUB         JC       =       JOINT COMPOUND         LI       =       LINOLEUM ADHESIVE         MA       =       MISCELLANEOUS ADHESIVE         MG       =       MISCELLANEOUS ADHESIVE         MA       =       NOT ANALIZED         NAD       =       NOT ANALIZED         NAD <td< td=""><td>DIA       =       DUCT INSULATION ADHESNE         DW       =       DUCT SEALANT         ECP       =       END CAP SEALANT         ECP       =       EXTERNOR FINISH INSULATION SYSTEM         EJF       =       EXTERNOR FINISH INSULATION SYSTEM         EGF       =       EXTERNOR FINISH INSULATION SYSTEM         EGF       =       EXTERNOR         FT       =       FLOOR TILE         FT       =       FLOOR TILE         FTM       =       FLOOR TILE         FTM       =       FLOOR TILE         FTM       =       LINOLEUM ADRESIVE         JC       =       JONT COMPOUND         LI       =       LINOLEUM ADRESIVE         MA       =       MOT ANALYZED         NAD       =       MOT ANALYZED         NAD       =       MOT ANALYZED         NAD       =       NOT ANALYZED         NAD       =       PUTTEN         NAD       =       PUTTEN SULATION</td><td>DIA       =       DUCT INSULATION ADHESIVE         DW       =       DUCT SEALANT         ECP       =       END CAP SEALANT         ECP       =       EXTERNOR FINISH INSULATION SYSTEM         EJF       =       EXTERNOR FINISH INSULATION SYSTEM         EGF       =       EXTERNOR FINISH INSULATION SYSTEM         FT       =       FLOOR TILE MASTIC         GB       =       GUISE DAUB         GC       =       GUINT COMPOUND         LI       =       LINOLEUM         MA       =       MODELIANEOUS ADDESIVE         MG       =       MISCELLANEOUS ADDESIVE         MA       =       MOD ANALYZED         NAD       =       NOT ANALYZED         NAD       =       NOT ANALYZED         NAD       =       NOT ANALYZED         NAD       =       NOT ANALYZED         NAD       =       PLOSTITEN         NAD       =       NOT ANALYZED         NAD       =       NO</td><td>СТ</td><td></td></td<>	DIA       =       DUCT INSULATION ADHESNE         DW       =       DUCT SEALANT         ECP       =       END CAP SEALANT         ECP       =       EXTERNOR FINISH INSULATION SYSTEM         EJF       =       EXTERNOR FINISH INSULATION SYSTEM         EGF       =       EXTERNOR FINISH INSULATION SYSTEM         EGF       =       EXTERNOR         FT       =       FLOOR TILE         FT       =       FLOOR TILE         FTM       =       FLOOR TILE         FTM       =       FLOOR TILE         FTM       =       LINOLEUM ADRESIVE         JC       =       JONT COMPOUND         LI       =       LINOLEUM ADRESIVE         MA       =       MOT ANALYZED         NAD       =       MOT ANALYZED         NAD       =       MOT ANALYZED         NAD       =       NOT ANALYZED         NAD       =       PUTTEN         NAD       =       PUTTEN SULATION	DIA       =       DUCT INSULATION ADHESIVE         DW       =       DUCT SEALANT         ECP       =       END CAP SEALANT         ECP       =       EXTERNOR FINISH INSULATION SYSTEM         EJF       =       EXTERNOR FINISH INSULATION SYSTEM         EGF       =       EXTERNOR FINISH INSULATION SYSTEM         FT       =       FLOOR TILE MASTIC         GB       =       GUISE DAUB         GC       =       GUINT COMPOUND         LI       =       LINOLEUM         MA       =       MODELIANEOUS ADDESIVE         MG       =       MISCELLANEOUS ADDESIVE         MA       =       MOD ANALYZED         NAD       =       NOT ANALYZED         NAD       =       NOT ANALYZED         NAD       =       NOT ANALYZED         NAD       =       NOT ANALYZED         NAD       =       PLOSTITEN         NAD       =       NOT ANALYZED         NAD       =       NO	СТ	
DIA       =       DUCT INSULATION ADMESIVE         DW       =       DUCT SEALANT         ECP       =       END CAP SEALANT         ECP       =       EXPANSION JOINT FILLER         FF       =       EXPANSION JOINT FILLER         FC       =       FLEX CONNECTOR         FT       =       FLOOR TILE         FT       =       FLOOR TILE         FTM       =       FLOOR TILE         FW       =       SUBLIC ONNEOND         LI       =       LINOLEUM         JC       =       JOINT         FW       =       LEVELINA COMPOUND         LI       =       LINOLEUM         MA       =       NOT ANALYZED         NAD       =       NOT ANALYZED         NAD       =       NOT ANALYZED         NAD       =       PIFE ETTILIS INSULATION         NAD	DIA       =       DUCT INSULATION ADHESIVE         DW       =       DUCT SEALANT         ECP       =       END CAP SEALANT         ECP       =       EXPANSION JOINT FILLER         FFI       =       EXPANSION JOINT FILLER         FFF       =       FLOOR TILE         FF       =       FLOOR TILE         FT       =       FLOOR TILE         FTM       =       LINOLEUM ADHESIVE         V       =       LINOLEUM ADHESIVE         V       =       LEVELING COMPOUND         LIA       =       NOT ANALYZED         NAD       =       NOT ANALYZED         NAD       =       NOT ANALYZED         NAD       =       NOT ANALYZED         NAD       =       PIFE FITTING INSULATION         NAD       =       PIFE SULANTION      <	DIA       =       DUCT INSULATION ADHESIVE         DW       =       DUCT SEALANT         ECP       =       END CAP SEALANT         ECP       =       EXPANSION JOINT FILLER         FFI       =       EXPANSION JOINT FILLER         FC       =       FLEX CONNECTOR         FT       =       FLOOR TILE         FT       =       FLOOR TILE         FTM       =       FLOOR TILE         FW       =       GUED DAUB         GD       =       GUED DAUB         GD       =       GUED DAUB         MA       =       LINGLEUM ADRESIVE         V       =       LINCLEUM ADRESIVE         MA       =       NOT ASECTOR DOTTON         MA       =       NOT ANALYZED         NAD       =       NOT ANALYZED         NAD       =       NOT ANALYZED         NAD	CWTG	= CERAMIC WALL TILE ADHESIVE = CERAMIC WALL TILE GROUT
DIA       =       DUCT INSULATION ADHESIVE         DW       =       DUCT SEALANT         ECP       =       END CAP SEALANT         ECP       =       EXTRANSION JOINT FILLER         FF       =       EXTRANSION JOINT FILLER         FF       =       EXTRANSION JOINT FILLER         FC       =       FLOOR TILE         FT       =       FLOOR TILE         FTM       =       FLOOR TILE         FW       =       GUE DAUB         GD       =       GUE DAUB         GD       =       GUE DAUB         JC       =       JOINTE         FX       =       VEXTONNON         LIA       =       LINCLEUM ADHESIVE         MA       =       NOT ANALIZED       POSITIVE STOP         PA       =       POSITIVE       STOP         PA       =       OPTIVE       R	DIA       =       DUCT INSULATION ADHESIVE         DW       =       DUCT SEALANT         ECP       =       END CAP SEALANT         ECP       =       EXPANSION JOINT FILLER         EFIS       =       EXTERNO FINISH INSULATION SYSTEM         EJF       =       EXPANSION JOINT FILLER         FC       =       FLEX CONNECTOR         FT       =       FLOOR TILE         FTM       =       JOL COMPOUND         LI       =       LINOLEUM ADHESIVE         MA       =       MOT ANALYZED         NAD       =       MOT ANALYZED         NAD       =       NOT ANALYZED         NAD       =       NOT ANALYZED         NAD       =       NOT ANALYZED         NAD       =       PIPE FITTING INSULATION	DIA       =       DUCT INSULATION ADHESIVE         DW       =       DUCT SEALANT         ECP       =       END CAP SEALANT         ECP       =       EXPANSION JOINT FILLER         FIT       =       EXPANSION JOINT FILLER         FC       =       FLEX CONNECTOR         FT       =       FLOOR TILE         FT       =       FLOOR TILE         FTM       =       LINOLEUM ADRESIVE         JC       =       JOINT COMPOUND         LI       =       LINOLEUM ADRESIVE         MA       =       NOT ANALYZED         NAD       =       NOT ANALYZED         NAD       =       NOT ANALYZED         NAD       =       NOT ANALYZED         NAD       =       PIFE FITTING INSULATION         MAD       =       PIFE FITTING INSULATION     <	DC	= CERAMIC WALL TILE SETTING COMPUND = DOOR CAULKING
DW       =       DUCT INSULATION WEAP         ECP       =       END CAP SEALANT         ECF       =       END CAP SEALANT         EFIS       =       EXTERIOR FINISH INSULATION SYSTEM         EJF       =       EXAMINE         FC       =       FLEX CONNECTOR         FP       =       SPRAY-ON FIREPROFING         FT       =       FLOOR TILE         GB       =       GUPONT TOMPOUND         LI       =       LINDLEUM ADHESIVE         LV       =       LIVELIDAGE COMPOUND         MA       =       MISCELLANEOUS CAUKING         MM       =       MISCELLANEOUS AUKING         MM       =       MISCELLANEOUS AUKING         MM       =       MISCELLANEOUS AUKING         MM       =       NOT ANALYZED         NAD       NO ANALYZED       POSITIVE         PFI       =       PIEF INSULATION         NAD       NO ASESTOS DETCTED       NAB         NAD       NO ANALYZED       POSITIVE         PIA       =       PIEF INSULATION         NAD       PIEF ENSULATION       ABES COAT         PLOS       =       PLASTER CELLING BASE COAT	DW       =       DUCT INSULATION WEAP         ECP       =       END CAP SEALANT         ECP       =       END CAP SEALANT         EFIS       =       EXTERIOR FINISH INSULATION SYSTEM         EJF       =       EXPRANSION JOINT FULER         FC       =       FLXX CONNECTOR         FP       =       SRAY-ON FIREPROFING         FT       =       FLOOR TILE         GB       =       GUP DAUB         JC       =       JOINT COMPOUND         LI       =       LINOLEUM         LA       =       LINOLEUM         V       =       LEVELOADUB         JC       =       JOINT COMPOUND         MA       =       MISCELLANEOUS CAUKING         MM       =       LINOLEUM ADHESINE         LV       =       LEVELANEOUS CAUKING         MM       =       NOT ANALYZED         NA       =       NOT ANALYZED         NA       =       NOT ANALYZED         NA       =       NOT ANALYZED         NA       =       POSTIVE         PIA       =       PIE INSULATION         NA       =       NOT ANALYZED	DW       =       DUCT INSULATION WEAP         ECP       =       END CAP SEALANT         ECP       =       END CAP SEALANT         EFIS       =       EXTERIOR FINISH INSULATION SYSTEM         EJF       =       EXAMINE         FC       =       FLEX CONNECTOR         FP       =       SPRAY-ON FIREPROFING         FT       =       FLOOR TILE         GB       =       GUPONT TOUPOUND         LI       =       LINDLEUM         JC       =       JOINT COUPOUND         LI       =       LINDLEUM ADHESIVE         LV       =       LEVELOA COMPOUND         MA       =       MISCELLANEOUS CAUKING         MM       =       MISCELLANEOUS CAUKING         MM       =       NOT ANALYZED         NAD       NO ANALYZED       POSITIVE         PI       =       PIE INSULATION         NAD       NO ASESTOS DETECTED       NAA         NAD       NO ASESTOS DETECTED       NAA         NAD       NO ANALYZED       POSITIVE         PIA       =       PIE INSULATION         NAD       =       POSITIVE       STOP         PI	DI	= DUCT INSULATION = DUCT INSULATION ADDESIVE
ECP       = END CAP SEALANT         ECS       = EXTERIOR FINISH INSULATION SYSTEM         EJF       = EXTERIOR FINISH INSULATION SYSTEM         EJF       = EXTERIOR FINISH INSULATION SYSTEM         FC       = FLAX CONNECTOR         FT       = FLOOR TILE         FT       = FLOOR TILE MASTIC         GB       = GYPSUM BOARD         GD       = GULE DAUB         JC       = JOINT COMPOUND         LIA       = LINGLEUM         LIA       = LINGLEUM         LA       = UNOLEUM         LA       = UNOLEUM         MA       = MISCELLANEOUS CAUKING         MM       = MISCELLANEOUS AUKING         MA       = NOT ANALYZED         NAD       = NOT ANALYZED POSITIVE STOP         PFI       = PIPE FITTING INSULATION         PIA       = PIPE INSULATION	ECP       =       END CAP SEALANT         EVS       =       EXTERIOR FINISH INSULATION SYSTEM         EJF       =       EXAMINICTION SYSTEM         EJF       =       EXAMINICTION SYSTEM         FC       =       FLAX CONNECTOR         FT       =       FLAX CONNECTOR         FT       =       FLOOR TILE         FT       =       FLOOR TILE         FT       =       FLOOR TILE         GB       =       GUPONDA         JC       =       JOINT COMPOUND         LA       =       LINOLEUM ADHESIVE         LV       =       LEVELIA ECOLS CALKING         MA       =       MISCELLANEOUS CALKING         MM       =       MISCELLANEOUS CALKING         MM       =       MISCELLANEOUS CALKING         MM       =       MOT ANALYZED         NAD       NOT ANALYZED       FOSITIVE         PFI       =       PIEF INSULATION         NAD       =       NOT ANALYZED         NAD       =       PIEF INSULATION         NAD       =       PIEF INSULATION         PIA       =       PIEF INSULATION         NAD       =	ECP       = END CAP SEALANT         ECS       = EXTERIOR FINISH INSULATION SYSTEM         EJF       = EXTERIOR FINISH INSULATION SYSTEM         EJF       = EXTERIOR FINISH INSULATION SYSTEM         FC       = FLAX CONNECTOR         FT       = FLOOR TILE         FT       = FLOOR TILE MASTIC         GB       = GYPSUL BOAD         JC       = JOINT COMPOUND         LIA       = LINQLEUM ADHESIVE         LV       = LEVELIA COUS ADHESIVE         LV       = LEVELIANEOUS CALUKING         MA       = MISCELLANEOUS AUKING         MM       = MISCELLANEOUS AUKING         MA       = NOT ANALYZED         NAD       = NOT ANALYZED         NAD       = NOT ANALYZED         NAD       = OPER EINSULATION         PLA       = PIPE INSULATION         PLA       = PIPE INSULATION         PLA       = PIPE INSULATION         NOT       = PL	DIW	= DUCT INSULATION WRAP = DUCT SEALANT
EFIS       = EXTERIOR FINISH INSULATION SYSTEM         EJF       = EXERNION JOINT FILLER         FC       = FLEX CONNECTOR         FT       = FLOOR TILE         FM       = FLOOR TILE         GB       = GYPSUM BOARD         GD       = GUE DAUB         JC       = JOINT COMPOUND         LI       = LINOLEUM ADHESIVE         ILA       = LINOLEUM ADHESIVE         WC       = MISCELLANEOUS CAUKINO         MA       = MISCELLANEOUS CAUKINO         MA       = MISCELLANEOUS CAUKINO         MA       = NOT ANALYZED         NAD       = NO ASSESTOS DETECTED         NAPS       = NOT ANALYZED POSITIVE STOP         PFI       = PIPE FITTING INSULATION         PLA       = PIPE INSULATION ADHESIVE         PLCS       = PLASTER CELLING BASE COAT         PLCS       = PLASTER CELING BASE COAT         PLWS       = PLASTER WALL BASE COAT         PWS       = PREVERTRION SEALANT	EFIS       = EXTERIOR FINISH INSULATION SYSTEM         EJF       = EXPENSION JOINT FILLER         FC       = FLEX CONNECTOR         FT       = FLOOR TILE         FM       = FLOOR TILE         GB       = GYPSUM BOARD         GD       = GULE DAUB         JC       = JOINT COMPOUND         LI       = LINOLEUM ANTIC COMPOUND         MA       = MISCELLANEOUS CAUKING         MM       = MISCELLANEOUS CAUKING         MA       = NOT ANALYZED         NAD       = NO ASSESTOS DETECTED         NAPS       = NOT ANALYZED POSITIVE STOP         PFI       = PIPE FITTING INSULATION         PILS       = PLASTER CELING BASE COAT         PLCS       = PLASTER CELING BASE COAT         PLCS       = PLASTER CELING BASE COAT         PLWS       = PLASTER WALL BASE COAT	EFIS       = EXTERIOR FINISH INSULATION SYSTEM         EJF       = EXPENSION JOINT FILLER         FC       = FLEX CONNECTOR         FT       = FLOOR TILE         FM       = FLOOR TILE         GB       = GYPSUM BOARD         GD       = GUE DAUB         JC       = JOINT COMPOUND         LI       = LINOLEUM ANTIC COMPOUND         LA       = LINOLEUM OMENVEL         V       = LEVELING COMPOUND         MA       = MISCELLANEOUS CAUKINO         MA       = MISCELLANEOUS CAUKINO         MA       = NOT ANALYZED         NAD       = NO ASSESTOS DETECTED         NAPS       = NOT ANALYZED POSITIVE STOP         PFI       = PIPE FITTING INSULATION         PLA       = PIPE INSULATION ADHESIVE         PLCS       = PLASTER CELLING BASE COAT         PLCS       = PLASTER CELLING SKIM COAT         PLXS       = PLASTER WALL BASE COAT         PLWS       = PLASTER WALL BASE COAT         PLWS       = PLASTER WALL BASE COAT         PLWS       = PLASTER WALL BASE COAT         PLXS       = PLASTER CELING BASE COAT         PLWS       = PLASTER WALL BASE COAT         PWS       = PLASTER WALL BASE COAT	ECP	= END CAP PACKING = END CAP SEALANT
FC       = FLEX CONFECTOR         FP       SPRAY-ON FIREPROFING         FT       = FLOOR TILE         FTM       = FLOOR TILE         G0       = GUE DAUB         JC       = JOINT COMPOUND         LI       = LINOLEUM ANTIC COMPOUND         LIA       = LINOLEUM ANDESIVE         V       = LEVELIANEOUS CAUKINO         MA       = MISCELLANEOUS CAUKINO         MM       = MISCELLANEOUS CAUKINO         MM       = MISCELLANEOUS CAUKINO         MM       = NO ASSESTOS DETECTED         NAPS       = NOT ANALYZED POSITIVE STOP         P       = POSITIVE         PFI       = PIPE FITTING INSULATION         PILS       = PLASTER CELLING BASE COAT         PLOS       = PLASTER CELING BASE COAT         PLOS       = PLASTER WALL BASE COAT         PLOS       = PLASTER WALL BASE COAT         PLOS       = PLASTER WALL BASE COAT         PLOS       = PLASTER CELING BASE COAT         PLOS       = PLASTER CELING BASE COAT         PLOS       = PLASTER WALL BASE	FC       = FLEX CONFECTOR         FP       SPRAY-ON FIREPROFING         FT       = FLOOR TILE         FTM       = FLOOR TILE         G0       = GUE DAUB         JC       = JOINT CONFOUND         LI       = LINOLEUM ANTIC         UX       = LINOLEUM ANTIC         LA       = LINOLEUM         LA       = LINOLEUM ANDESIVE         LV       = LEVELIABEOUS CAUKING         MA       = MISCELLANEOUS CAUKING         MM       = MISCELLANEOUS CAUKING         MM       = NOT ANALYZED         NAD       = NOT ANALYZED POSITIVE STOP         PF       = POSITIVE         PFI       = PIPE FITTING INSULATION         PIA       = PIPE INSULATION ADHESIVE         PICS       = PLASTER CELIUM SEAE COAT         PLUS       = PLASTER CELIUM SEAE COAT         PLUS       = PLASTER CELIUM SEAE COAT         PLUS       = PLASTER ANLL SKIM COAT         PLUS       = PLASTER WALL BASE COAT         PLUS       = PLASTER ANLL SKIM COAT         PLUS       = PLASTER ANLL SKIM COAT         PS       = PLASTER ANLL SKIM COAT         PK       = PLASTER ANLL SKIM COAT         PLUS       = PLA	FC       = FLEX CONFECTOR         FP       SPRAY-ON FIREPROOTING         FT       = FLOOR TILE         FTM       = FLOOR TILE         G0       = GUE DAUB         JC       = JOINT COMPOUND         LI       = LINOLEUM ANTIC COMPOUND         LA       = LINOLEUM ONPOUND         MA       = MISCELLANEOUS CAUKINO         MM       = MISCELLANEOUS CAUKINO         MM       = MISCELLANEOUS CAUKINO         MA       = NOT ANALYZED         NAD       = NOT ANALYZED POSITIVE STOP         P       = POSITIVE         PFI       = PIPE FITTING INSULATION         PILS       = PLASTER CELIUM SEASE COAT         PLCS       = PLASTER CELIUM SEASE COAT         PLWS       = PLASTER WALL BASE COAT         PLS       = PLASTER WALL BASE COAT         PLWS       = PLASTER WALL BASE COAT <tr< td=""><td>EFIS</td><td>= EXTERIOR FINISH INSULATION SYSTEM = EXPANSION JOINT FILLER</td></tr<>	EFIS	= EXTERIOR FINISH INSULATION SYSTEM = EXPANSION JOINT FILLER
GD       = GULE DAUB         JC       = JONT COMPOUND         LI       = LINDLEUM         MA       = LINDLEUM ADHESIVE         LY       = LEVELING COMPOUND         MA       = MISCELLANEOUS ADHESIVE         MC       = MISCELLANEOUS ADHESIVE         MA       = NOT ANALYZED         NAP       = NOT ANALYZED POSITIVE STOP         P       = POSITIVE         PI       = PIFE INSULATION ADHESIVE         PI       = PIFE INSULATION ADHESIVE         PI       = PIFE INSULATION ADHESIVE         PICB       = PLASTER CELLING SUM COAT         PICB       = PLASTER CELLING SUM COAT         PWB       = PLASTER VALL SKIM COAT         FT       = ROOF FLASHING         RC       = ROOF FLASHING         SCT       = SUSPENDED CELLING TLE         <	GD       = JOINT COMPOUND         LI       = LINDLEUM         LA       = LINDLEUM         LA       = LINDLEUM         MA       = LINDLEUM         MA       = LINDLEUM         MA       = LINDLEUM         MA       = MISCELLANEOUS ADHESIVE         MC       = MISCELLANEOUS ADHESIVE         MA       = NOT ANALYZED POSITIVE         NAPS       = NOT ANALYZED POSITIVE STOP         P       = POSITIVE         PI       = PIFE INSULATION ADHESIVE         PI       = PIFE INSULATION ADHESIVE         PILS       = PLASTER CELLING SASE COAT         PILB       = PLASTER CELLING SIM COAT         PILB       = PLASTER VALL SASE COAT         PUWB       = PLASTER VALL SASE COAT         PWB       = PLASTER VALL SASEN COAT         PWB	GD       = JOUR COMPOUND         LI       = LINDLEUM         LA       = LINDLEUM         LA       = LINDLEUM         MA       = LEVELING COMPOUND         MA       = MISCELLANEOUS ADHESIVE         MC       = MISCELLANEOUS ADHESIVE         MA       = NOT ANALYZED         NAP       = NOT ANALYZED POSITIVE STOP         P       = POSITIVE         PI       = PIFE INSULATION         PI       = PIFE INSULATION ADHESIVE         PI       = PIFE INSULATION ADHESIVE         PI.B       = PLASTER CELLING SASE COAT         PLOB       = PLASTER VALL SKIM COAT         PWB       = PLASTER VALL SKIM COAT         RC       = ROOF FLASTING         SCT       = SUSPENEED CELLING TILE         SUB <td>FP</td> <td>= SPRAY-ON FIREPROOFING</td>	FP	= SPRAY-ON FIREPROOFING
GD       = GLUE DAUB         JC       = JOINT COMPOUND         LI       = LINDLEUM         MA       = LINDLEUM         MA       = LINDLEUM         MA       = MISCELLANEOUS ADHESIVE         MC       = MISCELLANEOUS ADHESIVE         MC       = MISCELLANEOUS ADHESIVE         MA       = NOT ANALYZED         NAD       = NO ASBESTOS DETECTED         NAD       = NOT ANALYZED POSITIVE STOP         P       = POSITIVE         PI       = PIFE INSULATION ADHESIVE         PI       = PIFE INSULATION ADHESIVE         PLB       = PLASTER CELLING SUM COAT         PLB       = PLASTER CELLING SUM COAT         PLWB       = PLASTER WALL SKIM COAT         PM       = PIPE WRAP         RC       = ROOF FLASHING         RF       = ROOF FLASHING         SUS       = SIINK SEALANT	GD       = GULE DAUB         JC       = JONT COMPOUND         LI       = LINDLEUM         HA       = LINDLEUM ADESIVE         VY       = LEVELING COMPOUND         MA       = MISCELLANEOUS ADHESIVE         MC       = MISCELLANEOUS ADHESIVE         MA       = NOT ANALYZED         NAP       = NOT ANALYZED POSITIVE STOP         P       = POSITIVE         PI       = PIFE INSULATION ADHESIVE         PI       = PIFE INSULATION ADHESIVE         PI       = PIFE INSULATION ADHESIVE         PICB       = PLASTER CELLING SASE COAT         PLWB       = PLASTER VALL SKIM COAT         PWB       = SUSPENEED ELLING TILE         SU       = SUSPENEED CATING         RCT       = SUSPENEED CATING	GD       = GULE DAUB         JC       = JOINT COMPOUND         LI       = LINDLEUM         MA       = LINDLEUM         MA       = LINDLEUM         MA       = MISCELLANEOUS ADHESIVE         MC       = MISCELLANEOUS ADHESIVE         MA       = NOT ANALYZED         NA       = NOT ANALYZED         NAD       = NO ASBESTOS DETECTED         NAPS       = NOT ANALYZED POSITIVE STOP         PF       = POSITIVE         PI       = PIFE INSULATION ADHESIVE         PI       = PIFE INSULATION ADHESIVE         PICB       = PLASTER CELLING SUM COAT         PIKB       = PLASTER CELLING SUM COAT         PUWB       = PLASTER WALL SKIM COAT         PM       = PIFE WRAP         RC       = ROOF FLASHING         RF       = ROOF FLASHING         SU       = SINK SELANT	FTM	= FLOOR TILE = FLOOR TILE MASTIC
LI = LINOLEUM LIA = LINOLEUM ADRESIVE LY = LEVELING COMPOUND MA = WISCELLANEOUS ADRESIVE MC = MISCELLANEOUS ADRESIVE MM = NOT ANALYZED NAD = NOT ANALYZED NAD = NOT ANALYZED POSITIVE STOP P = POSITIVE PFI = PIPE INSULATION PI = PIPE INSULATION ADRESIVE PICB = PLASTER CELLING SASE COAT PLCB = PLASTER WALL BASE COAT PLWS = VALVEWAP WC = WINDOW CALLING WF = ROOF PAPER WI VALVE WAP WC = WINDOW CALLING WF = WALL TLE SYMBOL MATERIAL DESCRIPTION COAL ALL SYMBOLS INSULATION MI ACM BREECHING INSULATION MI ACM BOOR CALLK ACM DOOR WINDOW CALLK A	LI = LINOLEUM LIA = LINOLEUM ADHESIVE LY = LEVELING COMPOUND MA = WISCELLANEOUS ADHESIVE MC = MISCELLANEOUS ADHESIVE MM = NOT ANALYZED NAD = NOT ANALYZED NAD = NOT ANALYZED FOSITIVE STOP P = PPOSITIVE PFI = PPEF INSULATION PI = PPEF INSULATION ADHESIVE PIG = PLASTER CELLING SASE COAT PLOB = PLASTER WILL BASE COAT PLOB = PLASTER WILL BASE COAT PLOB = PLASTER CELLING STALL SKIM COAT PLOB = PLASTER WILL BASE COAT PLOB = NOOF CELENT RF = ROOF PLASHING RF = WINDOW CALLING WF = WINDOW CALLING WF = WALL TLE SYMBOL MATERIAL DESCRIPTION COA ACM SINK UNDERCOAT ACM PIPE FITTING INSULATION ACM SINK UNDERCOAT ACM PIPE FITTING INSULATION ACM BREECHING INSULATION ACM BREECHING INSULATION ACM BREECHING INSULATION ACM BREECHING INSULATION ACM BREECHING INSULATION ACM BREECHING INSULATION ACM BOILER INSULATION ACM BREECHING INSULATION ACM BOOR AULK ACM DOOR WIDOW CALLIK ACM DOOR CAULK ACM DOOR WIDOW CALLIK ACM DOOR WIDOW CALLIK ACM DOOR WIDOW CALLIK ACM DOOR WIDOW CALL	LI = LINOLEUM LIA = LINOLEUM ADRESIVE LY = LEVELING COMPOUND MA = WISCELLANEOUS ADRESIVE MC = MISCELLANEOUS ADRESIVE MM = NOT ANALYZED NAP = NOT ANALYZED NAD = NO ASBESTOS DETECTED NAPS = NOT ANALYZED POSITIVE STOP PF = PPERISULATION ADRESIVE PFI = PIPE INSULATION ADRESIVE PFI = PIPE INSULATION ADRESIVE PICB = PLASTER CELLING SASE COAT PLOB = PLASTER WALL BASE COAT PLOB = ROOF PAPER SUT = SUNF SEALANT W = PIPE HASTO W = VALVE WAP WC = WINDOW CALLING WF = WALL TLE SYMBOL MATERIAL DESCRIPTION COAL ALL SYMBOLS IN FUE LEGEND ARE USED IN THIS DRAWING. 2. BLACK ROOFING CEMENT UNDER SLATE SHINGLES AT ROOF AND DORMERS IS ACM. 3. ACM PIPE FITTING INSULATION ACM PIPE FITTING INDUCATION ACM PIPE FITTING INDUCATION COALL SYMBOLS IN THE LEGEND ARE USED IN THIS DRAWING.	GD	= GLUE DAUB
LV = LEVELING COMPOUND MA = MISCELLANEOUS ADHESIVE MC = MISCELLANEOUS ADHESIVE MM = NOT ANALYZED NAP = NOT ANALYZED NAP = NOT ANALYZED NAP = NOT ANALYZED POSITIVE STOP PF = PPEFITTING INSULATION PI = PIPE INSULATION ADHESIVE PICB = PLASTER CELING SASE COAT PLOE = PLASTER CELING SASE COAT PLOE = PLASTER CELING SUM COAT PW = PIPE MASTIC STOP = PRE CELING SELANT PW = PIPE MASTIC C = ROOF FLASHING RF = ROOF AND DORMERS IS ACM. 3. ACM PIPE FITTING CEMENT AND PIPE INSULATION PRESENT INSDE WET WALLS,	LV = LEVELING COMPOUND MA = MISCELLANEOUS ADHESIVE MC = MISCELLANEOUS ADHESIVE MA = NOT ANALYZED NAP = NOT ANALYZED NAP = NOT ANALYZED POSITIVE STOP P = PPOSITIVE PFI = PIPE INSULATION ADHESIVE PILS = PLASTER CELLING STATE PLOB = PLASTER CELLING SASE COAT PLWB = PLASTER CELLING STATE PWB = PLASTER CELLING STATE PWB = PLASTER WALL SKIM COAT PWB = PLASTER WALL SKIM COAT PWB = PIPE MASTIC C = ROOF FLASHING RC = ROOF FLASHING RC = ROOF FLASHING RC = ROOF FLASHING RC = ROOF FLASHING RT = TRACE SU = SINK STALANT T = TRANSTE T = TRANSTE T = TRACE WW = VALLY WRAP WC = WINDOW GLAZING WF = WALL TLE SYMBOL MATERIAL DESCRIPTION C = ACM FLOOR THE ONLY ACM SINK UNDERCOAT PW = PIPE INSULATION ACM SINK UNDERCOAT C = ACM PIPE INSULATION ACM SINK UNDERCOAT ACM SINK UNDERCOAT AC	LV = LEVELING COMPOUND MA = MISCELLANEOUS ADHESIVE MC = MISCELLANEOUS ADHESIVE MA = NOT ANALYZED NAP = NOT ANALYZED NAP = NOT ANALYZED POSITIVE STOP P = POSITIVE PFI = PIPE INSULATION ADHESIVE PICB = PLASTER CELLING STAR PLAS = PLASTER CELLING STAR PLAS = PLASTER CELLING STAR PLAS = PLASTER CELLING STAR PLASTER CELLING STAR PLASTER CELLING STAR PW = PIPE MASTIC C = ROOF FLASTING RF = ROOF AND DORMERS STACM. 3. ACM PIPE FITTING CEMENT AND PIPE INSULATION PRESENT INSDE WET WALLS,	LI	- JUNI COMPOUND = LINOLEUM ADVERVE
N       =       NEGATIVE         NAD       =       NO ASBESTOS DETECTED         NAPS       =       NO ASBESTOS DETECTED         NAPS       =       NO ASBESTOS DETECTED         NAPS       =       NOT ANALYZED POSITIVE STOP         PF       =       PRE INSULATION NOHESIVE         PIA       =       PRE INSULATION ADHESIVE         PLAS       =       PLASTER CELLING SASE COAT         PLUB       =       PLASTER WALL SMIM COAT         PW       =       PIER MASTIC         PW       =       PIER WALL SMIM COAT         PW       =       PIER WALL SMIM COAT         PW       =       PIER WALL BASE COAT         RF       =       ROOF FLASHING         RF       =       ROF FLASHING         RF       =       ROF FLASHING         SU       =       SIK WADERCOAT         T       T       TRANSTE         SU       =       SIK WADERCOAT         T       T       TRANSTE         SU	N       = NEGATIVE         NAD       = NOT ANALYZED POSITIVE STOP         PF       = POSITIVE         PIP       = PRETITING INSULATION         PI       = PIPE INSULATION ADDRESIVE         PIA       = PIPE INSULATION ADDRESIVE         PLAS       = PLASTER CELING BASE COAT         PLUB       = PLASTER VALL SIM COAT         PWB       = PLASTER VALL SIM COAT         PWB       = PLASTER WALL SIM COAT         PWB       = PLASTER WALL SIM COAT         PWB       = PLASTER WALL SIM COAT         PW       = PIPE WRAP         PC       = ROOF FLASHING         RF       = ROOF FLASHING         SU       = SIKE KELLNT         SU       = CALURE KELLNT	N       =       NEGATIVE         NAD       =       NO ASBESTOS DETECTED         NAPS       =       NO ASBESTOS DETECTED         NAPS       =       NO ASBESTOS DETECTED         NAPS       =       NOT ANALYZED POSITIVE STOP         PF       =       PRE INSULATION         PI       =       PIE INSULATION ADHESIVE         PLAS       =       PLASTER CELING BASE COAT         PLOB       =       PLASTER WALL SKIM COAT         PWB       =       PLASTER WALL SKIM COAT         PWB       =       PLASTER WALL SKIM COAT         PW       =       PIEE WRAP         SCT       =       SUSPENDED CELING TILE         SU       =       SIKE WALL SKIM KOT         SU       =       SIKE VALWERCOAT         T       T       =         WINDOW CALKING       WC <td>LV</td> <td>= LEVELING COMPOUND</td>	LV	= LEVELING COMPOUND
N       =       NECATIVE         NA       =       NO ASBESTOS DETECTED         NAPS       =       NO ASBESTOS DETECTED         NAPS       =       NO ASBESTOS DETECTED         NAPS       =       NOT ANALYZED POSITIVE STOP         PF       =       PPEFITTING INSULATION         PI       =       PIFE INSULATION ADHESIVE         PLAS       =       PLASTER CELLING SASE COAT         PLUB       =       PLASTER WALL SMIM COAT         PW       =       PIEFER WALL SMIM COAT         RF       =       ROOF FLASHING         RF       =       ROOF CELENT         RF       =       ROOF CALLING         RE       =       SUSPENDED CELLING TILE         SU       =       SINK UNDERCOAT         T       T       =	N       =       NEGATIVE         NAD       =       NO ASBESTOS DETECTED         NAPS       =       NO ASBESTOS DETECTED         NAPS       =       NO ASBESTOS DETECTED         NAPS       =       NOT ANALYZED POSITIVE STOP         PF       =       PRE ITTING INSULATION         PI       =       PIEF INSULATION ADHESIVE         PLAS       =       PLASTER CELING BASE COAT         PLUB       =       PLASTER WALL SKIM COAT         PW       =       PIEFE WALL BASE COAT         PS       =       PENETER TENTON SELANT         PW       =       PIEFE WALL BASE COAT         T       =       TERNOTE CELING THE         SU       =       SUSPENDED CELING THE         SU       =       SUSPENDED CELING THE         WT       = <td>N       =       NEGATIVE         NAD       =       NO ASBESTOS DETECTED         NAPS       =       NO ASBESTOS DETECTED         NAPS       =       NO ASBESTOS DETECTED         NAPS       =       NOT ANALYZED POSITIVE STOP         PF       =       PRE INSULATION NUMERSULATION         PI       =       PIE INSULATION ADDRESIVE         PLAS       =       PLASTER CELLING SASE COAT         PLUB       =       PLASTER WALL SMIM COAT         PW       =       PIER TRAIL DESCAT         PW       =       PIER WALL SMIM COAT         PW       =       PIER WALL SMIM COAT         PW       =       PIER WALL SMIM COAT         PW       =       PIER WALL BASE COAT         PW       =       PIER WALL SMIM COAT         PW       =       PIER WALL BASE COAT         RF       =       ROOF FLASHING         RF       =       ROF FLASHING         RF       =       ROF FLASHING         SU       =       SINK UNDERCOAT         T       T       =         RF       =       SULATION         WG       =       WINDOW GLALING         <t< td=""><td>MC</td><td>= MISCELLANEOUS ADHEATER</td></t<></td>	N       =       NEGATIVE         NAD       =       NO ASBESTOS DETECTED         NAPS       =       NO ASBESTOS DETECTED         NAPS       =       NO ASBESTOS DETECTED         NAPS       =       NOT ANALYZED POSITIVE STOP         PF       =       PRE INSULATION NUMERSULATION         PI       =       PIE INSULATION ADDRESIVE         PLAS       =       PLASTER CELLING SASE COAT         PLUB       =       PLASTER WALL SMIM COAT         PW       =       PIER TRAIL DESCAT         PW       =       PIER WALL SMIM COAT         PW       =       PIER WALL SMIM COAT         PW       =       PIER WALL SMIM COAT         PW       =       PIER WALL BASE COAT         PW       =       PIER WALL SMIM COAT         PW       =       PIER WALL BASE COAT         RF       =       ROOF FLASHING         RF       =       ROF FLASHING         RF       =       ROF FLASHING         SU       =       SINK UNDERCOAT         T       T       =         RF       =       SULATION         WG       =       WINDOW GLALING <t< td=""><td>MC</td><td>= MISCELLANEOUS ADHEATER</td></t<>	MC	= MISCELLANEOUS ADHEATER
NAD       = NO ASBESTOS DETECTED         NAPS       = NOT ANALYZED POSITIVE STOP         PF       = POSITIVE         PI       = PIPE INSULATION         PI       = PIPE INSULATION ADDRESIVE         PLOB       = PLASTER CELINOS BASE COAT         PLOB       = PLASTER CELINOS MACOAT         PUB       = PLASTER CELINOS MACOAT         PUWB       = PLASTER CELINOS MACOAT         PWB       = PLASTER WALL SKIM COAT         PW       = PIPE WRAP         PC       = ROOF FLASHING         RF       = ROOF FLASHING         RF       = SUSPENDED CELLING TILE         SS       = SUSPENDED CANTING         TC       = TRACE         WW       = VALUEND         WC       = WINDOW CALLING         WG       = WINDOW CALLING         WG       = WINDOW CALLING         WT       = WALL TILE         SYMBOL       MATERIAL DESCRIPTION         ZZZZ       ACM FLOOR TILE ONLY         ZZZZ       ACM FLOOR TILE ONLY	NAD       = NO ASESTOS DETECTED         NAPS       = NOT ANALYZED POSITIVE STOP         PF       = POSITIVE         PI       = PIPE INSULATION         PI       = PIPE INSULATION ADHESIVE         PLB       = PLASTER CELING BASE COAT         PLCB       = PLASTER CELING BASE COAT         PLCB       = PLASTER WALL SAW COAT         PWB       = PLASTER WALL SAW COAT         PWB       = PLASTER WALL SAW COAT         PW       = PIPE WRAP         PC       = ROOF FLASHING         RF       = ROOF FLASHING         RF       = SIKS EALANT         SCT       = SISPENDED CELING TILE         SS       = SIKK UNDERCOAT         T       = TRACE         WW       = VILVED COATING         TR       = TRACE         WW       = WINDOW GLAUKING         WG       = WINDOW GLAUKING         WG       = WALTERROOFING         WT       = WALTER FLOORING         SQU       ACM FLOOR TILE ONLY         SQU	NAD       = NO ASESTOS DETECTED         NAPS       = NOT ANALYZED POSITIVE STOP         PF       = POSITIVE         PI       = PIPE INSULATION         PI       = PIPE INSULATION ADHESIVE         PLB       = PLASTER CELING BASE COAT         PLCB       = PLASTER CELING BASE COAT         PLVB       = PLASTER CELING SKIM COAT         PW       = PIPE MASTIC         PW       = PIPE WRAP         PK       = ROOF FLASHING         RF       = ROOF FLASHING         RF       = SUSPENDED CELING TILE         SS       = SIK SEALANT         SU       = SIK SEALANT         SU <td>N</td> <td>= NEGATIVE = NOT ANALYZED</td>	N	= NEGATIVE = NOT ANALYZED
P       =       POSITIVE         PFI       =       PIPE INSULATION         PIA       =       PIPE INSULATION ADJESIVE         PLB       =       PIPE INSULATION ADJESIVE         PLB       =       PLASTER CELING BASE COAT         PLUB       =       PLASTER CELING BASE COAT         PLWB       =       PLASTER WALL SIM COAT         PW       =       PIPE WASTIC         PW       =       PIPE WASTIC         PW       =       PIPE WASTIC         PW       =       PIPE WASTIC         PW       =       PIPE CONTRACTOR         PK       =       ROOF FLASHING         RF       =       ROOF PAPER         SCT       =       SUSENDED CELING TILE         SS       =       SINK SEALANT         SU       =       SINK UNDERCOAT         T       =       TEXTURED COATING         WC       =       WINDOW CALLING         WC       =       WINDOW CALLING         WC       =       WINDOW CALLING         WT       =       WALERROOFING         GU       ACM FLOOR TILE ONLY         COO       ACM FLOOR TILE ONLY	P       =       POSITIVE         PFI       =       PREFITTING INSULATION         PIA       =       PREFITTING INSULATION         PIA       =       PREFITTING INSULATION         PLAB       =       PLASTER CELLING BASE COAT         PLUB       =       PLASTER CELLING BASE COAT         PLWB       =       PLASTER WALL SIM COAT         PW       =       PLASTER WALL SIM COAT         PW       =       PRETER WALL SIM COAT         PW       =       PRETER WALL SIM COAT         PW       =       PRETERATION SELANT         PW       =       PRETERATION SELANT         PW       =       PRETERATION SELANT         PW       =       PRETERATION SELANT         PW       =       REFERATION SELANT         PW       =       PRETERATION SELANT         SC       =       SUSSENDED CELLING TILE         SST       =       SUSSENDED CELLING TILE         SST       =       SUSSENDED CELLING TILE         WT       =       TRACE       WRP         WC       =       WINDOW CAULKING       WC         WG       =       WINDOW CAULKING         WT <td< td=""><td>P       =       POSITIVE         PFI       =       PIPE INSULATION         PIA       =       PIE INSULATION ADJESIVE         PLB       =       PIE INSULATION ADJESIVE         PLB       =       PLASTER CELING BASE COAT         PLUB       =       PLASTER CELING BASE COAT         PLWB       =       PLASTER WALL SIM COAT         PW       =       PIER WALL BASE COAT         PW       =       PIER WALL BIN COAT         PW       =       PIER WALL BIN COAT         PW       =       PIER WALL BIN COAT         PK       =       COAT FLASHING         RF       =       ROOF FLASHING         RF       =       ROOF FLASHING         RF       =       ROOF FLASHING         SU       =       SIME SELANT         SU       =       SIME SELANT&lt;</td><td>NAD</td><td>= NO ASBESTOS DETECTED = NOT ANALYZED POSITIVE STOP</td></td<>	P       =       POSITIVE         PFI       =       PIPE INSULATION         PIA       =       PIE INSULATION ADJESIVE         PLB       =       PIE INSULATION ADJESIVE         PLB       =       PLASTER CELING BASE COAT         PLUB       =       PLASTER CELING BASE COAT         PLWB       =       PLASTER WALL SIM COAT         PW       =       PIER WALL BASE COAT         PW       =       PIER WALL BIN COAT         PW       =       PIER WALL BIN COAT         PW       =       PIER WALL BIN COAT         PK       =       COAT FLASHING         RF       =       ROOF FLASHING         RF       =       ROOF FLASHING         RF       =       ROOF FLASHING         SU       =       SIME SELANT         SU       =       SIME SELANT<	NAD	= NO ASBESTOS DETECTED = NOT ANALYZED POSITIVE STOP
PI       =       PIPE INSULATION ADDESIVE         PICB       =       PIPE INSULATION ADDESIVE         PICB       =       PLASTER CELLING BASE COAT         PLWB       =       PLASTER CELLING BASE COAT         PWB       =       PLASTER WALL BASE COAT         PWB       =       PIPE MASTIC         PWB       =       PIPE WALL BASE COAT         PW       =       PIPE WALL BASE COAT         PW       =       PIPE WARP         PK       =       ROOF FLASHING         RF       =       ROOF FLASHING         RF       =       ROOF FLASHING         RF       =       ROOF FLASHING         RF       =       ROOF FLASHING         SS       =       SUSPENDED CELLING TILE         SS       =       SUNE VIDERCOAT         T       =       TRANSTE         SU       =       SUK WALL         WW       =       WINDOW CAULKING         WG       =       WINDOW CAULKING         WT       =       WALTERPROFING         SWBOL       MATERIAL DESCRIPTION         ZOOS       ACM FLOOR TILE ONLY         ZOOS       ACM FLOOR TILE ONLY     <	PI       =       PIPE INSULATION ADDRESIVE         PIAB       =       PIENSULATION ADDRESIVE         PLOB       =       PLASTER CELLING BASE COAT         PLOB       =       PLASTER CELLING BASE COAT         PLWB       =       PLASTER WALL SKIM COAT         PWB       =       PLASTER WALL SKIM COAT         PWB       =       PIENETRATION SEALANT         PW       =       PIENE WRAP         RC       =       ROOF FLASHING         RF       =       ROOF FLASHING         RF       =       ROOF FLASHING         RF       =       ROOF FLASHING         SU       =       SILK SEALANT         SU       =       SILK UNDERCOAT         T       =       TERATURED COATING         TR       =       TRACE         VW       =       VINDOW GLAZING         WT       =       WINDOW GLAZING         WT       =       WALL WRAP         WC       =       WINDOW GLAZING         WT       =       WALL WRAP         WC       =       WINDOW GLAZING         WT       =       WALL WAP         WW       VALUE WRAP	PI       =       PIPE INSULATION ADDESIVE         PICB       =       PIPE INSULATION ADDESIVE         PICB       =       PLASTER CELLING BASE COAT         PICB       =       PLASTER CELLING BASE COAT         PIWB       =       PLASTER WALL BASE COAT         PWB       =       PIPE WALL BASE COAT         PWB       =       PIPE WALL BASE COAT         PW       =       PIPE WALL BASE COAT         PS       =       ROOF FLASHING         RF       =       ROOF FLASHING         RF       =       ROOF FLASHING         RF       =       ROOF FLASHING         RF       =       SUSPENDED CELLING TILE         SS       =       SUNK UNDERCOAT         T       =       TERATURED COATING         RR       =       WINDOW GALZING         WT       =       WALL WEAP         WC       =       WINDOW GALZING         WT       =       WALL WARP         WC       =       WINDOW GALZING         WT       =       WALL WARP         WW       =       WALL WARP         WW       =       WALLENDES         SYMBOL       MATEP	P PFI	= POSITIVE = PIPE FITTING INSULATION
PLOB       =       PLASTER CELING BASE COAT         PLOB       =       PLASTER CELING BASE COAT         PLWB       =       PLASTER WALL BASE COAT         PW       =       PIER WALL BASE COAT         PW       =       PIER TRATION SEALANT         PW       =       PIER WALS WIN COAT         PK       =       ROF FLASHING         RF       =       ROOF FLASHING         RF       =       ROF CEMENT         RF       =       ROF FLASHING         RP       =       SINK SALANT         SU       =       SINK UNDERCOAT         T       =       TRASTE         TC       =       TEXTURED COATING         T       =       TRASTE         TC       =       TEXTURED COATING         WW       =       WATERPROFING         WW       =       WATERPROFING         WF       =       WATERPROFING         WF       =       WATERPROFING         WW       =       WATERPROFING         WW       =       WATERPROFING         SYMBOL       MATERPROFING         ACM FLOOR TILE ONLY       ACM SINK UNDERCOAT <td< td=""><td>PLCB       =       PLASTER CELING BASE COAT         PLCB       =       PLASTER CELING BASE COAT         PLWB       =       PLASTER WALL BASE COAT         PW       =       PIER WALL BASE COAT         PW       =       PIER TRAITION SELANT         PW       =       PIER WALL BASE COAT         PK       =       ROF FLASHING         RF       =       ROOF FLASHING         RF       =       ROF CEMENT         RF       =       ROF FLASHING         RP       =       SUBSENDED CELING TILE         SS       =       SINK SELANT         SU       =       SINK UNDERCOAT         T       =       TRAST         T       =       TRADE         VW       =       VALVE WRAP         VW       =       WATERPROFING         WT       =       WATERPROFING         WT       =       WATERPROFING         SYMBOL       MATERIAL DESCRIPTION         ZZZA       ACM FLOOR TILE ONLY         ACM SINK UNDERCOAT       -         @       ACM FLOOR TILE ONLY         ACM FLOOR TILE ONLY       -         ACM PIPE INSULATION       -</td><td>PLCB       =       PLASTER CELING BASE COAT         PLUB       =       PLASTER CELING BASE COAT         PLWB       =       PLASTER WALL BASE COAT         PW       =       PIER WALL BASE COAT         PW       =       PIER TRAITION SELANT         PW       =       PIER WALS MIK COAT         PK       =       ROF FLASHING         RF       =       ROOF FLASHING         RF       =       ROF FLASHING         SU       =       SINK UNDERCOAT         T       =       TRASTE         TC       =       TEADE         VW       =       VALVE WRAP         VW       =       WATERPROFING         WT       =       WATERPROFING         WF       =       WATERPROFING         WT       =       WATERPROFING         SYMBOL       MATERIAL DESCRIPTION         ZZZZ       ACM FLOOR TILE ONLY         ACM SINK UNDERCOAT       -         MOR       ACM F</td><td>PI PIA</td><td></td></td<>	PLCB       =       PLASTER CELING BASE COAT         PLCB       =       PLASTER CELING BASE COAT         PLWB       =       PLASTER WALL BASE COAT         PW       =       PIER WALL BASE COAT         PW       =       PIER TRAITION SELANT         PW       =       PIER WALL BASE COAT         PK       =       ROF FLASHING         RF       =       ROOF FLASHING         RF       =       ROF CEMENT         RF       =       ROF FLASHING         RP       =       SUBSENDED CELING TILE         SS       =       SINK SELANT         SU       =       SINK UNDERCOAT         T       =       TRAST         T       =       TRADE         VW       =       VALVE WRAP         VW       =       WATERPROFING         WT       =       WATERPROFING         WT       =       WATERPROFING         SYMBOL       MATERIAL DESCRIPTION         ZZZA       ACM FLOOR TILE ONLY         ACM SINK UNDERCOAT       -         @       ACM FLOOR TILE ONLY         ACM FLOOR TILE ONLY       -         ACM PIPE INSULATION       -	PLCB       =       PLASTER CELING BASE COAT         PLUB       =       PLASTER CELING BASE COAT         PLWB       =       PLASTER WALL BASE COAT         PW       =       PIER WALL BASE COAT         PW       =       PIER TRAITION SELANT         PW       =       PIER WALS MIK COAT         PK       =       ROF FLASHING         RF       =       ROOF FLASHING         RF       =       ROF FLASHING         SU       =       SINK UNDERCOAT         T       =       TRASTE         TC       =       TEADE         VW       =       VALVE WRAP         VW       =       WATERPROFING         WT       =       WATERPROFING         WF       =       WATERPROFING         WT       =       WATERPROFING         SYMBOL       MATERIAL DESCRIPTION         ZZZZ       ACM FLOOR TILE ONLY         ACM SINK UNDERCOAT       -         MOR       ACM F	PI PIA	
PLWB       =       PLASTER WALL SINK COAT         PM       =       PIPE MASTIC         PS       =       PERETRATION SEALANT         PW       =       PIPE WASTIC         PK       =       ROF FLASHING         RF       =       ROOF FLASHING         RF       =       ROOF FLASHING         RF       =       ROF FLASHING         RF       =       ROF FLASHING         RF       =       ROF FLASHING         RF       =       ROF FLASHING         SU       =       SINK UNDERCOAT         T       =       TRASHE         TC       =       TEXTURED COATING         TR       =       TRACE         VW       =       VALVE WAP         WG       =       WINDOW CAULKING         WG       =       WINDOW CAULKING         WF       =       WATERPROFING         WT       =       WALL TILE         SYMBOL       MATERIAL DESCRIPTION         ZZZZ       ACM FLOOR TILE ONLY         ACM SINK UNDERCOAT       ACM SINK UNDERCOAT         @       ACM PIPE INSULATION         @       ACM PIPE INSULATION	PLWB       =       PLASTER WALL SASE COAT         PM       =       PIPE MASTIC         PS       =       PERETRATION SEALANT         PW       =       PIPE WARP         RC       =       ROOF FLASHING         RF       =       ROOF FLASHING         SU       =       SINK UNDERCOAT         T       =       TRASHIE         TC       =       TEXTURED COATING         TR       =       TRACE         VW       =       VALVE WRAP         WG       =       WINDOW GAULKING         WG       =       WINDOW GAULKING         WG       =       WALETROOFING         WT       =       WALL TILE         SYMBOL       MATERIAL DESCRIPTION         ZZZZA       ACM FLOOR TILE ONLY         ACM SINK UNDERCOAT       -         @       ACM FLOOR TILE ONLY         ZZZZA       ACM FLOOR TILE ONLY         ZZZA       ACM FLOOR TILE ONLY	PLWB       =       PLASTER WALL SASE COAT         PM       =       PIPE MASTIC         PS       =       PERETRATION SEALANT         PW       =       PIPE MASTIC         PK       =       ROOF FLASHING         RF       =       ROOF FLASHING         SU       =       SINK UNDERCOAT         T       T       =         SU       =       SINK UNDERCOAT         T       =       TRASHE         VW       =       VALVE WRAP         WG       =       WINDOW CAULKING         WG       =       WINDOW CAULKING         WG       =       WALETROOFING         WT       =       WALL TILE         SYMBOL       MATERIAL DESCRIPTION         ZZZZ       ACM FLOOR TILE ONLY         ACM SINK UNDERCOAT       -         @       ACM FLOOR TILE ONLY         ACM SINK UNDERCOAT       -         @       ACM FLOOR TILE ONLY         ACM SINK UNDERC	PLCS	= PLASTER CEILING BASE COAT = PLASTER CEILING SKIN COAT
PS       =       PENETRATION SEALANT         PW       =       PROF PAPER         RC       =       ROOF CEMENT         RF       =       ROOF PAPER         SCT       =       SUBMEDD CEILING TILE         SS       =       SINK SEALANT         SU       =       SIKK UNDERCOAT         T       =       TRANSITE         TC       =       TEXTRED COATING         TR       =       TRACE         VW       =       VULVE WRAP         WC       =       WINDOW CALLING         WG       =       WINDOW CALLING         WG       =       WINDOW CALLING         WG       =       WALE TILE         SYMBOL       MATERIAL DESCRIPTION         ZZZZ       ACM FLOOR TILE ONLY         ACM SINK UNDERCOAT       ACM SINK UNDERCOAT         @       ACM PIPE INSULATION         @       ACM PIPE FILTING INSULATION         @       ACM MONE CAULK         @       ACM MONE CAULK         @       ACM MONE CAULK         @       ACM DOOR WINDOW CAULK         @       ACM DOOR WINDOW CAULK         @       ACM DOOR WINDOW CAULK	PS       =       PENETRATION SEALANT         PW       =       PROF PAPER         RC       =       ROOF CEMENT         RF       =       ROOF PAPER         SCT       =       SUBMEDDED CELING TILE         SS       =       SINK SEALANT         SU       =       SINK UNDERCOAT         T       =       TRANSITE         TC       =       TEXTRED COATING         TR       =       TRACE         VW       =       VALVE WRAP         WC       =       WINDOW GLAZING         WF       =       WALE WRAP         WC       =       WINDOW CALLKING         WG       =       WINDOW CALLKING         WG       =       WALETREDOFING         SYMBOL       MATERIAL DESCRIPTION         SQL       ACM FLOOR TILE ONLY         ACM SINK UNDERCOAT       ACM SINK UNDERCOAT         @       ACM FLOOR TILE ONLY         ACM SINK UNDERCOAT       ACM SINK UNDERCOAT         @       ACM PIPE INSULATION         @       ACM PIPE INSULATION         @       ACM MORE CAULK         @       ACM MOOR CAULK         @       ACM DOO	PS       =       PENETRATION SEALANT         PW       =       PROF PAPER         RC       =       ROOF CEMENT         RF       =       ROOF CEMENT         RF       =       ROOF PAPER         SCT       =       SUBMEDDED CELING TILE         SS       =       SINK SEALANT         SU       =       SINK UNDERCOAT         T       =       TRANSITE         TC       =       TEXTREDE COATING         TR       =       TRACE         VW       =       VALVE WRAP         WC       =       WINDOW CALZING         WF       =       WALETRED COATING         WG       =       WINDOW CALZING         WF       =       WALETRED COATING         WG       =       WINDOW CALLKING         WG       =       WALETRED COATING         WT       =       WALETRED COATING         SYMBOL       MATERIAL DESCRIPTION         ZCZ       ACM FLOOR TILE ONLY         ACM FLOOR TILE ONLY       ACM FLOOR TILE ONLY         ACM FLOOR TILE ONLY       ACM FLOOR TILE ONLY         ACM PIPE INSULATION       ACM FLOOR TILE ONLY         ACM PIPE FITT	PLWS	= PLASTER WALL BASE COAT = PLASTER WALL SKIM COAT
SCT = SUSPENDED CELLING TILE SC = SINK SELANT T = TRANSTE TC = TEXTURED COATING TR = TRACE WW = VALVE WRAP WC = WINDOW CAULKING WF = WALL TILE SYMBOL MATERIAL DESCRIPTION COMPANY MT = WALL TILE SYMBOL ACM FLOOR TILE ONLY ACM FLOOR TILE ONLY ACM FIPE INSULATION COM ACM SINE UNDERCOAT COM ACM PIPE FITTING INSULATION COM ACM PIPE FITTING INSULATION COM ACM BREECHING INSULATION COM ACM BREECHING INSULATION COM ACM BREECHING INSULATION COM ACM BREECHING INSULATION COM ACM DOOR CAULK COM ACM ACM DOOR CAULK COM ACM ACM DOOR CAULK COM ACM ACM DOOR CAULK COM ACM ACM ACM ACM ACM ACM ACM ACM ACM AC	SCT       = SUSPENDED CELLING TILE         SS       = SINK SELANT         T       = TRANSITE         TC       = TEXTURED COATING         TR       = TRACE         VW       = VALVE WRAP         WC       = WINDOW CAULKING         WG       = WINDOW CAULKING         WG       = WINDOW CAULKING         WG       = WINDOW CAULKING         WF       = WALL TILE         SYMBOL       MATERIAL DESCRIPTION         ZZZ2       ACM FLOOR TILE ONLY         ACM SHEET FLOORING       ACM SHEET FLOORING         GU       ACM FILE ONLY         ACM FILE ONLY       ACM SHEET FLOORING         GU       ACM FILE ONLY         ACM PIPE FITTING INSULATION       B         ACM PIPE FITTING INSULATION       ACM BEECHING INSULATION         GU       ACM PIPE FITTING INSULATION         GU       ACM DOOR CAULK         GU       ACM DOOR CAULK         GU       ACM DOOR CAULK         GU       ACM DOOR WINDOW CLAZING         IN THIS DRAWING.       IN THE LEGEND ARE USED         IN THIS DRAWING.       IN THE S DRAWING.         2.       BLACK ROOFING CEMENT UNDER SLATE         SHINGLES AT ROOF AND D	SCT       = SUSPENDED CELLING TILE         SS       = SINK SELANT         T       = TRANSITE         TC       = TEXTURED COATING         TR       = TRACE         VW       = VALVE WRAP         WC       = WINDOW CAULKING         WG       = WINDOW CAULKING         WG       = WINDOW CAULKING         WG       = WINDOW CAULKING         WF       = WALL TILE         SYMBOL       MATERIAL DESCRIPTION         ZZZI       ACM FLOOR TILE ONLY         ACM SHEET FLOORING       ACM SHEET FLOORING         GU       ACM FIPE INSULATION         GU       ACM PIPE FITTING INSULATION         GI       ACM PIPE FITTING INSULATION         GI       ACM PIPE FITTING INSULATION         GU       ACM PIPE FITTING INSULATION         GU       ACM PIPE FITTING INSULATION         GU       ACM DOOR CAULK         GU       ACM DOOR CAULK         GU       ACM DOOR WINDOW GLAZING         IN THIS DRAWING.       IN THE LEGEND ARE USED         IN THIS DRAWING.       IN THE S DRAWING.         2.       BLACK ROOFING CEMENT UNDER SLATE         SHINGLES AT ROOF AND DORMERS IS ACM.       ACM PIPE FITTING CEMENT AND PIPE	PS	= PENETRATION SEALANT
SCT = SUSPENDED CELLING TILE SS = SINK SEALANT T = TRANSTE T = TRANSTE TC = TEXTURED COATING TR = TRACE VW = VALVE WRAP WG = WINDOW CALLING WF = WALL TILE SYMBOL MATERIAL DESCRIPTION ZZZI ACM FLOOR TILE ONLY ACM FLOOR TILE ONLY ACM FLOOR TILE ONLY ACM FIPE FITTING INSULATION T ACM PIPE FITTING CEMENT AND PIPE IN THIS DRAWING. 2. BLACK ROOFING CEMENT UNDER SLATE SHINGLES AT ROOF AND DORMERS IS ACM. 3. ACM PIPE FITTING CEMENT AND PIPE INSULATION PIPE FITTING CEMENT AND PIPE	SCT = SUSPENDED CELLING TILE SS = SINK SELANT T = TRANSITE TC = TEXTURED COATING TR = TRACE VW = VALVE WRAP WG = WINDOW CAULKING WF = WALL TILE SYMBOL MATERIAL DESCRIPTION ZZZI ACM FLOOR TILE ONLY ACM FLOOR TILE ONLY ACM SHEET FLOORING SU ACM SHEET FLOORING SU ACM SHEET FLOORING ACM SHE FLOORING ACM SHEET FLOORING ACM SHEET FLOORING AC	SCT = SUSPENDED CELLING TILE SS = SINK SEALANT T = TRANSTE T = TRANSTE TC = TEXTURED COATING TR = TRACE VW = VALVE WRAP WG = WINDOW CALLING WF = WALL TILE SYMBOL MATERIAL DESCRIPTION ZZZI ACM FLOOR TILE ONLY ACM FLOOR TILE ONLY ACM SHEET FLOORING SU ACM SHEET FLOORING SU ACM SHEET FLOORING ACM SHEET FLOORING SU ACM SHEET FLOORING ACM SHEET FLOORING SU ACM SHEET FLOORING ACM BREECHING INSULATION P ACM BREECHING INSULATION CT ACM BREECHING INSULATION TO ACM BREECHING INSULATION CT ACM BREECHING INSULATION CT ACM DOOR CAULK C ACM DOOR CAULK C ACM DOOR VINDOW GLAZING NOT ALL SYMBOLS IN THE LEGEND ARE USED IN THIS DRAWING. 2. BLACK ROOFING CEMENT UNDER SLATE SHINGLES AT ROOF AND DORMERS IS ACM. 3. ACM PIPE FITTING CEMENT AND PIPE INSULATION PRESENT INSIDE WET WALLS,	RC	
SS       = SINK SEALANT         SU       = SINK UNDERCOAT         T       = RANSITE         TC       = TEXTRED COATING         TR       = TRACE         VW       = VALVE WEAP         WC       = WINDOW CALZING         WP       = WALL TILE         SYMBOL       MATERIAL DESCRIPTION         ZZZ       ACM FLOOR TILE ONLY         ACM SINK UNDERCOAT       R         ACM SINK UNDERCOAT       R         ACM SINK UNDERCOAT       ACM SINK UNDERCOAT         RIM       ACM PIPE INSULATION         GI       ACM TANK INSULATION         GI       ACM MOOR CAULK         GI       ACM DOOR CAULK         GI       ACM DOOR WINDOW CALZING         IN THIS DRAWING.       IN THE LEGEND ARE USED         IN THIS DRAWING.       IN THIS DRAWING.         2. BLACK ROOFING CEMENT UNDER SLATE         SHINGLES AT	SS       = SINK SEALANT         SU       = SINK UNDERCOAT         T       = RANSITE         TC       = TRANSITE         TC       = TRANSITE         TR       = TRACE         YW       = VALVEWEAP         WC       = WINDOW CALLKING         WG       = WINDOW CALLKING         WG       = WALL TILE         SYMBOL       MATERIAL DESCRIPTION         ZZZZ       ACM FLOOR TILE ONLY         ACM SINK UNDERCOAT       ACM SINK UNDERCOAT         @       ACM SINK UNDERCOAT         @       ACM PIPE INSULATION         @       ACM SINK UNDERCOAT         @       ACM SINK UNDERCOAT         @       ACM PIPE INSULATION         @       ACM MORE INSULATION         @       ACM MOOR CAULK         @       ACM DOOR WINDOW CAULK         @       ACM DOOR CAULK         @       ACM DOOR WINDOW GLAZING    INOT ALL SYMBOLS IN THE LEGEND ARE USED IN THIS DRAWING. 2. BLACK ROOFING CEMENT UNDER SLATE SHINGLES AT ROOF AND DORMERS IS ACM. 3. ACM PIPE FITTING CEMENT AND PIPE INSULATION PRESENT INSIDE WET WALLS,	SS       = SINK SEALANT         SU       = SINK UNDERCOAT         T       = RANSITE         TC       = TEXTRED COATING         TR       = TRACE         VW       = VALVEWEAP         WC       = WINDOW CAJLING         WG       = WINDOW CAJLING         WG       = WINDOW CAJLING         WF       = WALL TILE         SYMBOL       MATERIAL DESCRIPTION         ZZZ       ACM FLOOR TILE ONLY         ACM SINK UNDERCOAT       ACM SINK UNDERCOAT         @       ACM SINK UNDERCOAT         @       ACM FILE ONLY         ACM FILE FLOORING       SU         ACM FILE INSULATION       ACM SINK UNDERCOAT         @       ACM FILE INSULATION         @       ACM MEET HINGULATION         @       ACM FILE INSULATION         @       ACM DOOR CAULK         @       ACM DOOR CAULK         @       ACM DOOR WINDOW CALZING         IN THIS DRAWING.       IN THE LEGEND ARE USED         IN THIS DRAWING.       SACM DOR AND D	RP	= ROOF PAPER = SUSPENDED CEILING THE
T       = TRANSITE         TC       = TRANSITE         TR       = TRACE         VW       = VALVE WRAP         WC       = WINDOW CALZING         WP       = WALL REPROFING         WT       = WALL TILE         SYMBOL       MATERIAL DESCRIPTION         ZZZ       ACM FLOOR TILE ONLY         ACM SHEET FLOORING       ACM SHEET FLOORING         SU       ACM SHEET FLOORING         SU       ACM SHEET FLOORING         SU       ACM PIPE INSULATION         F       ACM PIPE FITTING INSULATION         G       ACM BREECHING INSULATION         G       ACM DOOR CAULK         ACM DOOR WINDOW CAULK       ACM DOOR CAULK         C       ACM DOOR WINDOW GLAZING         NOTES       I. NOT ALL SYMBOLS IN THE LEGEND ARE USED IN THIS DRAWING.         2. BLACK ROOFING CEMENT UNDER SLATE SHINGLES AT ROOF AND DORMERS IS ACM.         3. ACM PIPE FITTING CEMENT AND PIPE INSULATION PRESENT INSIDE WET WALLS,	T       = TRANSITE         TC       = TRANSITE         TR       = TRACE         VW       VALVE WRAP         WC       = WINDOW CALZING         WP       = WALL TILE         SYMBOL       MATERIAL DESCRIPTION         ZZZ       ACM FLOOR TILE ONLY         ACM SHEET FLOORING       ACM SHEET FLOORING         SU       ACM SHEET FLOORING         SI       ACM SHEET FLOORING         SI       ACM PIPE INSULATION         B       ACM PIPE FITTING INSULATION         C       ACM BREECHING INSULATION         C       ACM DOOR CAULK         ACM DOOR WINDOW CALZING       ACM DOOR WINDOW CALZING         NOTES       I. NOT ALL SYMBOLS IN THE LEGEND ARE USED IN THIS DRAWING.         2. BLACK ROOFING CEMENT UNDER SLATE SHINGLES AT ROOF AND DORMERS IS ACM.         3. ACM PIPE FITTING CEMENT AND PIPE INSULATION PRESENT INSIDE WET WALLS,	T       = TRANSITE         TC       = TRANSITE         TR       = TRACE         W       VALVE WRAP         WC       = WINDOW CALZING         WP       = WALL REPROFING         WT       = WALL TILE         SYMBOL       MATERIAL DESCRIPTION         ZZZ       ACM FLOOR TILE ONLY         ACM SHEET FLOORING       ACM SHEET FLOORING         SU       ACM SHEET FLOORING         SU       ACM SHEET FLOORING         SU       ACM PIPE INSULATION         F       ACM PIPE FITTING INSULATION         G       ACM BREECHING INSULATION         G       ACM MERCECHING INSULATION         G       ACM BOLER INSULATION         G       ACM DOOR CAULK         ACM DOOR CAULK       ACM DOOR CAULK         C       ACM DOOR WINDOW CALZING         IN THIS DRAWING.       IN THE LEGEND ARE USED         IN THIS DRAWING.       IN THE LEGEND ARE USED         IN THIS DRAWING.       SLACK ROOFING CEMENT UNDER SLATE         SHINGLES AT ROOF AND DORMERS IS ACM.       ACM PIPE FITTING CEMENT AND PIPE         INSULATION PRESENT INSIDE WET WALLS,       INSULATION PRESENT INSIDE WET WALLS,	SS	= SINK SEALANT = SINK UNDERCOAT
TR = TRACE W = VALVE WRAP WC = WINDOW CALZING WG = WINDOW CALZING WP = WALL TILE SYMBOL MATERRACING ACM FLOOR TILE ONLY ACM FLOOR TILE ONLY ACM SHEET FLOORING CO ACM SHEET FLOORING CO ACM SHEET FLOORING CO ACM SHEET FLOORING ACM FIPE INSULATION CO ACM PIPE FITTING INSULATION CO ACM FIPE FITTING INSULATION CO ACM BREECHING INSULATION CO ACM BREECHING INSULATION CO ACM DOOR CAULK CO ACM DOOR CAULK CO ACM DOOR WINDOW GLAZING NOTES 1. NOT ALL SYMBOLS IN THE LEGEND ARE USED IN THIS DRAWING. 2. BLACK ROOFING CEMENT UNDER SLATE SHINGLES AT ROOF AND DORMERS IS ACM. 3. ACM PIPE FITTING CEMENT AND PIPE INSULATION PRESENT INSIDE WET WALLS,	TR = TRACE W = VALVE WRAP WC = WINDOW CALZING WG = WINDOW CALZING WP = WALL TILE SYMBOL MATERROOFING WT = WALL TILE SYMBOL ACM FLOOR TILE ONLY ACM SHEET FLOORING ACM SHEET FLOORING ACM SHE FLOORING ACM BOLER INSULATION ACM BOLER INSULATION ACM BOLER INSULATION ACM BOLER INSULATION ACM DOOR CAULK ACM DOOR WINDOW CALZING NOT ALL SYMBOLS IN THE LEGEND ARE USED IN THIS DRAWING. 2. BLACK ROOFING CEMENT UNDER SLATE SHINGLES AT ROOF AND DORMERS IS ACM. 3. ACM PIPE FITTING CEMENT AND PIPE INSULATION PRESENT INSIDE WET WALLS,	TR = TRACE W = VALVE WRAP WC = WINDOW CALZING WG = WINDOW CALZING WP = WAIL TILE SYMBOL MATERROOFING WT = WALL TILE SYMBOL ACM FLOOR THE ONLY ACM FLOOR THE ONLY ACM SHEET FLOORING CO ACM SHEET FLOORING CO ACM SHEET FLOORING ACM PIPE INSULATION CO ACM PIPE FITTING INSULATION CO ACM BREECHING INSULATION CO ACM BREECHING INSULATION CO ACM BREECHING INSULATION CO ACM DOOR CAULK CO ACM DOOR CAULK CO ACM DOOR WINDOW CALZING NOTES 1. NOT ALL SYMBOLS IN THE LEGEND ARE USED IN THIS DRAWING. 2. BLACK ROOFING CEMENT UNDER SLATE SHINGLES AT ROOF AND DORMERS IS ACM. 3. ACM PIPE FITTING CEMENT AND PIPE INSULATION PRESENT INSIDE WET WALLS,	T	= TRANSITE
WP       =       WATERRADING         SYMBOL       MATERIAL DESCRIPTION         ZZZI       ACM FLOOR TILE ONLY         ACM SHEET FLOORING       ACM SHEET FLOORING         SD       ACM SHEET FLOORING         GD       ACM PIPE INSULATION         GD       ACM MEDERCOAT         GD       ACM PIPE INSULATION         GD       ACM DELER INSULATION         ACM BEECHING INSULATION       ACM BOLER INSULATION         ACM DOLE INSULATION       ACM DOLE INSULATION         ACM DOLE NUNDOW CAULK       ACM DOOR CAULK         ACM DOOR WINDOW CAULK       ACM DOOR WINDOW GLAZING         IN THIS DRAWING:       IN THE LEGEND ARE USED IN THIS DRAWING:         2. BLACK ROOFING CEMENT UNDER SLATE SHINGLES AT ROOF AND DORMERS IS ACM.         3. ACM PIPE FITTING CEMENT AND PIPE INSULATION PRESENT INSIDE WET WALLS,	WP       =       WATERRADENE         SYMBOL       MATERIAL DESCRIPTION         ZZZI       ACM FLOOR TILE ONLY         ACM SINK UNDERCOAT       ACM SINK UNDERCOAT         @1       ACM BREECHING INSULATION         @1       ACM BREECHING INSULATION         @1       ACM BOILER INSULATION         @2       ACM BOILER INSULATION         @3       ACM BOILER INSULATION         @4       ACM DOOR CAULK         @5       ACM DOOR CAULK         @5       ACM DOOR CAULK         @5       ACM DOOR CAULK         @5       ACM DOOR WINDOW CLAZING         DO       ACM DOOR WINDOW CLAZING         DO       ACM DOOR WINDOW CLAZING         1.       NOT ALL SYMBOLS IN THE LEGEND ARE USED IN THIS DRAWING.         2.       BLACK ROOFING CEMENT UNDER SLATE         SHINGLES AT ROOF AND DORMERS IS ACM.       3. ACM PIPE FITTING CEMENT AND PIPE INSULATION PRESENT INSIDE WET WALLS,	WP       =       WATERRADENE         SYMBOL       MATERIAL DESCRIPTION         ZZZI       ACM FLOOR TILE ONLY         ACM SINK UNDERCOAT       ACM SINK UNDERCOAT         @1       ACM PIPE INSULATION         @1       ACM SINK UNDERCOAT         @1       ACM PIPE INSULATION         @1       ACM BREECHING INSULATION         @1       ACM BREECHING INSULATION         @2       ACM BOILER INSULATION         @3       ACM BOILER INSULATION         @4       ACM BOILER INSULATION         @5       ACM DOOR CAULK         @5       ACM DOOR CAULK         @5       ACM DOOR WINDOW CLAZING         DOT ALL SYMBOLS IN THE LEGEND ARE USED IN THIS DRAWING.         2.       BLACK ROOFING CEMENT UNDER SLATE SHINGLES AT ROOF AND DORMERS IS ACM.         3. ACM PIPE FITTING CEMENT AND PIPE INSULATION PRESENT INSIDE WET WALLS,	TR VW	= TRACE = VALVE WRAP
WT       =       WALL TILE         SYMBOL       MATERIAL DESCRIPTION         ZZZ       ACM FLOOR TILE ONLY         ACM SHEET FLOORING         SD       ACM SHEET FLOORING         SD       ACM PIPE INSULATION         GP       ACM PIPE INSULATION         GP       ACM PIPE INSULATION         GD       ACM DEPECHING INSULATION         GD       ACM DEPECHING INSULATION         GD       ACM BOILER INSULATION         GD       ACM BOILER INSULATION         GD       ACM DOOR CAULK         GC       ACM DOOR CAULK         GC       ACM DOOR WINDOW CLAZING         NOTES         1. NOT ALL SYMBOLS IN THE LEGEND ARE USED IN THIS DRAWING.         2. BLACK ROOFING CEMENT UNDER SLATE SHINGLES AT ROOF AND DORMERS IS ACM.         3. ACM PIPE FITTING CEMENT AND PIPE INSULATION PRESENT INSIDE WET WALLS,	WT       =       WALL TILE         SYMBOL       MATERIAL DESCRIPTION         ZZZ       ACM FLOOR TILE ONLY         ACM SHEET FLOORING         SD       ACM SINK UNDERCOAT         IP       ACM PIPE INSULATION         IP       ACM PIPE FITTING INSULATION         IP       ACM BREECHING INSULATION         IP       ACM BREECHING INSULATION         IP       ACM BREECHING INSULATION         IP       ACM BOLER INSULATION         IN       ACM BOLER INSULATION         IP       ACM DOOR CAULK         IP       ACM DOOR WINDOW CLAZING         INOTES       IN THIS DRAWING.         2.       BLACK ROOFING CEMENT UNDER SLATE         SHINGLES AT ROOF AND DORMERS IS ACM.       3. ACM PIPE FITTING CEMENT AND PIPE         INSULATION PRESENT INSIDE WET WALLS,       INSULATION PRESENT INSIDE WET WALLS,	WT       =       WALL TILE         SYMBOL       MATERIAL DESCRIPTION         ZZZ       ACM FLOOR TILE ONLY         ACM FLOOR TILE ONLY         ACM SHEET FLOORING         SD       ACM PIPE INSULATION         GP       ACM PIPE FITTING INSULATION         GP       ACM PIPE FITTING INSULATION         GP       ACM BREECHING INSULATION         GD       ACM BREECHING INSULATION         GD       ACM BOILER INSULATION         GO       ACM DOOR CAULK         GC       ACM DOOR CAULK         GC       ACM DOOR WINDOW CLAZING         NOTES         1. NOT ALL SYMBOLS IN THE LEGEND ARE USED IN THIS DRAWING.         2. BLACK ROOFING CEMENT UNDER SLATE SHINGLES AT ROOF AND DORMERS IS ACM.         3. ACM PIPE FITTING CEMENT AND PIPE INSULATION PRESENT INSIDE WET WALLS,	WG	= WINDOW CAULKING = WINDOW GLAZING
ACM FLOOR TILE ONLY ACM FLOOR TILE ONLY ACM SHEET FLOORING ACM PIPE INSULATION ACM PIPE FITTING INSULATION ACM PIPE FITTING INSULATION ACM BREECHING CAULK ACM DOOR WINDOW GLAZING IN THIS DRAWING. 2. BLACK ROOFING CEMENT UNDER SLATE SHINGLES AT ROOF AND DORMERS IS ACM. 3. ACM PIPE FITTING CEMENT AND PIPE INSULATION PRESENT INSIDE WET WALLS,	ACM FLOOR TILE ONLY ACM FLOOR TILE ONLY ACM SHEET FLOORING ACM SINK UNDERCOAT P ACM PIPE FITTING INSULATION ACM PIPE FITTING INSULATION ACM BREECHING CAULK ACM DOOR WINDOW GLAZING <u>NOTES</u> 1. NOT ALL SYMBOLS IN THE LEGEND ARE USED IN THIS DRAWING. 2. BLACK ROOFING CEMENT UNDER SLATE SHINGLES AT ROOF AND DORMERS IS ACM. 3. ACM PIPE FITTING CEMENT AND PIPE INSULATION PRESENT INSIDE WET WALLS,	ACM FLOOR TILE ONLY ACM FLOOR TILE ONLY ACM SHEET FLOORING ACM SHEET FLOORING ACM PIPE INSULATION ACM PIPE FITTING INSULATION ACM PIPE FITTING INSULATION ACM BREECHING INSULATION ACM DOOR WINDOW GLAZING ACM DOOR WINDOW GLAZING NOTES 1. NOT ALL SYMBOLS IN THE LEGEND ARE USED IN THIS DRAWING. 2. BLACK ROOFING CEMENT UNDER SLATE SHINGLES AT ROOF AND DORMERS IS ACM. 3. ACM PIPE FITTING CEMENT AND PIPE INSULATION PRESENT INSIDE WET WALLS,	WP WT	= WATENPROOFING = WALL TILE
ACM SHEET FLOORING ACM SINK UNDERCOAT P ACM PIPE INSULATION ACM PIPE FITTING INSULATION ACM PIPE FITTING INSULATION ACM BREECHING CAULK ACM DOOR WINDOW GLAZING <u>NOTES</u> 1. NOT ALL SYMBOLS IN THE LEGEND ARE USED IN THIS DRAWING. 2. BLACK ROOFING CEMENT UNDER SLATE SHINGLES AT ROOF AND DORMERS IS ACM. 3. ACM PIPE FITTING CEMENT AND PIPE INSULATION PRESENT INSIDE WET WALLS,	ACM SHEET FLOORING ACM SINK UNDERCOAT P ACM PIPE INSULATION ACM PIPE FITTING INSULATION ACM PIPE FITTING INSULATION ACM BREECHING CAULK ACM DOOR WINDOW GLAZING <u>NOTES</u> 1. NOT ALL SYMBOLS IN THE LEGEND ARE USED IN THIS DRAWING. 2. BLACK ROOFING CEMENT UNDER SLATE SHINGLES AT ROOF AND DORMERS IS ACM. 3. ACM PIPE FITTING CEMENT AND PIPE INSULATION PRESENT INSIDE WET WALLS,	ACM SHEET FLOORING ACM SINK UNDERCOAT P ACM PIPE INSULATION ACM PIPE FITTING INSULATION ACM PIPE FITTING INSULATION ACM BREECHING INSULATION ACM BREECHING INSULATION ACM BREECHING INSULATION ACM BREECHING INSULATION ACM BREECHING INSULATION ACM BREECHING INSULATION ACM DOOR CAULK ACM DOOR CAULK ACM DOOR CAULK ACM DOOR WINDOW GLAZING NOTES 1. NOT ALL SYMBOLS IN THE LEGEND ARE USED IN THIS DRAWING. 2. BLACK ROOFING CEMENT UNDER SLATE SHINGLES AT ROOF AND DORMERS IS ACM. 3. ACM PIPE FITTING CEMENT AND PIPE INSULATION PRESENT INSIDE WET WALLS,	SYMBOL	MATERIAL DESCRIPTION
ACM SINK UNDERCOAT     ACM SINK UNDERCOAT     ACM PIPE INSULATION     ACM PIPE FITTING INSULATION     ACM BREECHING INSULATION     ACM BREECHING INSULATION     ACM BREECHING INSULATION     ACM BOILER     ACM DOOR CAULK     ACM	ACM SINK UNDERCOAT     ACM SINK UNDERCOAT     ACM PIPE INSULATION     ACM PIPE FITTING INSULATION     ACM BREECHING INSULATION     ACM BREECHING INSULATION     ACM BREECHING INSULATION     ACM BOILER     ACM DOOR WINDOW GLAZING     INOT ALL SYMBOLS IN THE LEGEND ARE USED     IN THIS DRAWING.     BLACK ROOFING CEMENT UNDER SLATE     SHINGLES AT ROOF AND DORMERS IS ACM.     ACM PIPE FITTING CEMENT AND PIPE     INSULATION PRESENT INSIDE WET WALLS,	ACM SINK UNDERCOAT     ACM SINK UNDERCOAT     ACM PIPE INSULATION     ACM PIPE FITTING INSULATION     ACM BREECHING INSULATION     ACM BREECHING INSULATION     ACM BREECHING INSULATION     ACM BOILER     ACM DOOR CAULK     ACM DOOR CAULK     ACM DOOR WINDOW GLAZING     INOT ALL SYMBOLS INT HE LEGEND ARE USED     IN THIS DRAWING. 2. BLACK ROOFING CEMENT UNDER SLATE     SHINGLES AT ROOF AND DORMERS IS ACM. 3. ACM PIPE FITTING CEMENT AND PIPE     INSULATION PRESENT INSIDE WET WALLS,		
ACM PIPE FITTING INSULATION     ACM PIPE FITTING INSULATION     ACM BREECHING INSULATION     ACM BREECHING INSULATION     ACM BOILER INSULATION     ACM PIPE FITTING CEMENT AND PIPE     INSULATION PRESENT INSIDE WET WALLS,	ACM PIPE FITTING INSULATION     ACM PIPE FITTING INSULATION     ACM BREECHING INSULATION     ACM BOILER IN     ACM BOILER IN     ACM BOILER IN	ACM PIPE FITTING INSULATION     ACM PIPE FITTING INSULATION     ACM BREECHING INSULATION     ACM BOILER INSULATION     ACM PIPE FITTING CEMENT AND PIPE     INSULATION PRESENT INSIDE WET WALLS,	60	
ACM BREECHING INSULATION     ACM TANK INSULATION     ACM TANK INSULATION     ACM BOILER INSULATION     ACM BOILER INSULATION     ACM MODOW CAULK     ACM DOOR CAULK     ACM DOOR WINDOW CLAZING <u>NOTES     INOT ALL SYMBOLS IN THE LEGEND ARE USED     IN THIS DRAWING.     BLACK ROOFING CEMENT UNDER SLATE     SHINGLES AT ROOF AND DORMERS IS ACM.     ACM PIPE FITTING CEMENT AND PIPE     INSULATION PRESENT INSIDE WET WALLS, </u>	ACM BREECHING INSULATION     ACM BREECHING INSULATION     ACM TANK INSULATION     ACM BOILER INSULATION     ACM BOILER INSULATION     ACM WINDOW CAULK     ACM DOOR CAULK     ACM DOOR WINDOW GLAZING <u>NOTES     INOT ALL SYMBOLS IN THE LEGEND ARE USED     IN THIS DRAWING.     BLACK ROOFING CEMENT UNDER SLATE     SHINGLES AT ROOF AND DORMERS IS ACM.     ACM PIPE FITTING CEMENT AND PIPE     INSULATION PRESENT INSIDE WET WALLS, </u>	ACM BREECHING INSULATION     ACM TANK INSULATION     ACM TANK INSULATION     ACM BOILER INSULATION     ACM BOILER INSULATION     ACM MODOW CAULK     ACM DOOR CAULK     ACM DOOR WINDOW GLAZING <u>NOTES     INOT ALL SYMBOLS IN THE LEGEND ARE USED     IN THIS DRAWING.     BLACK ROOFING CEMENT UNDER SLATE     SHINGLES AT ROOF AND DORMERS IS ACM.     ACM PIPE FITTING CEMENT AND PIPE     INSULATION PRESENT INSIDE WET WALLS, </u>		
ACM TANK INSULATION     ACM TANK INSULATION     ACM BOILER INSULATION     ACM BOILER INSULATION     ACM MODOW CAULK     ACM DOOR CAULK     ACM DOOR WINDOW CLAZING <u>NOTES     INOT ALL SYMBOLS IN THE LEGEND ARE USED     IN THIS DRAWING.     BLACK ROOFING CEMENT UNDER SLATE     SHINGLES AT ROOF AND DORMERS IS ACM.     ACM PIPE FITTING CEMENT AND PIPE     INSULATION PRESENT INSIDE WET WALLS, </u>	ACM TANK INSULATION     ACM TANK INSULATION     ACM BOILER INSULATION     ACM BOILER INSULATION     ACM DOOR CAULK     ACM DOOR CAULK     ACM DOOR WINDOW GLAZING     INOT ALL SYMBOLS IN THE LEGEND ARE USED     IN THIS DRAWING. 2. BLACK ROOFING CEMENT UNDER SLATE     SHINGLES AT ROOF AND DORMERS IS ACM. 3. ACM PIPE FITTING CEMENT AND PIPE     INSULATION PRESENT INSIDE WET WALLS,	ACM TANK INSULATION     ACM TANK INSULATION     ACM BOILER INSULATION     ACM BOILER INSULATION     ACM DOOR CAULK     ACM DOOR CAULK     ACM DOOR WINDOW GLAZING <u>NOTES     INOT ALL SYMBOLS IN THE LEGEND ARE USED     IN THIS DRAWING.     BLACK ROOFING CEMENT UNDER SLATE     SHINGLES AT ROOF AND DORMERS IS ACM.     ACM PIPE FITTING CEMENT AND PIPE     INSULATION PRESENT INSIDE WET WALLS, </u>		
ACM BOILER INSULATION ACM BOILER INSULATION ACM WINDOW CAULK ACM DOOR CAULK ACM DOOR WINDOW CLAZING <u>NOTES</u> 1. NOT ALL SYMBOLS IN THE LEGEND ARE USED IN THIS DRAWING. 2. BLACK ROOFING CEMENT UNDER SLATE SHINGLES AT ROOF AND DORMERS IS ACM. 3. ACM PIPE FITTING CEMENT AND PIPE INSULATION PRESENT INSIDE WET WALLS,	ACM BOILER INSULATION     ACM BOILER INSULATION     ACM WINDOW CAULK     ACM DOOR CAULK     ACM DOOR WINDOW CLAZING <u>NOTES     IN THE LEGEND ARE USED     IN THIS DRAWING.     BLACK ROOFING CEMENT UNDER SLATE     SHINGLES AT ROOF AND DORMERS IS ACM.     ACM PIPE FITTING CEMENT AND PIPE     INSULATION PRESENT INSIDE WET WALLS, </u>	ACM BOILER INSULATION ACM BOILER INSULATION ACM WINDOW CAULK ACM DOOR CAULK ACM DOOR WINDOW CLAZING <u>NOTES</u> 1. NOT ALL SYMBOLS IN THE LEGEND ARE USED IN THIS DRAWING. 2. BLACK ROOFING CEMENT UNDER SLATE SHINGLES AT ROOF AND DORMERS IS ACM. 3. ACM PIPE FITTING CEMENT AND PIPE INSULATION PRESENT INSIDE WET WALLS,		
ACM DOOR CAULK ACM DOOR WINDOW GLAZING NOTES I. NOT ALL SYMBOLS IN THE LEGEND ARE USED IN THIS DRAWING. 2. BLACK ROOFING CEMENT UNDER SLATE SHINGLES AT ROOF AND DORMERS IS ACM. 3. ACM PIPE FITTING CEMENT AND PIPE INSULATION PRESENT INSIDE WET WALLS,	ACM DOOR CAULK ACM DOOR WINDOW CLAZING NOTES 1. NOT ALL SYMBOLS IN THE LEGEND ARE USED IN THIS DRAWING. 2. BLACK ROOFING CEMENT UNDER SLATE SHINGLES AT ROOF AND DORMERS IS ACM. 3. ACM PIPE FITTING CEMENT AND PIPE INSULATION PRESENT INSIDE WET WALLS,	ACM DOOR CAULK ACM DOOR WINDOW GLAZING NOTES 1. NOT ALL SYMBOLS IN THE LEGEND ARE USED IN THIS DRAWING. 2. BLACK ROOFING CEMENT UNDER SLATE SHINGLES AT ROOF AND DORMERS IS ACM. 3. ACM PIPE FITTING CEMENT AND PIPE INSULATION PRESENT INSIDE WET WALLS,	õ	ACM BOILER INSULATION
ACM DOOR WINDOW GLAZING <u>NOTES</u> NOT ALL SYMBOLS IN THE LEGEND ARE USED IN THIS DRAWING.  BLACK ROOFING CEMENT UNDER SLATE SHINGLES AT ROOF AND DORMERS IS ACM.  ACM PIPE FITTING CEMENT AND PIPE INSULATION PRESENT INSIDE WET WALLS,	ACM DOOR WINDOW CLAZING <u>NOTES</u> NOT ALL SYMBOLS IN THE LEGEND ARE USED IN THIS DRAWING. BLACK ROOFING CEMENT UNDER SLATE SHINGLES AT ROOF AND DORMERS IS ACM. ACM PIPE FITTING CEMENT AND PIPE INSULATION PRESENT INSIDE WET WALLS,	ACM DOOR WINDOW CLAZING <u>NOTES</u> NOT ALL SYMBOLS IN THE LEGEND ARE USED IN THIS DRAWING.  BLACK ROOFING CEMENT UNDER SLATE SHINGLES AT ROOF AND DORMERS IS ACM.  ACM PIPE FITTING CEMENT AND PIPE INSULATION PRESENT INSIDE WET WALLS,	$\simeq$	
NOTES NOT ALL SYMBOLS IN THE LEGEND ARE USED IN THIS DRAWING. BLACK ROOFING CEMENT UNDER SLATE SHINGLES AT ROOF AND DORMERS IS ACM. A. ACM PIPE FITTING CEMENT AND PIPE INSULATION PRESENT INSIDE WET WALLS,	NOTES NOT ALL SYMBOLS IN THE LEGEND ARE USED IN THIS DRAWING. BLACK ROOFING CEMENT UNDER SLATE SHINGLES AT ROOF AND DORMERS IS ACM. A. ACM PIPE FITTING CEMENT AND PIPE INSULATION PRESENT INSIDE WET WALLS,	NOTES NOT ALL SYMBOLS IN THE LEGEND ARE USED IN THIS DRAWING. BLACK ROOFING CEMENT UNDER SLATE SHINGLES AT ROOF AND DORMERS IS ACM. A. ACM PIPE FITTING CEMENT AND PIPE INSULATION PRESENT INSIDE WET WALLS,	$\simeq$	
<ol> <li>NOT ALL SYMBOLS IN THE LEGEND ARE USED IN THIS DRAWING.</li> <li>BLACK ROOFING CEMENT UNDER SLATE SHINGLES AT ROOF AND DORMERS IS ACM.</li> <li>ACM PIPE FITTING CEMENT AND PIPE INSULATION PRESENT INSIDE WET WALLS,</li> </ol>	<ol> <li>NOT ALL SYMBOLS IN THE LEGEND ARE USED IN THIS DRAWING.</li> <li>BLACK ROOFING CEMENT UNDER SLATE SHINGLES AT ROOF AND DORMERS IS ACM.</li> <li>ACM PIPE FITTING CEMENT AND PIPE INSULATION PRESENT INSIDE WET WALLS,</li> </ol>	<ol> <li>NOT ALL SYMBOLS IN THE LEGEND ARE USED IN THIS DRAWING.</li> <li>BLACK ROOFING CEMENT UNDER SLATE SHINGLES AT ROOF AND DORMERS IS ACM.</li> <li>ACM PIPE FITTING CEMENT AND PIPE INSULATION PRESENT INSIDE WET WALLS,</li> </ol>	~	
IN THIS DRAWING. 2. BLACK ROOFING CEMENT UNDER SLATE SHINGLES AT ROOF AND DORMERS IS ACM. 3. ACM PIPE FITTING CEMENT AND PIPE INSULATION PRESENT INSIDE WET WALLS,	IN THIS DRAWING. 2. BLACK ROOFING CEMENT UNDER SLATE SHINGLES AT ROOF AND DORMERS IS ACM. 3. ACM PIPE FITTING CEMENT AND PIPE INSULATION PRESENT INSIDE WET WALLS,	IN THIS DRAWING. 2. BLACK ROOFING CEMENT UNDER SLATE SHINGLES AT ROOF AND DORMERS IS ACM. 3. ACM PIPE FITTING CEMENT AND PIPE INSULATION PRESENT INSIDE WET WALLS,	I. NOT AI	
SHINGLES AT ROOF AND DORMERS IS ACM. 3. ACM PIPE FITTING CEMENT AND PIPE INSULATION PRESENT INSIDE WET WALLS,	SHINGLES AT ROOF AND DORMERS IS ACM. 3. ACM PIPE FITTING CEMENT AND PIPE INSULATION PRESENT INSIDE WET WALLS,	SHINGLES AT ROOF AND DORMERS IS ACM. 3. ACM PIPE FITTING CEMENT AND PIPE INSULATION PRESENT INSIDE WET WALLS,	IN THIS	DRAWING.
3. ACM PIPE FITTING CEMENT AND PIPE INSULATION PRESENT INSIDE WET WALLS,	3. ACM PIPE FITTING CEMENT AND PIPE INSULATION PRESENT INSIDE WET WALLS,	3. ACM PIPE FITTING CEMENT AND PIPE INSULATION PRESENT INSIDE WET WALLS,		
INSULATION PRESENT INSIDE WET WALLS,	INSULATION PRESENT INSIDE WET WALLS,	INSULATION PRESENT INSIDE WET WALLS,		
	UTROED.	UINJEJ.	SHINGLE	
			SHINGLE 3. ACM PI INSULAT	PE FITTING CEMENT AND PIPE ION PRESENT INSIDE WET WALLS,
			SHINGLE 3. ACM PI INSULAT	PE FITTING CEMENT AND PIPE ION PRESENT INSIDE WET WALLS,
			SHINGLE 3. ACM PI INSULAT	PE FITTING CEMENT AND PIPE ION PRESENT INSIDE WET WALLS,
			SHINGLE 3. ACM PI INSULAT CHASES	PE FITTING CEMENT AND PIPE ION PRESENT INSIDE WET WALLS,
RST FLOOR PLAN DEPARTMENT OF ADMINISTRATIVE SERVICES	RST FLOOR PLAN DEPARTMENT OF ADMINISTRATIVE SERVICES	RST FLOOR PLAN DEPARTMENT OF ADMINISTRATIVE SERVICES	SHINGLE 3. ACM PI INSULAT CHASES TIONS ST FLOOR PLAN	PE FITTING CEMENT AND PIPE ION PRESENT INSIDE WET WALLS,
RST FLOOR PLAN DEPARTMENT DF ADMINISTRATIVE SERVICES DIVISION OF CONSTRUCTION SERVICES DRAVING PREPARED BY Idote Idote	RST FLOOR PLAN DEPARTMENT DF ADMINISTRATIVE SERVICES DEPARTMENT DF CONSTRUCTION SERVICES DRAVING PREPARED BY Iduate	RST FLOOR PLAN DEPARTMENT DF ADMINISTRATIVE SERVICES DEPARTMENT DF CONSTRUCTION SERVICES DRAVING PREPARED BY Idote Idote	SHINGLE 3. ACM PI INSULAT CHASES TONS STFLOOR PLAN TI ON S	PE FITTING CEMENT AND PIPE ION PRESENT INSIDE WET WALLS,
RSTFLOOR PLAN S I D N S DEPARTMENT OF ADMINISTRATIVE SERVICES DIVISION OF CONSTRUCTION SERVICES DRAVING PREPARED BY Cardinor Structure Construction Services DRAVING PREPARED BY Sector Services Sector Sector Secto	RSTFLOOR PLAN S I D N S DEPARTMENT OF ADMINISTRATIVE SERVICES DIVISION OF CONSTRUCTION SERVICES DRAVING PREPARED BY Pription PLANTING PREPARED BY PLANTING PREPARED BY PLANTING PLANTING PREPARED BY PLANTING PLANTING PLAN	RSTFLOOR PLAN S I D N S DEPARTMENT OF ADMINISTRATIVE SERVICES DIVISION OF CONSTRUCTION SERVICES DRAVING PREPARED BY Pription Pription 292, Method Ref, Const, Status 202, Method Ref, Const, Status Status 202, Method Ref, Const, Status Status 202, Method Ref, Const, Status 202, Method Ref, Const, Status Status 202, Method Ref, Const, Status 202, Method Ref, Status	SHINGLE 3. ACM PI INSULAT CHASES TONS STFLOOR PLAN TI ON S	PE FITTING CEMENT AND PIPE ION PRESENT INSIDE WET WALLS,
RSTFLOOR PLAN SIDNS SIDNS DEPARTMENT OF ADMINISTRATIVE SERVICES DIVISION OF CONSTRUCTION SERVICES DRAWING REPARED BY DRAWING REPARED BY CALCY Project	RSTFLOOR PLAN S I D N S DEPARTMENT DF ADMINISTRATIVE SERVICES DIVISION OF CONSTRUCTION SERVICES DRAVING PREPARED BY CALC Statistics for fixes project	RSTFLOOR PLAN S I D N S DEPARTMENT DF ADMINISTRATIVE SERVICES DIVISION OF CONSTRUCTION SERVICES DRAVING PREPARED BY CONSTRUCTION SERVICES DRAVING PREPARED BY CONSTRUCTION SERVICES DRAVING PREPARED BY Project	SHINGLE 3. ACM PI INSULAT CHASES TONS STFLOOR PLAN TI ON S	STATE OF CONNECTICUT DEPARTMENT OF ADMINISTRATIVE SERVICES DEVISION OF CONNECTICUT DEPARTMENT OF ADMINISTRATIVE SERVICES DEVISION OF CONSTRUCTION SERVICES DRAVING PERPARED BY CONTACT DEVISION OF CONSTRUCTION SERVICES DRAVING PERPARED BY DEVISION OF CONSTRUCTION SERVICES DRAVING PERPARE
STFLOORPLAN I DEPARTMENT OF ADMINISTRATIVE SERVICES DEVISION OF CONSTRUCTION SERVICE	STFLOORPLAN I I D N S DEPARTMENT OF ADMINISTRATIVE SERVICES DIVISION OF CONSTRUCTION SERVICES DEVING PREPARED BY DEVING P	STFLOORPLAN I DEPARTMENT OF ADMINISTRATIVE SERVICES DEVISION OF CONSTRUCTION SERVICES	SHINGLE 3. ACM PI INSULAT CHASES TONS STFLOOR PLAN TI ON S	PE FITTING CEMENT AND PIPE ION PRESENT INSIDE WET WALLS,
IRSTFLOOR PLAN IS I D N S DEPARTMENT OF ADMINISTRATIVE SERVICES DIVISION OF CONSTRUCTION SERVICES DEVISION OF CONSTRUCTION SERVICES DIVISION OF CONSTRU	IRSTFLOOR PLAN IS I D N S DEPARTMENT DF ADMINISTRATIVE SERVICES DIVISIN DF CONSTRUCTION SERVICES DRAVING PREPARED BY Carchono Register frame project Building INSPECTION NURSC'S Building WATERORD, CONNECTCUT WATERORD, CONNECTCUT	IRSTFLOOR PLAN DEPARTMENT OF ADMINISTRATIVE SERVICES DIVISION OF CONSTRUCTION SERVICES DRAVING PREPARED BY Cardino Construction Services Draving freide Project Building INSPECTION SEASIDE REGIONAL CENTER WATER ORD, CONSECTION SEASIDE REGIONAL CENTER Tarving no	SHINGLE 3. ACM PI INSULAT CHASES TONS STFLOOR PLAN TI ON S	STATE OF CONNECTICUT DEPARTMENT OF ADMINISTRATIVE SERVICES DEPARTMENT OF ADMINISTRATIVE SERVICES DEVISION OF CONNECTICUT DEPARTMENT OF ADMINISTRATIVE SERVICES DEVISION OF CONNECTICUT DEVISION OF CONNECTIC



SAMPLE IDE	
	\ +   + /
MATERIAL D	
AM	OF ASBESTOS = AMOSITE
CA CB	= CARPET ADHESIVE = COVE BASE = COVE BASE ADHESIVE
CFTA	= COVE BASE ADHESIVE = CERAMIC FLOOR TILE ADHESIVE = CERAMIC FLOOR TILE GROUT = CERAMIC FLOOR TILE SETTING
CFTSC	= CERAMIC FLOOR TILE SETTING COMPOUND
CH CO	= CHRYSOTILE
CWTA	= COUNTERTOP = CEILING TILE = CERANIC WALL TILE ADHESIVE = CERANIC WALL TILE GROUT = CERANIC WALL TILE SETTING COMPUND = DOOR CAULKING = DOOR CAULKING
CWTSC	= CERAMIC WALL THE GROUT = CERAMIC WALL THE SETTING COMPUND = DOOR CALLENING
DG DI	= DUCT INSULATION
DIA DIW	= DUCT INSULATION ADHESIVE = DUCT INSULATION WRAP = DUCT SEALANT
ECP	= DUCT SEALANT = END CAP PACKING = END CAP SEALANT
EFIS	= EXTERIOR FINISH INSULATION SYSTEM = EXPANSION JOINT FILLER
FC FP	- FLEY CONNECTOR
FTM	= SPRAY-ON FIREPROOFING = FLOOR TILE = FLOOR TILE MASTIC = GYPSUM BOARD
GD	= GLUE DAUB = JOINT COMPOUND
LI LIA	= LINOLEUM = LINOLEUM ADHESIVE
	= LEVELING COMPOUND = MISCELLANEOUS ADHESIVE = MISCELLANEOUS CAULKING
MM	= MISCELLANEOUS CAULKING = MISCELLANEOUS MATERIAL = NEGATIVE
NA NAD	= NOT ANALYZED = NO ASBESTOS DETECTED = NOT ANALYZED POSITIVE STOP
NAPS P	= POSITIVE
PI	= PIPE FITTING INSULATION = PIPE INSULATION = PIPE INSULATION ADHESIVE
PLCB PLCS	= PLASTER CEILING BASE COAT = PLASTER CEILING SKIM COAT
PLWB PLWS	= PLASTER WALL BASE COAT = PLASTER WALL SKIM COAT
PS	= PIPE MASTIC = PENETRATION SEALANT = PIPE WAR
RC	= PIPE WRAP = ROOF CEMENT = ROOF FLASHING
RP SCT	= ROOF PAPER = SUSPENDED CEILING TILE
SU	= SINK SEALANT = SINK UNDERCOAT
TC	= TRANSITE = TEXTURED COATING = TRACE
VW	= VALVE WRAP = WINDOW CAULKING
WG WP	= WINDOW GLAZING = WATERPROOFING
WT	= WALL TILE
SYMBOL	ACM FLOOR TILE ONLY
	ACM SHEET FLOORING
	ACM SINK UNDERCOAT ACM PIPE INSULATION
(PF)	ACM PIPE FITTING INSULATION
	ACM BREECHING INSULATION ACM TANK INSULATION
	ACM TANK INSULATION ACM BOILER INSULATION
- Mei	ACM WINDOW CAULK
	ACM DOOR CAULK ACM DOOR WINDOW GLAZING
<b>V</b>	
	NOTES
	L SYMBOLS IN THE LEGEND ARE USED DRAWING.
	ROOFING CEMENT UNDER SLATE
SHINGLE	ES AT ROOF AND DORMERS IS ACM.
	PE FITTING CEMENT AND PIPE
	ION PRESENT INSIDE WET WALLS,
	STATE OF CONNECTICUT
S I D N S	DIVISION OF CONSTRUCTION SERVICES
ription	Cordno' m shart Strat - Sila M 12/24/14
	Steping the Fature 1/4"= 1'
	project drawn by BLS
	project drawn by
	CB CB CB CBA CFTA CFTG CFTA CFTG CFTG CFTG CFTG CFTG CWTSC DG DI DIA DIW DS ECCP ECS EFF FF FF FF FF FT FT M GB GD JL LI LI LI LI LI LI LI LI LI LI LI LI LI