

# Connecticut Department of Energy and Environmental Protection









# May 12, 2016 Ozone Event

Analyzed by Michael Geigert

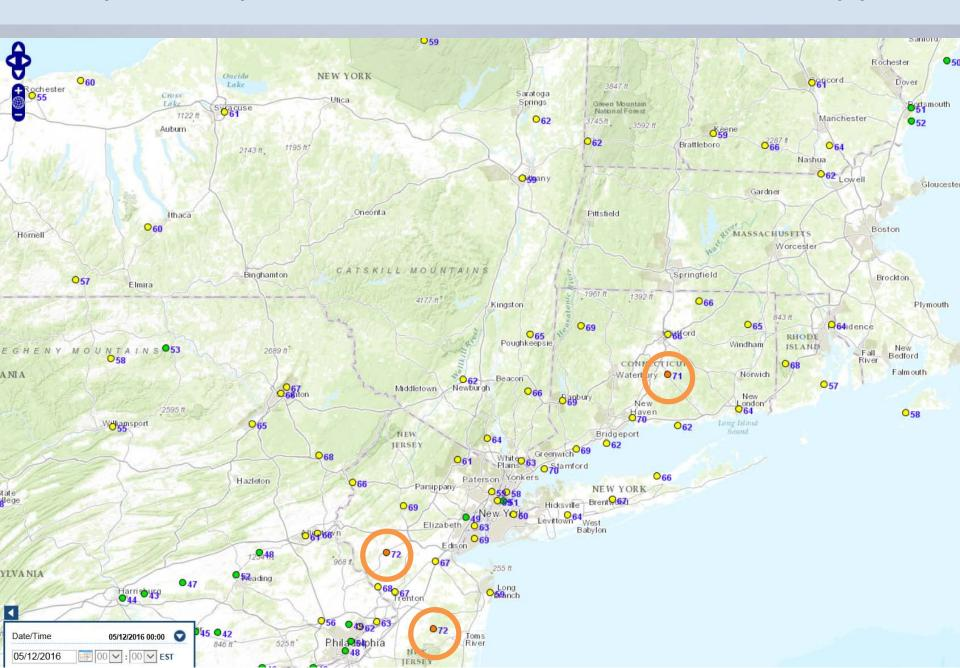


#### **OTC Ozone Monitors**

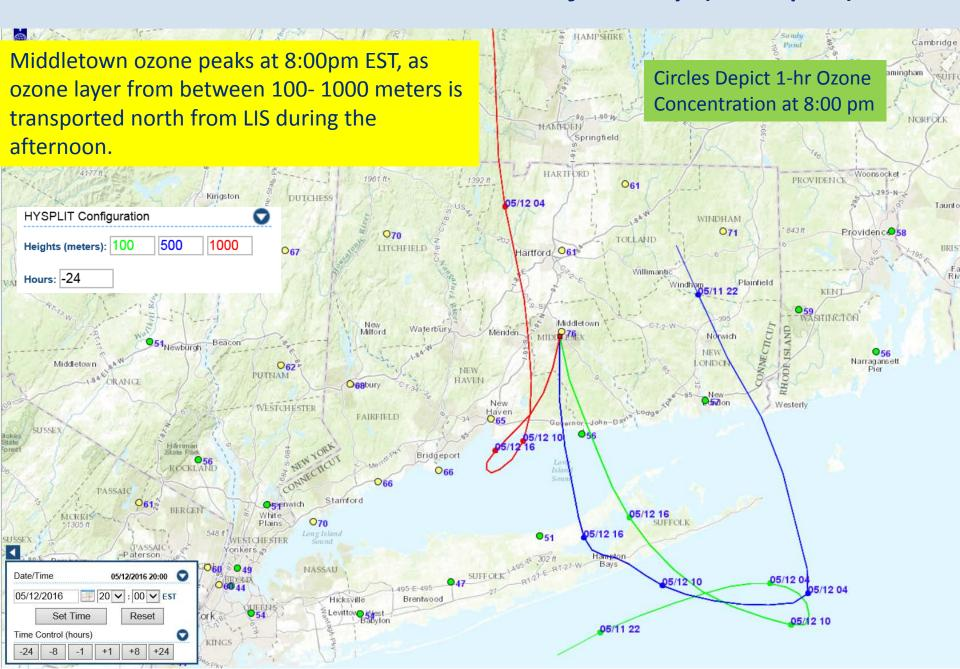
- 1 CT Exceedance
- 1 NJ Exceedance



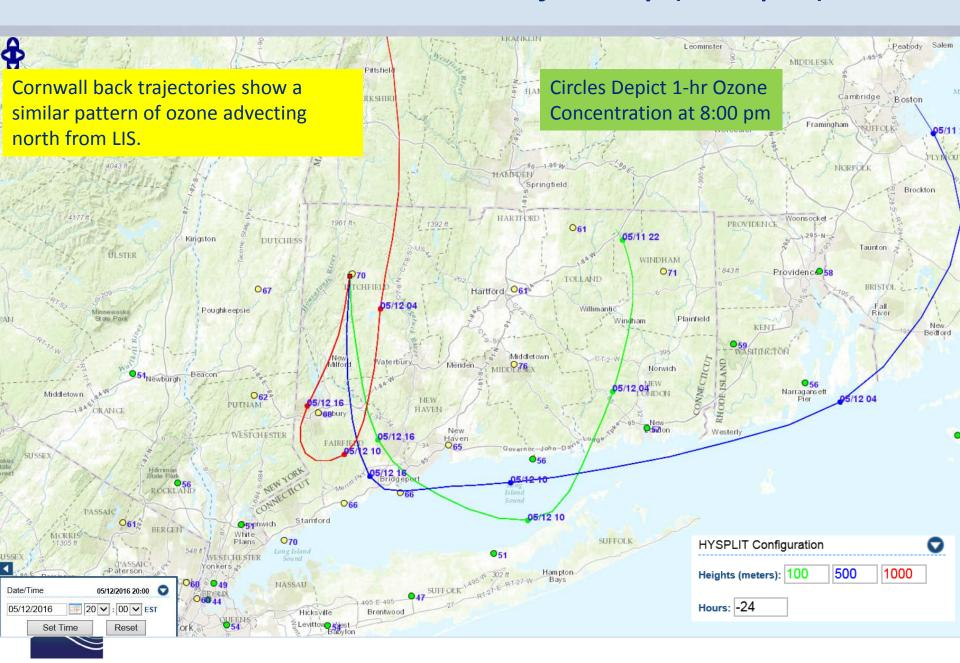
### Map of May 12, 2016, Maximum 8-hr Ozone (ppb)



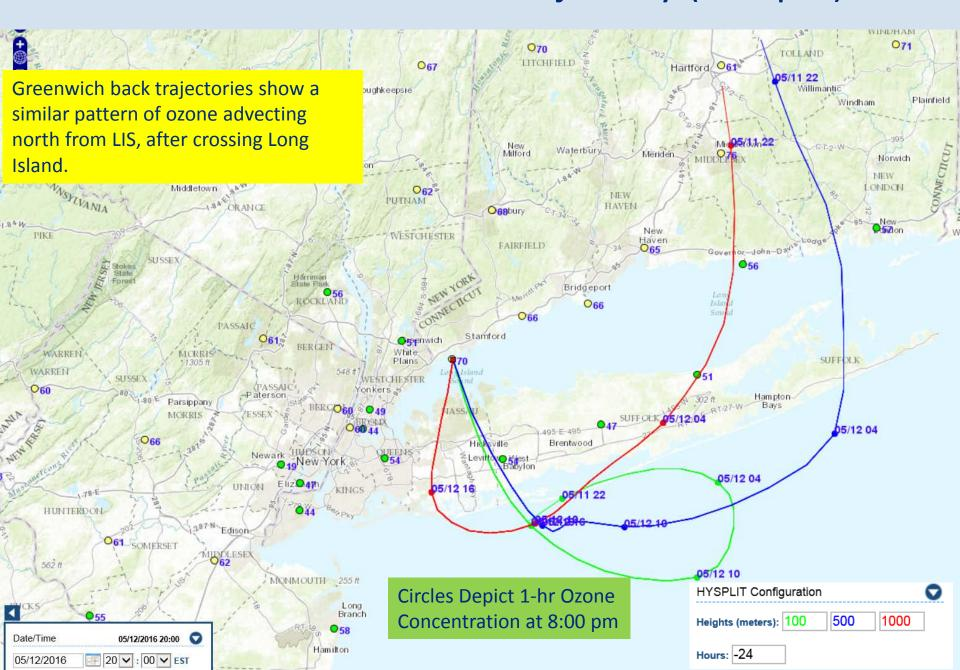
#### Middletown 24-hr back Trajectory (8:00pm)



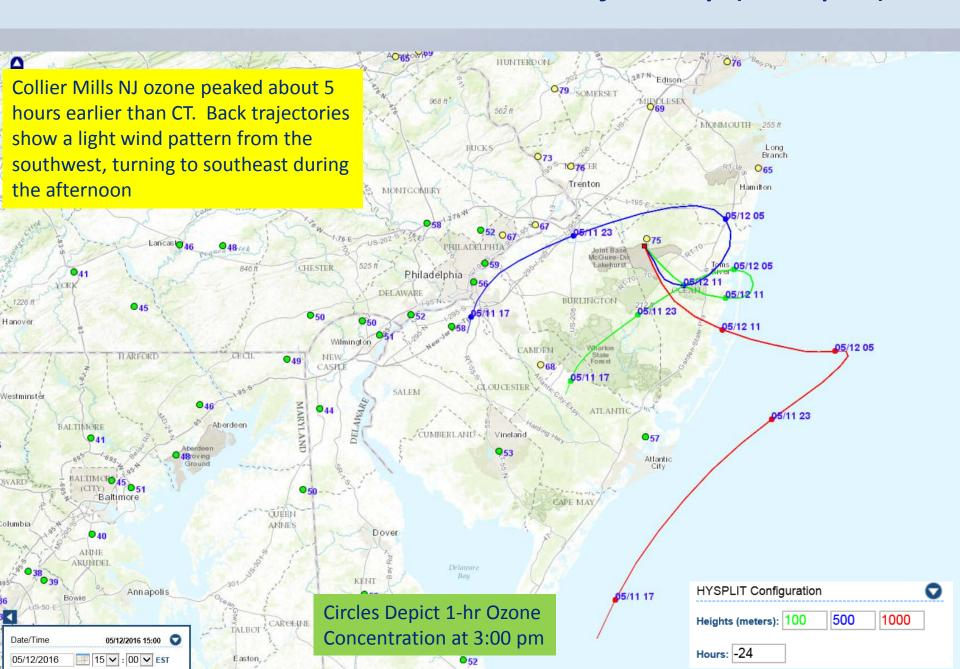
#### Cornwall 24-hr back Trajectory (8:00pm)



#### Greenwich 24-hr back Trajectory (8:00pm)

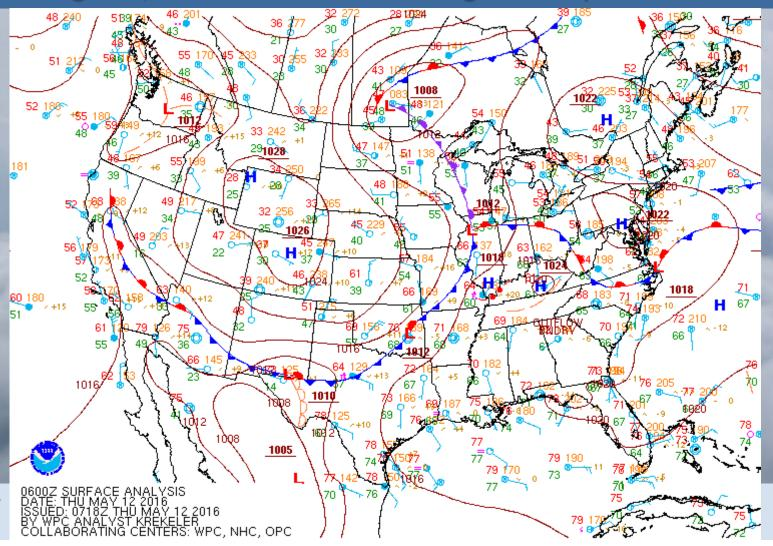


#### Collier Mills, NJ 24-hr back Trajectory (3:00pm)



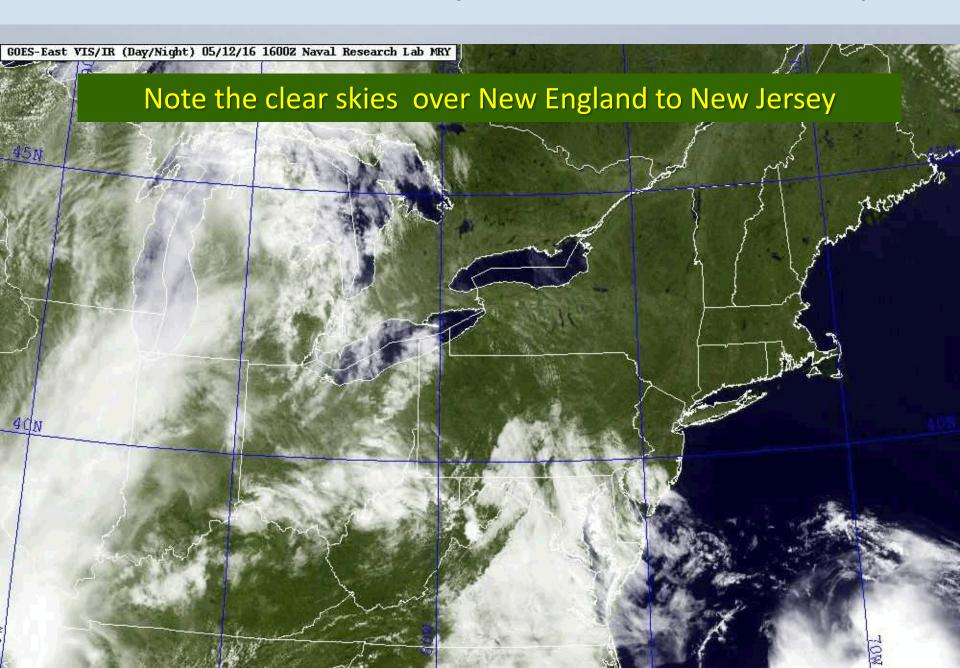
### Surface Front Analysis: May 12, 2016

Note the weak 'High Pressure Center' from Virginia to New England, which maintained the light wind patterns.

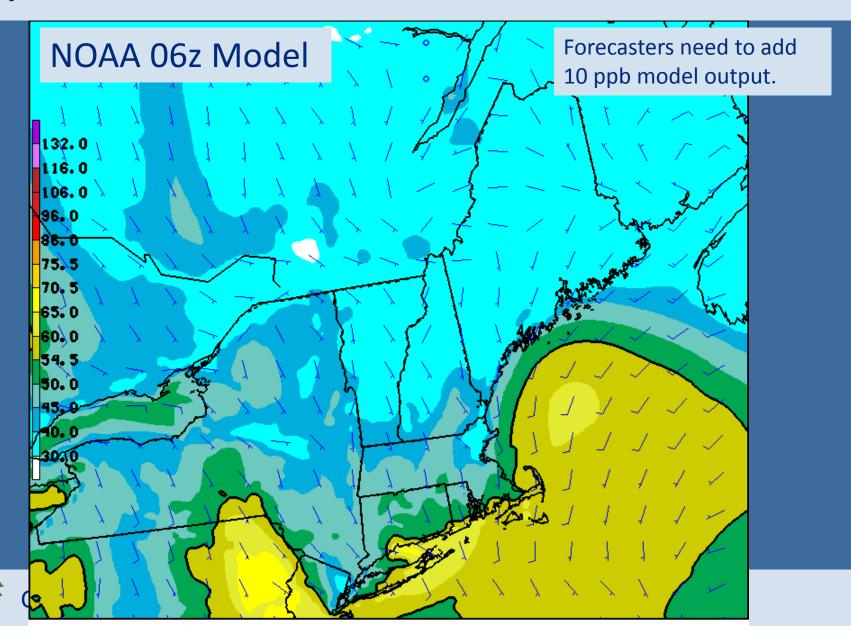




### Satellite Animation: May 12, 2016, 12:00-5:30 pm



# May 12<sup>nd</sup>: NOAA Model Under-Predicted



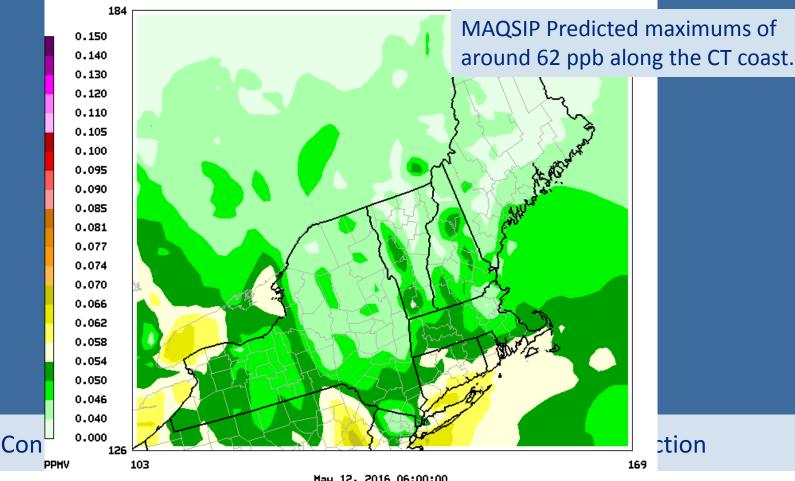
## May 12<sup>nd</sup>: MAQSIP Model Under-Predicted



24HR Peak 8HR-AVG Ozone -- 15km NES wndw

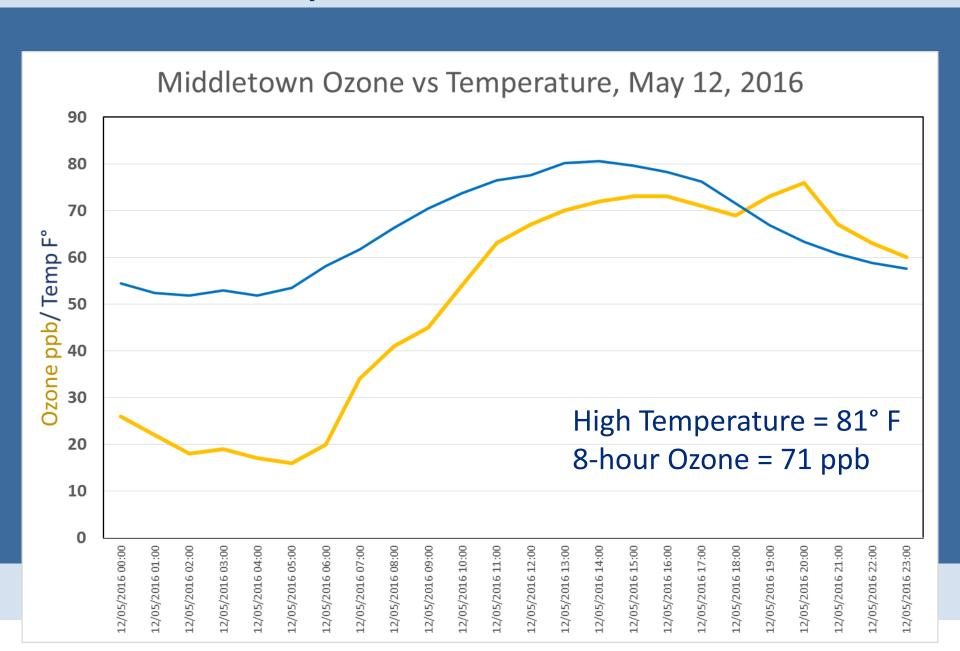
(c) 2013 BAMS Environmental Modeling Center

15km MAQSIP Domain Initialized 20160512 at 06Z



May 12, 2016 06:00:00 Min= 0.033 at (105,184), Max= 0.068 at (133,126)

## Temperature vs. Ozone



### Conclusions

- Weak high pressure produced a weak wind pattern;
- Transport was very localized, south winds during the afternoon transported pollutants from the coast inland;
- High temperatures barely exceeded 80 °F, but full sunshine allowed ozone formation and a 'marginal' exceedance to occur;
- Both NOAA and MAQSIP model under-predicted by about 10 ppb, which is common this time of year.



## So far this Season...

#### Connecticut Department of Energy & Environmental Protection 8-Hour Ozone Daily Maximums\* April 2016

| Site          | 1  | 2  | 3  | 4  | 5  | 6  | 7  | 8  | 9  | 10 | 11 | 12 | 13 | 14 | 15 | 16 | 17 | 18 | 19 | 20 | 21 | 22 | 23 | 24 | 25 | 26 | 27 | 28 | 29 | 30 |
|---------------|----|----|----|----|----|----|----|----|----|----|----|----|----|----|----|----|----|----|----|----|----|----|----|----|----|----|----|----|----|----|
| Abington      | 38 | 38 | 42 | 37 | 44 | 48 | 48 | 40 | М  | 43 | 51 | 40 | 43 | 43 | 48 | М  | 51 | 60 | 47 | 50 | 60 | 64 | 45 | 51 | 51 | 37 | 48 | 49 | М  | 50 |
| Cornwall      | 45 | 43 | 45 | 39 | 48 | 52 | М  | 43 | 47 | 45 | 49 | 42 | 46 | 49 | 51 | 54 | 58 | 61 | 52 | 55 | 66 | 72 | 44 | М  | 52 | 37 | 49 | 52 | 53 | 54 |
| Danbury       | 39 | 41 | 44 | 36 | 45 | 51 | 49 | 42 | 44 | 45 | 49 | 40 | 44 | 48 | 50 | 53 | 60 | 65 | 53 | 49 | 6  | 67 | 42 | 49 | 52 | 32 | 50 | 48 | 54 | 58 |
| East Hartford | 37 | 35 | 43 | 39 | 47 | 51 | 47 | 40 | 47 | 44 | 51 | 40 | 45 | 47 | 51 | 52 | 56 | 65 | 54 | М  | 58 | 68 | 46 | 55 | 49 | 37 | 47 | 50 | 50 | 56 |
| Greenwich     | 36 | 44 | 48 | 40 | 51 | 53 | 53 | 46 | 46 | 47 | 54 | 46 | 44 | 49 | 52 | 58 | 55 | 68 | 61 | 59 | 60 | 59 | 46 | 57 | М  | 44 | 42 | 52 | 50 | 57 |
| Groton        | 38 | М  | 43 | 38 | 47 | 49 | 51 | 41 | 48 | 47 | 55 | 46 | 40 | 44 | 50 | 53 | 49 | 60 | 54 | 52 | 57 | 52 | 48 | 54 | 50 | 38 | 47 | М  | 43 | 44 |
| Madison       | 31 | 40 | 43 | 35 | 45 | 53 | 51 | 41 | М  | 46 | 54 | 42 | 39 | 42 | 48 | 52 | 48 | 58 | 54 | 51 | 51 | 51 | 45 | 51 | 51 | 37 | 48 | 49 | 43 | 45 |
| Middletown    | 37 | 40 | 43 | 37 | 46 | 54 | 52 | 42 | 48 | 46 | 56 | 42 | 46 | 47 | 53 | 55 | 58 | 68 | 58 | 57 | 63 | 73 | 50 | 57 | 57 | 36 | 49 | 48 | 49 | 57 |
| New Haven     | 31 | 39 | 43 | 36 | 46 | 49 | 47 | 38 | 44 | 40 | 45 | 39 | 35 | 44 | 49 | 51 | 49 | 59 | 54 | 50 | 46 | 56 | 44 | 51 | 50 | 33 | 45 | 46 | 44 | 48 |
| Stafford      | 39 | 37 | 43 | 38 | 45 | 51 | 49 | 40 | 46 | 44 | 52 | 39 | 43 | 44 | 48 | 50 | 51 | 61 | 49 | 51 | 61 | 67 | 45 | 52 | 49 | 38 | 48 | 51 | 51 | 53 |
| Stratford     | 34 | 42 | 44 | 39 | 47 | 55 | 52 | 41 | 46 | 46 | 55 | 41 | 41 | 45 | 50 | 54 | 52 | 59 | 53 | 56 | 56 | 51 | 43 | 52 | 53 | 41 | 48 | 50 | 48 | 51 |
| Westport      | 33 | 40 | 43 | 35 | 46 | 52 | 49 | 41 | 44 | 45 | 52 | 42 | 43 | 46 | 49 | 54 | 55 | 64 | 55 | 54 | 57 | 59 | 44 | 53 | 53 | 34 | 46 | 49 | 46 | 51 |
| # days >      |    |    |    |    |    |    |    |    |    |    |    |    |    |    |    |    |    |    |    |    |    |    |    |    |    |    |    |    |    |    |
| Federal       |    |    |    |    |    |    |    |    |    |    |    |    |    |    |    |    |    |    |    |    |    | 1  |    |    |    |    |    |    |    |    |
| Standard      |    |    |    |    |    |    |    |    |    |    |    |    |    |    |    |    |    |    |    |    |    |    |    |    |    |    |    |    |    |    |



## Compare to Last Season...

#### Connecticut Department of Energy & Environmental Protection 8-Hour Ozone Daily Maximums\* April 2015

| Site          | 1  | 2  | 3  | 4  | 5  | 6  | 7  | 8  | 9  | 10 | 11 | 12 | 13 | 14 | 15 | 16 | 17 | 18 | 19 | 20 | 21 | 22 | 23 | 24 | 25 | 26 | 27 | 28 | 29 | 30 |
|---------------|----|----|----|----|----|----|----|----|----|----|----|----|----|----|----|----|----|----|----|----|----|----|----|----|----|----|----|----|----|----|
| Abington      | М  | 53 | М  | М  | 42 | 50 | 35 | 43 | 42 | 35 | 46 | 52 | 58 | 48 | 47 | 52 | 42 | 59 | 42 | 46 | 44 | 54 | 38 | М  | М  | 43 | 39 | М  | 47 | 42 |
| Cornwall      | 54 | 54 | 48 | 43 | 45 | 54 | 42 | 45 | 45 | 40 | 46 | 53 | 60 | 50 | 51 | 56 | 49 | 63 | 46 | 45 | 49 | 55 | 41 | 38 | 41 | 48 | М  | 50 | 54 | 49 |
| Danbury       | 48 | 50 | 31 | 42 | 42 | 49 | 30 | 37 | 37 | 34 | 46 | 51 | 56 | 43 | 48 | 53 | 39 | 62 | 45 | 40 | 45 | 52 | 38 | 36 | 40 | 45 | 35 | 48 | 50 | 46 |
| East Hartford | 50 | 50 | 36 | 41 | 44 | 50 | 35 | 40 | 40 | 25 | 46 | 51 | 59 | 47 | 49 | 54 | 38 | 61 | 45 | 37 | 42 | 54 | 38 | 34 | 41 | 45 | 38 | 49 | 53 | 46 |
| Greenwich     | 52 | 52 | 32 | 44 | 46 | 47 | М  | 45 | 39 | 38 | 47 | 45 | 55 | 45 | М  | 50 | 35 | 64 | 42 | 44 | М  | 49 | 40 | 38 | 41 | 46 | 40 | 52 | 50 | 43 |
| Groton        | 50 | 51 | 43 | 41 | 42 | 46 | 37 | 44 | 42 | 38 | 47 | 49 | 52 | 45 | 49 | 49 | 44 | 65 | 42 | 50 | 48 | 51 | 39 | 35 | 41 | 42 | 40 | 46 | 48 | 42 |
| Madison       | 50 | 53 | 43 | 43 | 39 | 45 | 37 | М  | 42 | 40 | 48 | 51 | 53 | 45 | 51 | 50 | 41 | 65 | 42 | 50 | 47 | 53 | 42 | 36 | 43 | 42 | 40 | 49 | 46 | 44 |
| Middletown    | 51 | 53 | 41 | 41 | 43 | 51 | 34 | 42 | 41 | 33 | 46 | 51 | 58 | 44 | 46 | 53 | 42 | 61 | 42 | 49 | 44 | 54 | 38 | 34 | 41 | 44 | 38 | 47 | 50 | 45 |
| New Haven     | М  | М  | 28 | 42 | 39 | 49 | 30 | 40 | 36 | 36 | 47 | 46 | 49 | 40 | 49 | М  | 25 | 65 | 43 | 47 | 38 | 45 | 35 | 35 | 40 | 41 | 37 | 47 | 50 | 45 |
| Stafford      | 49 | 53 | 41 | 39 | 43 | М  | 38 | 43 | 42 | 36 | 44 | 52 | 61 | 46 | 46 | 54 | 42 | 58 | 42 | 44 | 42 | 54 | 38 | 31 | 38 | 42 | 40 | М  | 50 | 42 |
| Stratford     | 49 | 51 | 39 | 41 | 38 | 43 | 31 | 45 | 39 | 39 | 46 | 48 | 51 | 41 | 48 | 46 | 37 | 64 | 41 | 44 | 44 | 50 | 38 | 35 | 39 | 42 | М  | М  | М  | 43 |
| Westport      | 49 | 51 | 31 | 42 | 40 | 44 | 26 | 41 | 36 | 36 | 47 | 48 | 55 | М  | 47 | 49 | 34 | 64 | 40 | 37 | 46 | 48 | 38 | 35 | 39 | 43 | 37 | 48 | 49 | 42 |
| # days >      |    |    |    |    |    |    |    |    |    |    |    |    |    |    |    |    |    |    |    |    |    |    |    |    |    |    |    |    |    |    |
| Federal       |    |    |    |    |    |    |    |    |    |    |    |    |    |    |    |    |    |    |    |    |    |    |    |    |    |    |    |    |    |    |
| Standard      |    |    |    |    |    |    |    |    |    |    |    |    |    |    |    |    |    |    |    |    |    |    |    |    |    |    |    |    |    |    |



## So far this Season...

#### Connecticut Department of Energy & Environmental Protection 8-Hour Ozone Daily Maximums\* May 2016

| Site          | 1  | 2  | 3  | 4  | 5  | 6  | 7  | 8  | တ  | 10 | 11 | 12 | 13 | 14 | 15 | 16 | 17 | 18 | 19 | 20 | 21 | 22 | 23 | 24 | 25 | 26 | 27 | 28 | 29 | 30 | 31 |
|---------------|----|----|----|----|----|----|----|----|----|----|----|----|----|----|----|----|----|----|----|----|----|----|----|----|----|----|----|----|----|----|----|
| Abington      | 41 | 24 | 28 | 32 | М  | М  | 27 | 38 | 45 | 50 | 57 | 65 | 50 | 54 | 34 | 46 |    |    |    |    |    |    |    |    |    |    |    |    |    |    |    |
| Cornwall      | 46 | 34 | 26 | 33 | 33 | 34 | 29 | 41 | 47 | 50 | 66 | 69 | 54 | 56 | 37 | М  |    |    |    |    |    |    |    |    |    |    |    |    |    |    |    |
| Danbury       | 41 | 22 | 19 | 29 | 31 | 27 | 23 | 40 | М  | 50 | 53 | 69 | 48 | 57 | 38 | 46 |    |    |    |    |    |    |    |    |    |    |    |    |    |    |    |
| East Hartford | 43 | 18 | 25 | 33 | 30 | 35 | 23 | 39 | 47 | 50 | 57 | 66 | 46 | 55 | 34 | 46 |    |    |    |    |    |    |    |    |    |    |    |    |    |    |    |
| Greenwich     | 48 | 31 | 34 | 38 | 34 | 36 | 28 | 46 | 61 | 40 | 54 | 70 | 49 | 59 | 38 | 51 |    |    |    |    |    |    |    |    |    |    |    |    |    |    |    |
| Groton        | 41 | 33 | 29 | 35 | 30 | 33 | 41 | 41 | 54 | 49 | 54 | 64 | 44 | 54 | 36 | 49 |    |    |    |    |    |    |    |    |    |    |    |    |    |    |    |
| Madison       | 41 | 32 | 32 | 34 | 28 | 32 | 34 | 38 | 52 | 43 | 49 | 62 | 46 | 53 | 38 | 49 |    |    |    |    |    |    |    |    |    |    |    |    |    |    |    |
| Middletown    | 46 | 21 | 29 | 35 | 30 | 35 | 30 | 42 | 52 | 53 | 60 | 71 | М  | 56 | 36 | 38 |    |    |    |    |    |    |    |    |    |    |    |    |    |    |    |
| New Haven     | 42 | 21 | 27 | 30 | 26 | 31 | 23 | 38 | 49 | 35 | 43 | 70 | 47 | 49 | 37 | 45 |    |    |    |    |    |    |    |    |    |    |    |    |    |    |    |
| Stafford      | 42 | 25 | 27 | 32 | 29 | 34 | 29 | 38 | 44 | 50 | 56 | 66 | 51 | 57 | 34 | 47 |    |    |    |    |    |    |    |    |    |    |    |    |    |    |    |
| Stratford     | 46 | 30 | 35 | 37 | 30 | 35 | 28 | 41 | 53 | 42 | 47 | 62 | 48 | 55 | 37 | 47 |    |    |    |    |    |    |    |    |    |    |    |    |    |    |    |
| Westport      | 40 | 28 | 26 | 32 | 30 | 32 | 24 | 41 | 56 | 40 | 53 | 69 | 48 | 57 | 36 | 47 |    |    |    |    |    |    |    |    |    |    |    |    |    |    |    |
| # days >      |    |    |    |    |    |    |    |    |    |    |    |    |    |    |    |    |    |    |    |    |    |    |    |    |    |    |    |    |    |    |    |
| Federal       |    |    |    |    |    |    |    |    |    |    |    | 2  |    |    |    |    |    |    |    |    |    |    |    |    |    |    |    |    |    |    |    |
| Standard      |    |    |    |    |    |    |    |    |    |    |    |    |    |    |    |    |    |    |    |    |    |    |    |    |    |    |    |    |    |    |    |



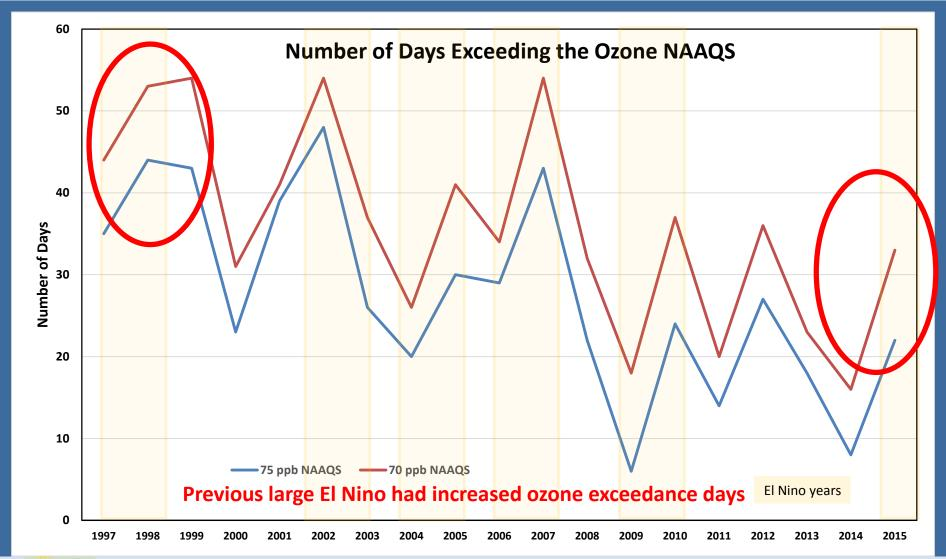
## Compare to Last Season...

#### Connecticut Department of Energy & Environmental Protection 8-Hour Ozone Daily Maximums\* May 2015

| Site          | 1  | 2  | 3  | 4  | 5  | 6  | 7  | 8  | 9  | 10 | 11 | 12 | 13 | 14 | 15 | 16 | 17 | 18 | 19 | 20 | 21 | 22 | 23 | 24 | 25 | 26 | 27 | 28 | 29 | 30 | 31 |
|---------------|----|----|----|----|----|----|----|----|----|----|----|----|----|----|----|----|----|----|----|----|----|----|----|----|----|----|----|----|----|----|----|
| Abington      | М  | М  | 52 | 67 | М  | 48 | 61 | 70 | 40 | 48 | 40 | 57 | 50 | 54 | 34 | 46 |    |    |    |    |    |    |    |    |    |    |    |    |    |    |    |
| Cornwall      | 42 | 49 | 55 | 76 | М  | 54 | 66 | 84 | 42 | 44 | 50 | 59 | 54 | 56 | 37 | М  |    |    |    |    |    |    |    |    |    |    |    |    |    |    |    |
| Danbury       | 39 | 49 | 55 | 71 | 66 | 47 | 60 | 84 | 41 | 39 | 41 | 56 | 48 | 57 | 38 | 46 |    |    |    |    |    |    |    |    |    |    |    |    |    |    |    |
| East Hartford | 40 | 47 | 57 | 70 | 64 | 45 | 67 | 79 | 40 | 50 | 42 | 54 | 46 | 55 | 34 | 46 |    |    |    |    |    |    |    |    |    |    |    |    |    |    |    |
| Greenwich     | 42 | 44 | 51 | 61 | 68 | 49 | 56 | 62 | 43 | 30 | 30 | 61 | 49 | 59 | 38 | 51 |    |    |    |    |    |    |    |    |    |    |    |    |    |    |    |
| Groton        | 40 | 40 | 46 | 64 | 67 | 49 | 61 | 57 | 43 | 39 | 26 | 57 | 44 | 54 | 36 | 49 |    |    |    |    |    |    |    |    |    |    |    |    |    |    |    |
| Madison       | 42 | 40 | 45 | 63 | М  | 44 | 57 | 58 | 44 | 33 | 27 | 66 | 46 | 53 | 38 | 49 |    |    |    |    |    |    |    |    |    |    |    |    |    |    |    |
| Middletown    | 42 | 46 | 56 | 69 | 70 | 47 | 65 | 78 | 40 | 47 | 39 | 60 | М  | 56 | 36 | 38 |    |    |    |    |    |    |    |    |    |    |    |    |    |    |    |
| New Haven     | 43 | 44 | 49 | 56 | 47 | 48 | 35 | 58 | 42 | 33 | 20 | 53 | 47 | 49 | 37 | 45 |    |    |    |    |    |    |    |    |    |    |    |    |    |    |    |
| Stafford      | 39 | 45 | 54 | 72 | 61 | 50 | 67 | 74 | 41 | 52 | 47 | 51 | 51 | 57 | 34 | 47 |    |    |    |    |    |    |    |    |    |    |    |    |    |    |    |
| Stratford     | 43 | 44 | 49 | 63 | 69 | 46 | 54 | 55 | 46 | 35 | 27 | 63 | 48 | 55 | 37 | 47 |    |    |    |    |    |    |    |    |    |    |    |    |    |    |    |
| Westport      | 42 | 44 | 48 | 61 | М  | 44 | 60 | 64 | 40 | 35 | 28 | 58 | 48 | 57 | 36 | 47 |    |    |    |    |    |    |    |    |    |    |    |    |    |    |    |
| # days >      |    |    |    |    |    |    |    |    |    |    |    |    |    |    |    |    |    |    |    |    |    |    |    |    |    |    |    |    |    |    |    |
| Federal       |    |    |    | 1  |    |    |    | 2  |    |    |    |    |    |    |    |    |    |    |    |    |    |    |    |    |    |    |    |    |    |    |    |
| Standard      |    |    |    |    |    |    |    |    |    |    |    |    |    |    |    |    |    |    |    |    |    |    |    |    |    |    |    |    |    |    |    |



## What to Expect for 2016





Connecticut Department of Energy and Environmental Protection