

Connecticut Department of Energy and Environmental Protection



Thursday, December 16, 2021 3:00-5:00 PM

Board Agenda



3:00 PM Chair Commissioner Dykes Call to Order

Welcome Paul Wessel-Senator Looney's appointment to the CHEAPR Board Board Member Introductions Approval of the December 16, 2021 CHEAPR Board Meeting minutes

3:15 PM CHEAPR Program Update

- Program and Budget Update
- Update on CHEAPR Program Annual Report
- Review of Participation Rates and MSRP Cap Analysis
- Focus area for next quarter: Education, outreach and marketing for consumers and dealers

4:15 PM Public Comments







Approval of the December 16, 2021 Minutes







CHEAPR Budget Update



CHEAPR Budget





- Budget through February 28, 2022
- See board packet for a higher resolution copy of the budget update

CHEAPR Board Mee	etin	g - March 17	, 2	022	
Budge	t U	pdate			
January 1, 2020 thro	ugl	h February 28	3, 2	2022	
		Rebate Funds	A	dmin Funds (1)	Total Funds
Contract Funding Summary:					
Air Funding (CHEAPR2 Bridge Funding) (2)	\$	260,000.00	\$	65,000.00	\$ 325,000.00
Year 1 (2020) Funding	\$	2,625,016.00	\$	374,984.00	\$ 3,000,000.00
Year 2 (2021) Funding	\$	2,625,016.00	\$	374,984.00	\$ 3,000,000.00
Year 3 (2022) Funding	\$	2,625,016.00	\$	374,984.00	\$ 3,000,000.00
Subtotal Program Funding	\$	8,135,048.00	\$	1,189,952.00	\$ 9,325,000.00
CHEAPR2 Rebates (Vehicle) Paid	\$	(246,500.00)			\$ (246,500.00)
CHEAPR2 Rebates (Dealer) Paid	\$	(13,400.00)			\$ (13,400.00)
Subtotal CHEAPR2 Incentives Paid (3)	\$	(259,900.00)			\$ (259,900.00)
CHEAPR3 Rebates (Vehicle) Paid	\$	(2,183,250.00)			\$ (2,183,250.00)
CHEAPR3 Rebates (Dealer) Paid	\$	(141,125.00)			\$ (141,125.00)
CHEAPR3 Rebates (Plus) Paid	\$	(25,000.00)			\$ (25,000.00)
Subtotal CHEAPR3 Incentives Paid (4)	\$	(2,349,375.00)			\$ (2,349,375.00)
CHEAPR3 Pipeline:					
Rebates Approved (Vehicle)	\$	(39,750.00)			\$ (39,750.00)
Rebates Approved (Dealer)	\$	(3,200.00)			\$ (3,200.00)
Rebate in Process (Vehicle)	\$	(10,875.00)			\$ (10,875.00)
Rebate in Process (Dealer)	\$	(775.00)			\$ (775.00)
Subtotal CHEAPR3 Pipeline (5)	\$	(54,600.00)			\$ (54,600.00)
Jan'20-June'20 Admin Costs - CHEAPR2 Bridge Funding			\$	(65,000.00)	\$ (65,000.00)
June'20-May'21 Admin Costs - CHEAPR3 (~ 12 months)			\$	(403,997.07)	\$ (403,997.07)
June'21-Dec'21 Admin Costs - CHEAPR3 (7 months)			\$	(299,755.20)	\$ (299,755.20)
Jan'22 Admin Costs			\$	(20,317.00)	\$ (20,317.00)
Feb'22 Admin Costs - Draft			\$	(23,000.00)	\$ (23,000.00)
Total Funds Utilized through 2/28/2022	\$	(2,663,875.00)	\$	(812,069.27)	\$ (3,475,944.27)
Estimated Remaining 2021-2022 Funding	\$	5,471,173.00	\$	377,882.73	\$ 5,849,055.73
Estimated Funds on Hand:					
CHEAPR2 Bridge Funding Received	\$	259,900.00	\$	65,000.00	\$ 324,900.00
Additional Funds received	\$	2,521,725.00	\$	674,984.00	\$ 3,196,709.00
Total CHEAPR3 Funds Received	\$	2,781,625.00	\$	739,984.00	\$ 3,521,609.00
Funds Held by DEEP/DMV	\$	5,353,423.00	\$	449,968.00	\$ 5,803,391.00
Funds Held by CSE	\$	117,750.00	\$	(72,085.27)	\$ 45,664.73
Total	\$	5,471,173.00	\$	377,882.73	\$ 5,849,055.73

CHEAPR Board Meeting - March 17, 2022



Program Review Update



Annual Review

Analyze First Year Program Data + Analyze Budget



Sec. 22a-202.

(b) On and after January 1, 2020, until December 31, 2025, inclusive, the board shall establish and administer a program to provide rebates that total at least three million dollars annually to residents of this state who

- purchase or lease a battery electric vehicle, plugin hybrid electric vehicle or fuel cell electric vehicle, or
- (2) purchase a used hydrogen vehicle or electric vehicle. The board shall establish and revise, as necessary, appropriate rebate levels and maximum income eligibility for rebates for used hydrogen vehicles or electric vehicles. *The board shall evaluate such program on an annual basis.*


Board Input + Next Steps

Present to Board for Discussion + Public Input (Comment)



CSE Annual Report

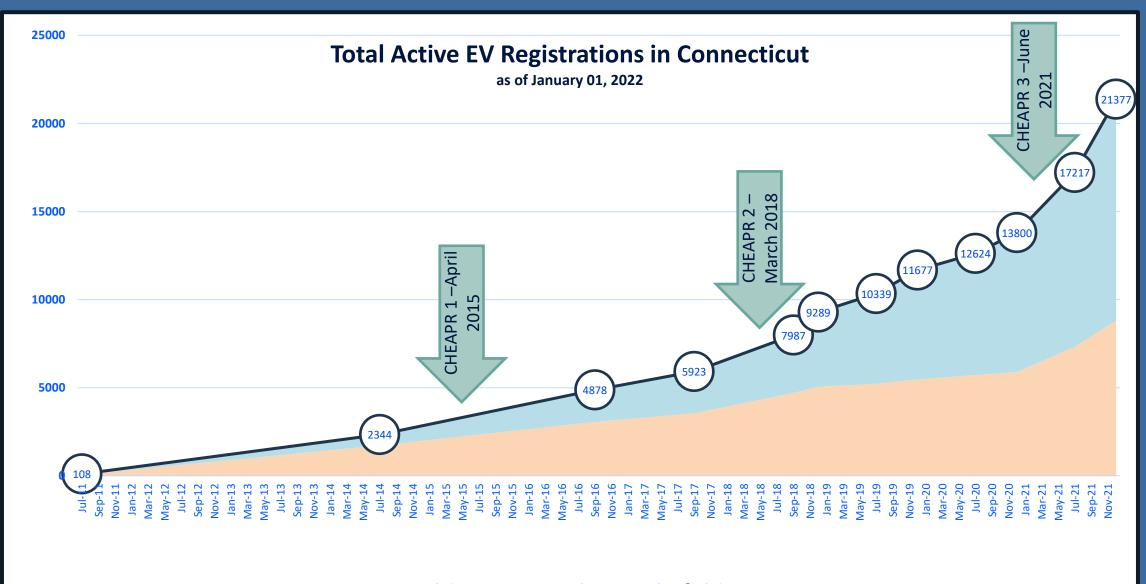
- First annual report documenting program changes from June 2020 – July 2021 to be circulated electronically for board review by April 4th
- EV Penetration update
- Rebates by vehicle type
- Participation rates
 - Using IHS sales data, CSE found a participation rate of about 40%,
 - DEEP found a participation rate of 34% based on DMV registration data
- Rebate + (new and used) only 1.1%







CT Current EV Population (CY 2021)



CT Gross EV Gains (Jan-July 2021)



- 9,741 EVs appeared for the first time in CT registration
- 2,164 EVs were registered in CT but did not remain in the registration database by end of 2021
- 7,577 new EVs remained in CT registration by the end of 2021

Vehicle Type	Jan 21-July 21	July 21- Dec 21	TOTAL
BEV	2418	3283	5701
PHEV	1917	2123	4040
TOTAL	4335	5406	9741



CHEAPR Applications Approved in 2021-22

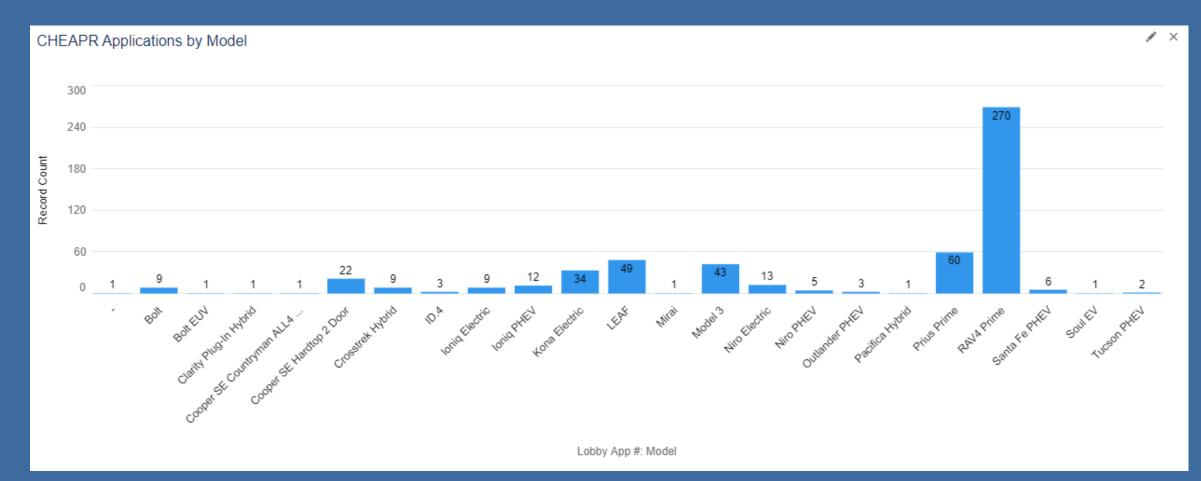






CHEAPR Applications by Vehicle Type







Rebate+ Update



• CHEAPR Rebate+ launched on June 7, 2021

• Current Dealerships Enrolled: 134

Number of Rebates Approved Since Rebate+ Launch: 996

Point of Sale	Rebate+ NEW	Rebate+ USED
982	8	6
	SSI SNAP	Head Start Medicaid(4)
	Medicaid CEAP	NSLP





Next Steps:

- Increase outreach and awareness on used and more affordable EV models where the TCO yields significant savings.
- Broaden eligibility and streamline qualification process based on census tract and or income thresholds.
- Continue to explore other models to provide access to clean transportation and clean mobility options.







Evaluating Changes to CHEAPR's MSRP Cap



CHEAPR Program: MSRP Bin Analysis



Number of Newly Registered EVs in CT Classified by MSRP Bin

- 2021 CT EV data divided into MSRP bins
- Majority of CT EVs fall under Bin 1, Bin 2 and Bin 5
- Bin 5 contains 1,608
 Tesla Model Y vehicles

-		•			
	BEV	PHEV	TOTAL		
Bin 1 (\$0 – 42k MSRP)	1198	2622	3820		
Bin 2 (\$42,001 – 45k MSRP)	1978	107	2085		
Bin 3 (\$45,001 – 50k MSRP)	50	135	185		
Bin 4 (\$50,001 – 55k MSRP)	0	595	595		
Bin 5 (\$55,001 – 60k MSRP)	1716	70	1786		
Bin 6 (\$60,001 – 65k MSRP)	0	368	368		
Bin 7 (\$65,001 – 70k MSRP)	133	20	153		
Bin 8 (\$70k+ MSRP)	610	123	733		
TOTAL	5685	4040	9725		





Program Options	25% Utilization Rate	34% (Real World)	50% Utilization Rate	75% Utilization Rate	Final Program Cost (per year)
Status Quo	\$ 1,358,521	\$1,847,588	\$ 2,717,042	\$ 4,075,563	\$ 5,434,084
Option 1 0-\$50k, SQ Stimulus	\$ 2,735,269	\$3,719,966	\$ 5,470,539	\$ 8,205,808	\$ 10,941,077
Option 2 0-\$60k, SQ Stimulus	\$ 4,001,432	\$5,441,948	\$ 8,002,864	\$ 12,004,297	\$ 16,005,729

Program cost estimates assuming 99% Standard Rebate & 1% Rebate+New utilized and various utilization rates



Bin Analysis



- In 2021, 1198 BEVs and 2622 PHEVs were eligible for CHEAPR rebates. About 34% of total eligible vehicles utilized the rebate.
- At 100% utilization, the CHEAPR program would cost \$5.4M last year.
 With base funding of \$3M, CHEAPR could support about 2149 EVs before exhausting funds.
- Therefore, with no changes the current budget can't support the current program if all rebates are taken.
- Increasing the MSRP cap to \$50K, could potentially bring 2270 EVs into program eligibility.

	BEV	PHEV	TOTAL
Bin 1 (\$0 – 42k MSRP)	1198	2622	3820
Bin 2 (\$42,001 – 45k MSRP)	1978	107	2085
Bin 3 (\$45,001 – 50k MSRP)	50	135	185

Number of Eligible EVs below \$50K MSRP in 2021

Program Option	MSRP Bin	Total Number of EVs	Rebate Given	Final Program Cost (per year)	Current Cost (34% utilization rate)*
Status Quo	1 (\$0-42k)	3820	SQ Standard Rebate, SQ Stimulus Rebate+	\$5,434,084	\$1,847,588
1	1-3 (\$0- 50k)	6090	SQ Standard Rebate, SQ Stimulus Rebate+	\$10,941,077	\$3,719,966

CHEAPR Program Cost Estimates for Status Quo and \$50K MSRP Cap Increase



2021 CT Registration EV Model MSRP Analysis



MSRP Bins	Total Registered Vehicles	Total Models
\$0-42K	3820	38
\$42-45K	2085	6
\$45-50K	185	4
\$50-55K	595	5
\$55-60K	1786	6
\$60-65K	368	3
\$65-70K	153	6
\$70+K	733	17





Recommendation to raise the MSRP cap to \$50,000





DEEP is in the process of identifying funds to dedicate to develop a marketing campaign directed towards increasing the utilization rates for all consumers including LMI.







- CSE Annual Report to be distributed to the CHEAPR Board electronically by April 4th.
- DEEP to find off-CHEAPR budget for marketing outreach to focus on dealers and LMI communities.
- CSE to continue working with/training dealers as needed.



Quarterly Meeting Schedule



CHEAPR BOARD MEETINGS for 2022

Thursday, June 16th from 3:00-5:00 PM

Thursday, September 15th from 3:00-5:00 PM

Thursday, December 15th from 3:00-5:00 PM



Public Comments



Public Comments

