

June 28, 2023

Mr. Dan McDevitt Endurant Energy 150 N. Michigan Avenue Suite 150 Chicago, IL 60601

SUBJECT: Environmental Sound Evaluation Accel International BESS Facility Meriden, CT

Dear Mr. McDevitt,

Cavanaugh Tocci Associates has evaluated the environmental sound impact associated with the proposed Battery Energy Storage System (BESS) at 508 North Colony Street in Meriden, Connecticut. The objectives of this evaluation were:

- To define acoustic design goals based on applicable noise regulations,
- To estimate and evaluate the acoustic impact of the proposed project in the surrounding community.

Results of the evaluation are summarized herein. Appendix A of this report is a glossary of relevant acoustic terminology.

Environmental Noise Regulations

To the best of our knowledge, state and local noise regulations apply to sound produced by the proposed project. A brief summary of these regulations follows:

State of Connecticut Noise Regulation

The State of Connecticut Noise Regulation (Section 22a-69-1 to 7.4) defines limits for environmental sound produced by this project. The sound level limits are based on both emitter and receptor land use classifications, and are listed below in Table 1:

connecticut negulations for the control of Noise Sound Level Limits (abA)						
	Receptor Class					
Emitter Class	С	В	A/Day	A/Night		
С	70	66	61	51		
В	62	62	55	45		
Α	62	55	55	45		

 TABLE 1

 Connecticut Regulations for the Control of Noise Sound Level Limits (dBA)

Mr. Dan McDevitt, June 28, 2023 Environmental Sound Evaluation Accel International BESS Facility Meriden, CT

Definitions

In the above table, day is defined as the time interval 7:00 a.m. to 10:00 p.m. Night is defined as the time interval 10:00 p.m. to 7:00 a.m. Noise Zone Classifications are based on the <u>actual land use (not zoning)</u>. Where multiple land uses exist on the same property, the least restrictive limits apply.

A <u>Class A</u> noise zone is land generally designated for residential use or areas where serenity and tranquility are essential to the intended use.

A <u>Class B</u> noise zone includes land uses generally of a commercial nature.

A <u>Class C</u> noise zone includes uses generally of an industrial nature, including utilities.

Exceptions and Other Limit Provisions

Section 22a-69-3.3 Prominent Discrete Tones

To offset the undesirable nature of tonal sound in the environment, the regulation penalizes sources of prominent, audible discrete tones. If a facility produces such sounds, the applicable limits in Table 1 are reduced by 5 dBA. In its definitions (Section 22a-69-1.2), the regulation defines a method for identifying prominent discrete tones based on measuring one-third octave band sound levels.

City of Meriden, CT Noise Ordinance

Chapter 141 of the City of Meriden, CT code is a noise ordinance. Section 141-5 "Noise standards", presents a table of limits identical to the State of Connecticut limits shown in Table 1. The city ordinance defines receptor noise classification based on actual or intended land use. Note, the sound level limits of this ordinance are not adjusted if the sound contains prominent discrete tones.

Facility Acoustic Requirements

Our interpretation of the above referenced regulations follows:

- The Accel property at 508 North Colony Street is in an M-3 zone (industrial district) and the current use is for manufacturing. Both the zoning and the use are consistent with a noise emitter classification of C.
- For the most part surrounding properties are in the M-3 zone with a mixed use of Industrial and Commercial uses.
- The nearest Residential Zone (R-3) and use is at 565 North Colony Street.
- The facility may produce sound during daytime and nighttime hours. As such, where the regulations provide more stringent limits for nighttime operation, these will apply.



Mr. Dan McDevitt, June 28, 2023 Environmental Sound Evaluation Accel International BESS Facility Meriden, CT

• The State of Connecticut and the City of Meriden present similar applicable noise limits for sound produced by the BESS facility. Since the State noise regulation reduces limits for sources that produce prominent discrete tones, the State limit is typically a more stringent limit than the City of Meriden.

At the nearest residential property boundaries northeast of the project (Class A receptors), the most stringent nighttime limit for a Class C emitter is 51 dBA. At the nearest commercial land uses east and southeast of the project (Class B receptors) the limit is 66 dBA. Finally, at the nearest industrial land use west of the project (Class C receptor) the limit is 70 dBA. If the sound produced by the facility is determined to produce a "prominent discrete tone" as defined by the state noise regulation these limits would be reduced by 5dBA.

Facility Sound Analysis

Facility related sound impacts that are associated with equipment at the proposed BESS facility have been calculated using CadnaA environmental sound modeling software (Version 2023 DataKustic GmbH). The CadnaA sound modeling software uses algorithms and procedures described in International Standard ISO 9613-2:1996 "Acoustics- Attenuation of sound during propagation outdoors – Part 2: General method of calculation". This standard and its associated methodology are the most universally accepted approach for environmental sound modeling of industrial and transit sound sources. The methodology described in this standard provides estimates of A-weighted sound levels for meteorological conditions that are favorable for the propagation of sound (downwind with a wind speed of 1-5 meters/sec). This methodology is also valid for sound propagation under well-developed moderate ground-based temperature profile inversions, which commonly occur on clear calm nights.

Our analysis considers the following sound sources:

1. Four Energy Storage Containers

Canadian Solar SolBank Energy Storage Systems with a maximum sound level of 68 dBA at a distance of 1 meter (based on manufacturer's test report dated 1/11/2023).

2. Four Inverters

EPC CAB 1000 1500 kVA inverters with a maximum sound level of 75 dBA at a distance of 1 meter (based on manufacturer's test report dated 11/24/2022).

3. Two Transformers

3000 kVA transformers with a maximum NEMA sound rating of 60 dBA.

Figure 1 presents the results of the acoustic modeling for proposed BESS facility. Table 2 below provides a summary of our estimates of facility A-weighted sound levels at relevant property boundaries. Figures 2 and 3 present 1/3 octave band spectra of the property line estimates. Our review of the spectra concludes that the proposed project will not produce "prominent discrete tones" (as defined by the state noise regulation) at any of the surrounding receptors.





Mr. Dan McDevitt, June 28, 2023 Environmental Sound Evaluation Accel International BESS Facility Meriden, CT

Receptor	BESS Sound	Produces Tone	Limit
R1	39	No	51
R2	42	No	51
C1	42	No	66
C2	42	No	66
11	37	No	70

TABLE 2 Estimate of Facility Sound Levels at Property Boundaries (dBA)

Conclusion

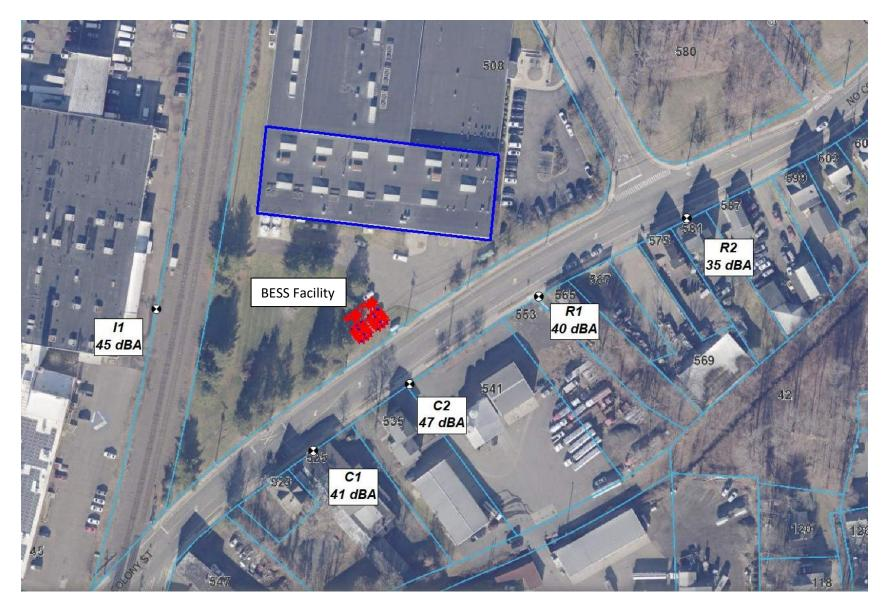
Based on our review of the data presented in Table 2, it is our professional opinion that sound produced by the proposed BESS project at 508 North Colony Street in Meriden, Connecticut will comply with the most stringent requirements of the state and local noise regulations. Furthermore, sound emitted by the project will not produce a noticeable impact on the acoustic environment and will not have an unreasonable adverse effect at any surrounding properties.

Sincerely, CAVANAUGH TOCCI

Douglas Bell

Douglas H. Bell 23164/Accel International BESS Sound Evaluation.docx

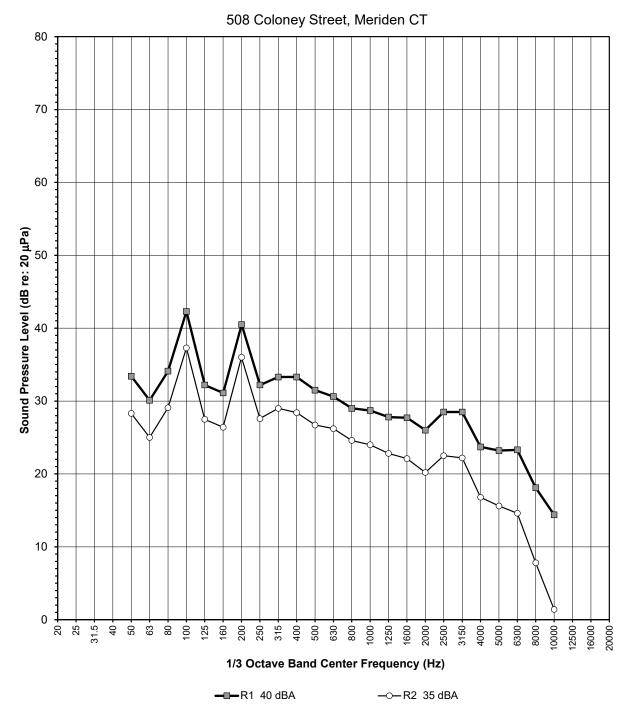




Estimates of BESS Sound – at Nearby Properties

Figure 1

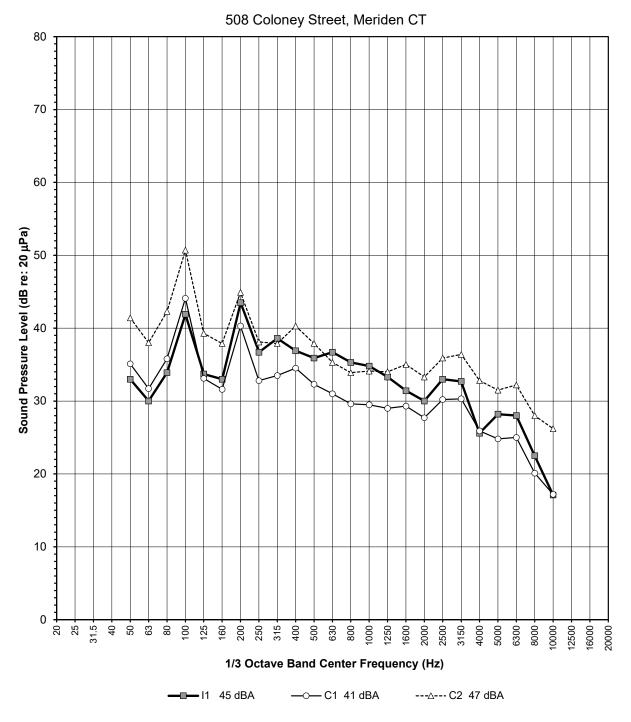




BESS Sound at Nearest Residential Properties

Figure 2





BESS Sound at Nearest Industrial/Commercial Properties

Figure 3



Appendix A

Sound Measurement Terminology



SOUND MEASUREMENT TERMINOLOGY

In order to quantify the amplitude, frequency, and temporal characteristics of sound, various acoustical descriptors are used. The following is an introduction to acoustic terminology that is used in this report.

Sound Level

Sound levels are typically quantified using a logarithmic decibel (dB) scale. The use of a logarithmic scale helps to compress the wide range of human sensitivity to sound amplitude into a scale that ranges from approximately 0 to 180 dB. Note however, that the use of the logarithmic scale prevents simple arithmetic operations when combining the cumulative impact of sources. For example, two sources of equal sound level operated simultaneously results in a combined sound level that is only 3 dB higher than if only one source was operated alone. An important feature of the human perception of continuous sound is that an increase or decrease in sound pressure level by 3 dB or less is barely perceptible, and an increase or decrease by 10 dB is perceived as a doubling or halving of noise level.

A-weighting

Generally, the sensitivity of human hearing is restricted to the frequency range of 20 Hz to 20,000 Hz. However, the human ear is most sensitive to sound in the 500 Hz to 5,000 Hz frequency range. Above and below this range, the ear becomes progressively less sensitive. To account for this feature of human hearing, sound level meters incorporate filtering of acoustic signals that corresponds to the varying sensitivity of the human ear to sound at different frequencies. This filtering is called A-weighting. Sound level measurements that are obtained using this filtering are referred to as A-weighted sound levels and are signified by the identifier, dBA. A-weighted sound levels are widely used for evaluating human exposure to environmental sounds. To help place A-weighted sound levels in perspective, Figure A-1 contains a scale showing typical sound levels for common interior and environmental sound sources.

Spectral Characteristics – Octave and 1/3 Octave Band Sound Levels

To characterize a sound, it is often necessary to evaluate the frequency distribution of the sound energy. As mentioned before, the frequencies of most interest where human exposure is concerned range between 20 Hz and 20,000 Hz. This frequency range is commonly divided into octave bands, where an octave band is a range of frequencies. Each octave band is referred to by its center frequency and has a bandwidth of one octave (a doubling of frequency). To cover the full range of human hearing, it is necessary to measure sound in 10 separate octave bands. Typically, the lowest frequency band measured has a center frequency of 31.5 Hz. The next frequency band has a center frequency of 63 Hz. This geometric series continues to the highest frequency band that has a center frequency of 16,000 Hz. A set of octave band sound levels to describe a particular sound is called an octave band spectrum. Covering the full range of





hearing, an octave band spectrum would have 10 values, one for each band. Under certain circumstances, more frequency resolution in acoustical data is needed to identify the presence of tonal sounds. A 1/3 octave band spectrum uses filters that divide each octave band into 3 separate frequency bands. Note that octave band and 1/3 octave band sound levels are not usually A-weighted, with their units being dB.

Environmental Noise Descriptors

Sound levels in the environment are continuously fluctuating and it is difficult to quantify these time-varying levels with single number descriptors. Statistical approaches, which use *percentile sound levels* and *equivalent sound levels*, are often used to quantify the temporal characteristics of environmental sound.

Percentile sound levels (L_n) are the A-weighted sound levels that are exceeded for specific percentages of time within a noise measurement interval. For example if a measurement interval is one hour long, the 50th percentile sound level (L_{50}) is the A-weighted sound level that is exceeded for 30 minutes of that interval.

- L₉₀ is the sound level in dBA exceeded 90 percent of the time during the measurement period. The 90th percentile sound level represents the nominally lowest level reached during the monitoring interval and is typically influenced by sound of relatively low level, but nearly constant duration, such as distant traffic or continuously operating industrial equipment. The L₉₀ is often used in standards to quantify the existing background or residual sound level.
- L_{50} is the median sound level: the sound level in dBA exceeded 50 percent of the time during the measurement period.
- L₁₀ is the sound level exceeded only 10 percent of the time. It is close to the maximum level observed during the measurement period. The L₁₀ is sometimes called the intrusive sound level because it is caused by occasional louder noises like those from passing motor vehicles or aircraft.

By using percentile sound levels, it is possible to characterize the sound environment in terms of the steady-state background sound (L_{90}) and occasional transient sound (L_{10}).

The equivalent sound level (L_{eq}) is the energy average of the A weighted sound level for the measurement interval. Sounds of low level and long duration, as well as sounds of high level and short duration influence this sound level descriptor.

Noise levels at night generally produce greater annoyance than do the same levels which occur during the day. It is generally agreed that a given level of environmental noise during the day would appear to be 10 dBA louder at night – at least in terms of potential for causing community concern. The day night average sound level (Ldn) is a 24 hour average A-weighted





sound level where a 10 dB "penalty" is applied to sound occurring between the hours of 10:00 p.m. and 7:00 a.m. The 10 dB penalty accounts for the heightened sensitivity of a community to noise occurring at night.

When a steady continuous sound is measured, the L_{10} , L_{50} , L_{90} and L_{eq} are all equal. For a constant sound level, such as from a power plant operating continuously for a 24-hour period, the L_{dn} is approximately 6 dBA higher than the directly measured sound level.

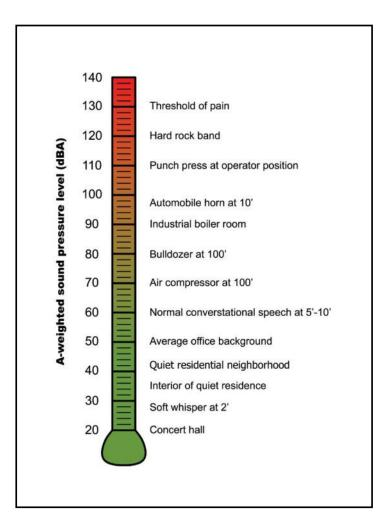


Figure A-1 Typical Sound Levels for Common Interior and Environmental Sources

