Monday, January 21, 2019

Connecticut Siting Council

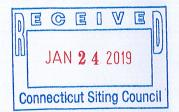
Executive Director/Staff Attorney

10 Franklin Square

New Britain, CT 06051

EM-SPRINT-148-190124

annili.



Notice of Exempt Modification - 1012 Northrop Rd Wallingford, CTY 06492 - CT52XC132

To Whom It May Concern:

SAC Wireless, on behalf of Sprint, is requesting the necessary approvals from the Connecticut Siting Council (CSC) for our scope of work for an existing Sprint facility located at 1012 Northrop Rd Wallingford, CT 06492. Scope of work is as follows:

- Sprint is proposing to install conduit at the telecommunications facility located at the above address.
- No tower work will be performed; only conduit work. Therefore, no structural analysis or RF analysis is required
- Site is located at 41°29'22.08"N 72°46'6.13"W
- The underlying property owner of the site is ATT&T Wireless Mobility, Inc. (Grantee)

RF Engineers have determine this minor modification is required to help increase the network for the residents and the workforce within the local jurisdiction by offering faster data transfer speeds, fewer dropped calls and higher capacity.

Connecticut Siting Council, please email me any receipts for application fees and/or fees due after plan review, prior to permit issuance. If any questions or concerns arise, please contact me at 312-858-3655. We greatly appreciate your help with this proposed Sprint facility upgrade.

CC:

William W. Dickerson, Jr. Mayer of Wallingford 45 S Main St. Rm 310 Wallingford, CT 06492

Amy Torre Zoning Official 45 S Main St, Rm G-40 Wallingford, CT 06492 Justin Rossetti Building Official 45 S Main St. Rm G-40 Wallingford, CT 06492

American Tower Corporation Owner 10 Presidential Way Woburn, MA 01801

Bryce D. Goll

Bryce D. Goll | Zoning and Permitting | O: (312) 858-3655 ext. 9621

SAC, 540 W Madison, 13th Floor, Chicago, IL 60661



AUGMENT ID: CT-NHN0133F18.1

SPRINT SITE CASCADE: CT52XC132

SPRINT SITE NAME: PARSONAGE HILL

MONOPOLE SITE TYPE:

I ANDLODD SITE ID: 202520

SPRINT CLEARWIRE MW-TO-LIT FIBER

SITE ADDRESS: 1012 NORTHROP ROAD

WALLINGFORD, CT 06492

COUNTY: **NEW HAVEN**

JURISDICTION: TOWN OF WALLINGFORD

SITE VICINITY MAP





540 W. MADISON ST., 9TH FLOOR CHICAGO, IL 60661

1100 E. WOODFIELD ROAD, SUITE 500 SCHAUMBURG, ILLINOIS 60173 TEL: 847-908-8400 COA# PEC.0001444 www.FullertonEngineering.com

90% REVIEW

95% REVIEW

100% REVIEW FINAL

I HEREBY CERTIFY THAT THESE DRAWINGS WERE PREPARED BY ME OR UNDER MY DIRECT SUPERVISION AND CONTROL, AND TO THE BEST OF MY KNOWLEDGE AND BELIEF COMPLY WITH THE REQUIREMENTS OF ALL APPLICABLE CODES.

A 12/4/18

B 12/11/18

0 01/10/19

12/28/18

LANDLORD SIT	E ID: 302538		
PROJ	ECT INFORMATION		DRAWING INDEX
SPRINT SITE CASCADE SPRINT SITE NAME LANDLORD SITE ID	CT52XC132 PARSONAGE HILL 302538	T-1	TITLE SHEET
SITE ADDRESS:	1012 NORTHROP ROAD	AAV-1	CLEARWIRE MW-TO-LIT FIBER SITE PLANS
COUNTY:	WALLINGFORD, CT 06492 NEW HAVEN	AAV-2	CLEARWIRE MW-TO-LIT FIBER EQUIPMENT DETAILS
MAP/PARCEL #: LATITUDE: LONGITUDE:	- 41.4893000° -72.7683000°	AAV-3	CLEARWIRE MW-TO-LIT FIBER EQUIPMENT DETAILS
LAT/LONG TYPE: GROUND ELEV. (A.M.S.L.): CURRENT ZONING:	NAD83 ±383' -	AAV-4	SITE PHOTOS
JURISDICTION: OCCUPANCY CLASSIFICATIO CONSTRUCTION TYPE:			SCOPE OF WORK
CONSTRUCTION TYPE:	V-B	THE HEAVY S	COPE OF WORK CONSISTS OF:
A.D.A. COMPLIANCE	FACILITY IS UNMANNED AND NOT FOR HUMAN HABITATION		IEW H-FRAME, 3'X6' EXTENSION 2) NEW J-BOXES, 12"X12"X8", (1 FOR FIBER, 1 FOR POWER)
TOWER OWNER:	AMERICAN TOWER CORPORATION 116 HUNTINGTON AVE. 11TH FLOOR BOSTON, MA 02116	ON THE N 3. INSTALL (THE NEW WILL COME	ONNECT CONDUIT BETWEEN THE (2) J-BOXES BELOW NEW NI IEW H-FRAME EXTENSION 3) 1.25" CONDUIT (NON-METALIC SEAL TIGHT) FROM THE NID (2) J-BOXES ON THE H-FRAME; (2) OF THE 1.25" CONDUIT: E FROM FIBER J-BOX TO NID AND (1) 1.25" CONDUIT WILL C

6391 SPRINT PARKWAY

OVERLAND PARK, KS 66251-2650

ELECTRIC PROVIDER:

FIBER PROVIDER:

CARRIER/APPLICANT:

PROPOSED USE: TELECOMMUNICATIONS FACILITY

WALLINGFORD ELECTRIC

COMCAST

PROJECT CONSULTANTS

SAC CONTACTS: SAC WIRELESS

540 W. MADISON ST., 9TH FLOOR CHICAGO, IL 60661 ERIC LEE (815) 793-0730

eric.lee@sacw.com

ARRIN ARFNSMAN SPRINT CONTACT:

(913) 481-7344

arrin.arensman@sprint.com

ENGINEER/ARCHITECT: ADDRESS:

FULLERTON ENGINEERING 1100 E. WOODFIELD ROAD, SUITE 500 SCHAUMBURG, ILLINOIS 60173

CONTACT: NATHAN WARKEL (847) 908-8564 PHONF:

EMAIL: nwarkel@fullertonengineering.com

R) AND NID

OT DIV COME FROM THE POWER J-BOX TO THE NID

INSTALL (1) 0.5" CONDUIT (NON-METALIC SEAL TIGHT) FROM THE NID TO THE GROÙND BUSS BAR.

INSTALL ±12' OF NEW (1) 2" CONDUIT FROM FIBER J-BOX TO EXISTING

INSTALL ±12' OF NEW FIBER AND POWER THROUGH NEW (1) 2" CONDUIT FROM THE NEW (2) J-BOXES ON H-FRAME TO EXISTING CLW CABINET

INSTALL ±60' OF NEW 3" CONDUIT WITH (2) 1" INNER-DUCTS WITH MULE TAPE, FROM NEW FIBER J-BOX ON NEW H-FRAME TO PROPOSED MMP

INSTALL NEW GROUND BUSS BAR (TINNED); WITH TWO-HOLE LUGS; CONNECTED TO GROUND RING WITH #2 TINNED SOLID

INSTALL POWER AND GROUNDING TO THE POWER J-BOX AND GROUNDING FROM THE GROUND BUSS TO THE NID (COILED FOR LATER TERMINATION). (1) 0.5" CONDUIT (NON-METALIC SEAL TIGHT) FROM THE POWER J-BOX TO THE GROUND BAR ON NEW H-FRAME; UTILIZING #6 AWG

INSTALL NEW NID ON NEW H-FRAME EXTENSION

INSTALL ±60' OF NEW FIBER THROUGH NEW (1) 3" CONDUIT WITH (2) 1" INNER-DUCTS FROM THE NEW FIBER J-BOX ON H-FRAME TO PROPOSED MMP LOCATION

INSTALL FIBER AND POWER FROM THE RESPECTIVE J-BOXES AND CONNECT THE GROUNDING TO THE NID

PROPOSED MMP IS EXISTING COMCAST VAULT LOCATED AT (41.48946*, -72.768369*)

ALL RIGHTS AND PERMITS ARE THE RESPONSIBILITY OF SAC AND SPRINT CONTRACTOR SHALL FURNISH ALL MATERIAL WITH THE EXCEPTION OF SPRIN SUPPLIED MATERIAL.

ALL MATERIAL SHALL BE INSTALLED BY THE CONTRACTOR, UNLESS STATED

NOTE: DRAWING SCALES ARE FOR 11"x17" SHEETS UNLESS OTHERWISE NOTED



NO SCALE SITE NAME

DIRECTIONS

DEPART SCHOEPHOESTER RD, WINDSOR LOCKS, CT 06096 ON CT-75 [TURNPIKE RD] (SOUTH) BEAR RIGHT (SOUTH-WEST) ONTO CT-75 [POQUONOCK AVE] TAKE RAMP (RIGHT) ONTO CT-20 [BRADLEY FIELD CONNECTOR] CT-20 E / I-91 / HARTFORD / SPRINGFIELD TAKE RAMP (RIGHT) ONTO 1-91 (RICHARD P HORAN MEMORIAL HWY)I-91 S / HARTFORD AT EXIT 15, TURN RIGHT ONTO RAMP CT-68 / DURHAM / YALESVILLE TURN RIGHT (WEST) ONTO CT-68 [BARNES RD], THEN IMMEDIATELY TURN RIGHT (NORTH) ONTO NORTHROP RD [NORTHRUP RD] ARRIVE 1012 NORTHROP RD, WALLINGFORD, CT 06492

PARSONAGE HILL

SITE NUMBER:

SITE ADDRESS

CT52XC132

1012 NORTHROP ROAD

WALLINGFORD, CT 06492

APPLICABLE BUILDING CODES AND STANDARDS

ALL WORK AND MATERIALS SHALL BE PERFORMED AND INSTALLED IN ACCORDANCE WITH THE CURRENT EDITIONS OF THE FOLLOWING CODES AS ADOPTED BY THE LOCAL GOVERNING AUTHORITIES. NOTHING IN THESE PLANS IS TO BE CONSTRUCTED TO PERMIT WORK NOT CONFORMING TO THESE CODES.

2018 CONNECTICUT STATE BUILDING CODE 2014 NFPA 70 NATIONAL ELECTRIC CODE

FACILITY IS UNMANNED AND NOT FOR

HUMAN HABITATION. ADA ACCESS REQUIREMENTS ARE NOT REQUIRED.

THIS FACILITY DOES NOT REQUIRE POTABLE WATER AND WILL NOT PRODUCE ANY SEWAGE

GENERAL ABBREVIATIONS

FIBER VENDOR DARK FIBER VENDOR MEET ME POINT NETWORK INTERFACE DEVICE MMP NID MMBTS MULTI MODAL BASE TRANSMISSION STATION

ČND

FIFV

CALL before

www.chyd.com

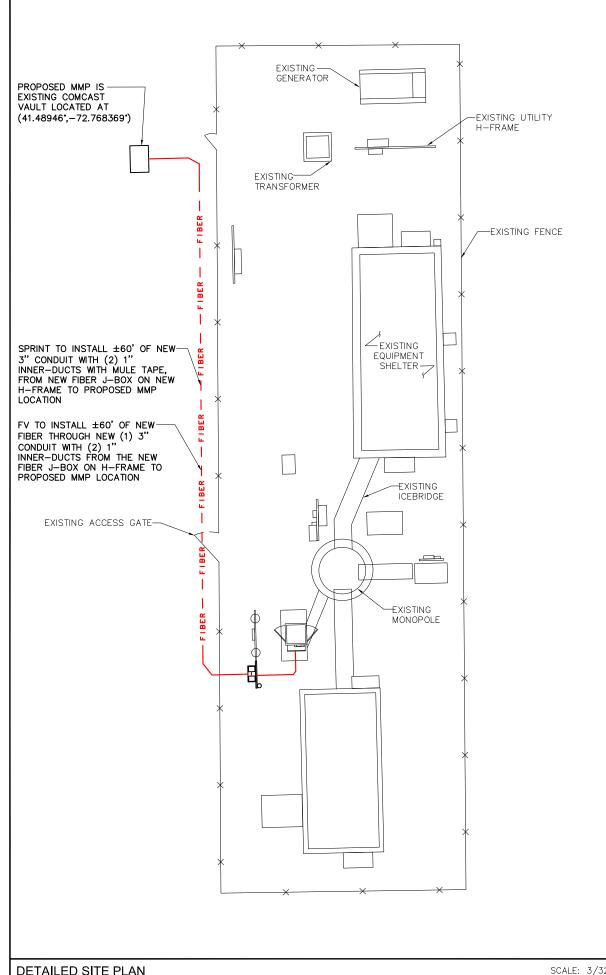
ABOVE GRADE LEVEL APPROXIMATE AGL APPROX **CENTERLINE** CONDUIT FOOT(FEET) ELEVATION

EQUIPMENT HAND HOLE NOT TO SCALE POWER PROTECTION CABINET TELCO RIGHT OF WAY

TITLE SHEET

SHEET NUMBER

SHEET TITLE



PROJECT SCOPE (HEAVY SCOPE):

SPRINT:

- 1. INSTALL NEW H-FRAME, 3'X6' EXTENSION
- 2. INSTALL (2) NEW J-BOXES, 12"X12"X8", (1 FOR FIBER, 1 FOR POWER) AND 2" INTERCONNECT CONDUIT BETWEEN THE (2) J-BOXES BELOW NEW NID ON THE NEW H-FRAME EXTENSION
- 3. INSTALL (3) 1.25" CONDUIT (NON-METALIC SEAL TIGHT) FROM THE NID TO THE NEW (2) J-BOXES ON THE H-FRAME; (2) OF THE 1.25" CONDUITS WILL COME FROM FIBER J-BOX TO NID AND (1) 1.25" CONDUIT WILL COME FROM THE POWER J-BOX TO THE NID
- 4. INSTALL (1) 0.5" CONDUIT (NON-METALIC SEAL TIGHT) FROM THE NID TO THE GROUND BUSS BAR.
- 5. INSTALL ±12' OF NEW (1) 2" CONDUIT FROM FIBER J-BOX TO EXISTING CLW CABINET
- 6. INSTALL ±12' OF NEW FIBER AND POWER THROUGH NEW (1) 2" CONDUIT FROM THE NEW (2) J-BOXES ON H-FRAME TO EXISTING CLW CABINET
- 7. INSTALL ±60' OF NEW 3" CONDUIT WITH (2) 1" INNER-DUCTS WITH MULE TAPE, FROM NEW FIBER J-BOX ON NEW H-FRAME TO PROPOSED MMP LOCATION
- 3. INSTALL NEW GROUND BUSS BAR (TINNED); WITH TWO-HOLE LUGS; CONNECTED TO GROUND RING WITH #2 TINNED SOLID
- 9. INSTALL POWER AND GROUNDING TO THE POWER J-BOX AND GROUNDING FROM THE GROUND BUSS TO THE NID (COILED FOR LATER TERMINATION). (1) 0.5" CONDUIT (NON-METALIC SEAL TIGHT) FROM THE POWER J-BOX TO THE GROUND BAR ON NEW H-FRAME; UTILIZING #6 AWG

FIBER VENDOR:

- 1. INSTALL NEW NID ON NEW H-FRAME EXTENSION
- 2. INSTALL ±60' OF NEW FIBER THROUGH NEW (1) 3" CONDUIT WITH (2) 1" INNER-DUCTS FROM THE NEW FIBER J-BOX ON H-FRAME TO PROPOSED MMP LOCATION
- 3. INSTALL FIBER AND POWER FROM THE RESPECTIVE J-BOXES AND CONNECT THE GROUNDING TO THE NID
- PROPOSED MMP IS EXISTING COMCAST VAULT LOCATED AT (41.48946, -72.768369)

SITE NOTES:

- 1. SITE INFORMATION WAS PREPARED USING EXISTING DOCUMENTATION AND /OR SITE MEASUREMENTS AND SHOULD NOT BE INTERPRETED AS AN ACCURATE BOUNDARY SURVEY.
- 2. THIS SITE PLAN WAS PREPARED WITHOUT THE BENEFIT OF A TITLE REPORT AND IS SUBJECT TO ALL THE EASEMENTS AND RESTRICTIONS OF RECORD
- 3. CONTRACTOR SHALL MAKE A UTILITY "ONE CALL" TO LOCATE ALL UTILITIES PRIOR TO CONSTRUCTION. CONTRACTOR SHALL BE RESPONSIBLE FOR COORDINATING A PRIVATE UTILITY LOCATE IF NEEDED TO DETERMINE THE UNDERGROUND STRUCTURES ON PRIVATE PROPERTY. THESE DRAWINGS DO NOT DEPICT ALL UNDERGROUND UTILITIES IN THE PROJECT AREA.
- 4. LATITUDE AND LONGITUDE COORDINATES ASSOCIATED WITH PROPOSED EQUIPMENT/INFRASTRUCTURE WERE BASED UPON GOOGLE EARTH AND WERE NOT FIELD VERIFIED FOR PRECISION. THE EXACT LOCATION OF PROPOSED EQUIPMENT/INFRASTRUCTURE SHALL BE FIELD VERIFIED WITH SPRINT, SAC AND/OR FV.

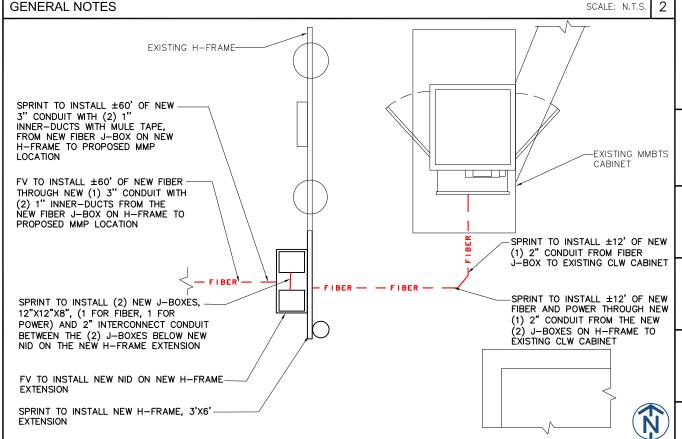
ROLES AND RESPONSIBILITIES:

SPRINT R&R:

- . SPRINT TO PERFORM ALL NEW CONDUIT INSTALLATIONS FROM THE MMP TO THE PPC AND FROM PPC TO MMBTS.
- 2. SPRINT TO PROVIDE ITS TELCO CABINET TO FV FOR THE PROPOSED NID IF SPACE ALLOWS.
- 3. SPRINT TO PROVIDE POWER TO FV NID.
- 4. SPRINT RESPONSIBLE FOR PULLING FIBER FROM NID TO MMBTS.

FIBER VENDOR R&R:

- FIBER VENDOR RESPONSIBLE FOR ANY NEW CONDUIT INSTALLATION, FIBER WORK OR MMP CONSTRUCTION REQUIRED FROM THE ROW TO THE MMP.
- 2. FIBER VENDOR RESPONSIBLE FOR PULLING FIBER FROM MMP TO NID.
- 3. FIBER VENDOR RESPONSIBLE FOR INSTALL OF NID WHETHER IT BE IN THE TELCO CABINET OR ELSEWHERE. NID TO BE INSTALLED IN TELCO CABINET UNLESS SPACE IS UNAVAILABLE AND THEREFORE SPECIFIED OTHERWISE.







540 W. MADISON ST., 9TH FLOOR CHICAGO, IL 60661

FULLERION

I100 E. WOODFIELD ROAD, SUITE 500 SCHAUMBURG, ILLINOIS 60173 TEL: 847-908-8400 COA# PEC.0001444 www.FullertonEngineering.com

	REV	DATE	DESCRIPTION	BY
1	Α	12/4/18	90% REVIEW	TJ
	В	12/11/18	95% REVIEW	МТ
	С	12/28/18	100% REVIEW	MI
	0	01/10/19	FINAL	MN

I HEREBY CERTIFY THAT THESE DRAWINGS WERE PREPARED BY ME OR UNDER MY DIRECT SUPERVISION AND CONTROL, AND TO THE BEST OF MY KNOWLEDGE AND BELIEF COMPLY WITH THE REQUIREMENTS OF ALL APPLICABLE CODES.



SITE NAME

PARSONAGE HILL

SITE NUMBER:

CT52XC132

SITE ADDRESS

1012 NORTHROP ROAD WALLINGFORD, CT 06492

SHEET TITLE

CLEARWIRE MW-TO-LIT FIBER SITE PLANS

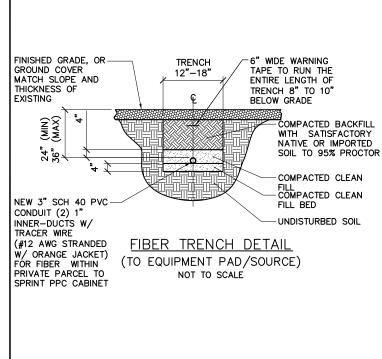
SHEET NUMBER

3

SCALE: 3/8" = 1'-0"

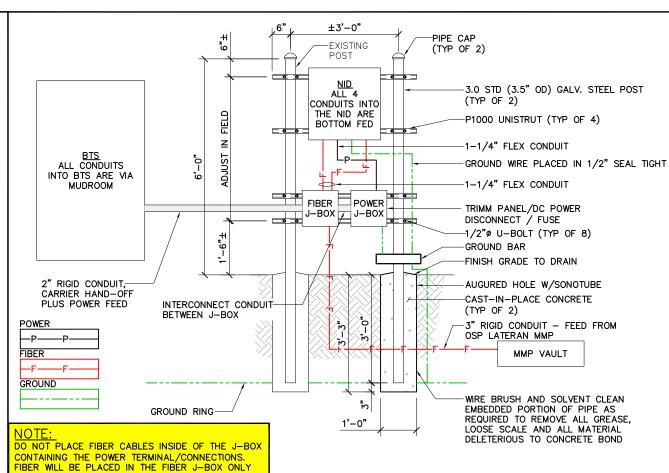
AAV-1

SCALE: 3/32" = 1'-0" 1 EQUIPMENT PLAN



UTILITY TRENCH NOTES:

- CONDUIT SIZE, TYPE, QUANTITY, AND SEPARATION DIMENSION TO BE VERIFIED WITH LOCAL UTILITY.
- ALL UTILITY TRENCHES WITHIN THE FENCED COMPOUND OR UNDER ANY PORTION OF A GRAVEL DRIVE AND/OR ROADWAY SHALL BE BACKFILLED WITH COMPACTED AGGREGATE.
- 3. ALL CONDUITS SHALL BE INSTALLED WITH 3/16"
 POLYPROPYLENE ROPE (PULL STRING) OR MULE TAPE
 SUITABLE FOR PULLING CABLE THROUGH DUCT.
- ALL CONDUITS THAT ARE TO BE USED FOR FIBER/ALARM SHALL BE INSTALLED WITH A TRACER WIRE (#12 AWG STRANDED W/ ORANGE JACKET).
- 5. ALL CONDUITS SHALL BE CLEAN INSIDE WITH NO DIRT OR ANY OTHER OBSTRUCTIONS.
- 6. ALL BENDS MUST SWEEP 36" RADIUS AND MAXIMUM OF 3 SWEEPS. ANY ADDITIONAL SWEEPS MUST BE APPROVED BY THE UTILITY COMPANY.
- 7. THE CONTRACTOR SHALL VERIFY AND FOLLOW THE UTILITY COMPANY SPECIFICATIONS FOR INSTALLATIONS.
- 8. THE CONTRACTOR SHALL LOCATE ALL EXISTING UTILITIES WITHIN THE COMPOUND AND INSTALL PULL BOXES WHERE NEEDED TO AVOID ANY EXISTING UTILITIES. CONTRACTOR MUST EXERCISE EXTREME CAUTION WHEN TRENCHING AND HAND DIG AROUND EXISTING UTILITIES AS REQUIRED.







540 W. MADISON ST., 9TH FLOOR CHICAGO, IL 60661

FULLERION

1100 E. WOODFIELD ROAD, SUITE 500 SCHAUMBURG, ILLINOIS 60173 TEL: 847-908-8400 COA# PEC.0001444 www.FullertonEngineering.com

REV	DATE	DESCRIPTION	BY
Α	12/4/18	90% REVIEW	TJ
В	12/11/18	95% REVIEW	ΜТ
С	12/28/18	100% REVIEW	MI
0	01/10/19	FINAL	MN

I HEREBY CERTIFY THAT THESE DRAWINGS WERE PREPARED BY ME OR UNDER MY DIRECT SUPERVISION AND CONTROL, AND TO THE BEST OF MY KNOWLEDGE AND BELIEF COMPLY WITH THE REQUIREMENTS OF ALL APPLICABLE CODES.



SITE NAME

PARSONAGE HILL

SITE NUMBER:

CT52XC132

SITE ADDRESS

1012 NORTHROP ROAD WALLINGFORD, CT 06492

SHEET TITLE

CLEARWIRE
MW-TO-LIT FIBER
EQUIPMENT DETAILS

SHEET NUMBER

AAV-2

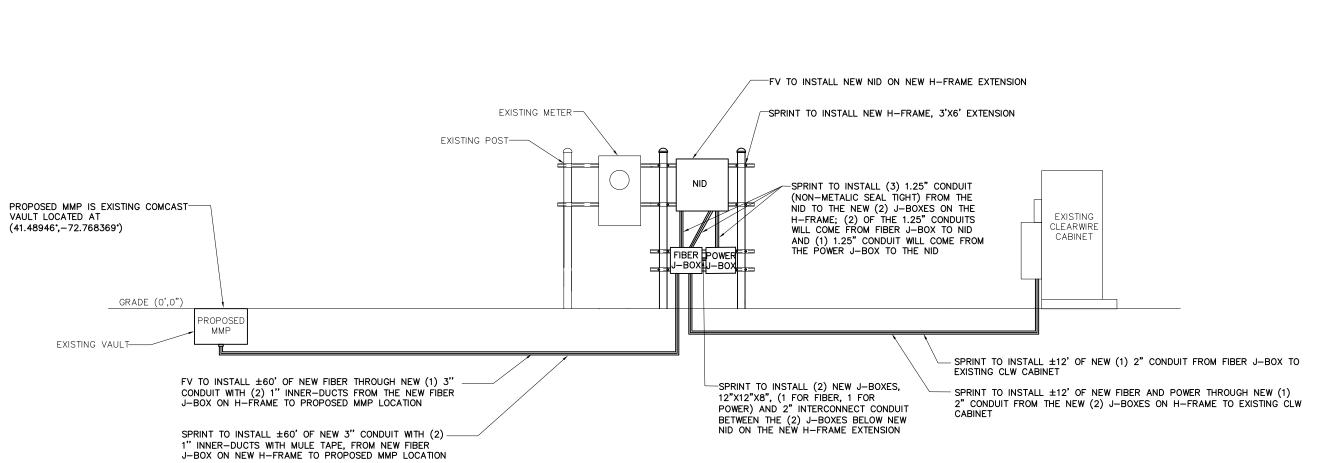
TRENCH DETAILS SCALE: N.T.S. 1 H-FRAME DETAIL SCALE: N.T.S. 2

NOT USED

SCALE: N.T.S. 3

NOT USED

SCALE: N.T.S. 4







540 W. MADISON ST., 9TH FLOOR

FULLERION

I100 E. WOODFIELD ROAD, SUITE 500 SCHAUMBURG, ILLINOIS 60173 TEL: 847-908-8400 COA# PEC.0001444 www.FullertonEngineering.com

REV	DATE	DESCRIPTION	BY
Α	12/4/18	90% REVIEW	TJ
В	12/11/18	95% REVIEW	ΜТ
С	12/28/18	100% REVIEW	МІ
0	01/10/19	FINAL	MN

I HEREBY CERTIFY THAT THESE DRAWINGS WERE PREPARED BY ME OR UNDER MY DIRECT SUPERVISION AND CONTROL, AND TO THE BEST OF MY KNOWLEDGE AND BELIEF COMPLY WITH THE REQUIREMENTS OF ALL APPLICABLE CODES.



SITE NAME

PARSONAGE HILL

SITE NUMBER:

CT52XC132

SITE ADDRESS

1012 NORTHROP ROAD WALLINGFORD, CT 06492

SHEET TITLE

CLEARWIRE
MW-TO-LIT FIBER
EQUIPMENT DETAILS

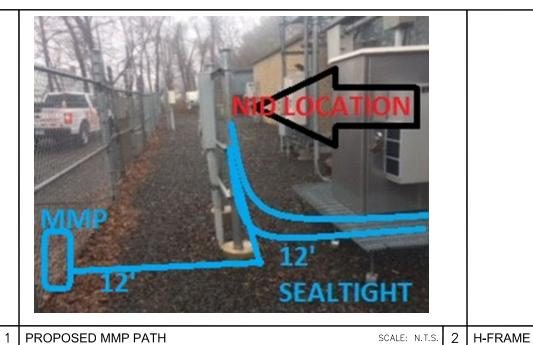
SHEET NUMBER

4AV-3

FIBER SCHEMATIC

SCALE: N.T.S.







Sprint

SIC

40 W. MADISON ST., 9TH FLOOR

FULLERION

I100 E. WOODFIELD ROAD, SUITE 500 SCHAUMBURG, ILLINOIS 60173 TEL: 847-908-8400 COA# PEC.0001444 www.FullertonEngineering.com

REV	DATE	DESCRIPTION	BY
Α	12/4/18	90% REVIEW	TJ
В	12/11/18	95% REVIEW	МТ
C	12/28/18	100% REVIEW	MI
0	01/10/19	FINAL	MN

HEREBY CERTIFY THAT THESE DRAWINGS WERE PREPARED BY ME OR UNDER MY DIRECT SUPERVISION AND CONTROL, AND TO THE BEST OF MY KNOWLEGGE AND BELIEF COMPLY WITH THE REQUIREMENTS OF ALL APPLICABLE CODES.



SITE NAME

PARSONAGE HILL

SITE NUMBER:

CT52XC132

SITE ADDRESS

1012 NORTHROP ROAD WALLINGFORD, CT 06492

SHEET TITLE

SITE PHOTOS

SHEET NUMBER

AAV-4

MMP



NG SED

CONDUIT PATH SCALE: N.T.S. 4 MMBTS SCALE: N.T.S. 5 POWER SOURCE SCALE: N.T.S. 6



SITE OVERVIEW

SEALTIGHT

SCALE: N.T.S. 7 NOTUSED SCALE: N.T.S. 8 NOTUSED SCALE: N.T.S. 9

From: UPS Quantum View <pkginfo@ups.com>
Sent: Thursday, January 24, 2019 11:36 AM

To: Bryce Goll

Subject: UPS Ship Notification, Tracking Number 1Z44A8W20339627286



You have a package coming.

Scheduled Delivery Date: Tuesday, 01/29/2019

This message was sent to you at the request of SAC WIRELESS to notify you that the shipment information below has been transmitted to UPS. The physical package may or may not have actually been tendered to UPS for shipment. To verify the actual transit status of your shipment, click on the tracking link below.

Message from SAC WIRELESS:

American Tower Corporation

Ship To:

Shipment Details

From: SAC WIRELESS

Tracking Number: <u>1Z44A8W20339627286</u>

American Tower Corporation

10 Presidential Way WOBURN, MA 018011053

US

UPS Service: UPS GROUND

Number of Packages: 1

Scheduled Delivery: 01/29/2019
Weight: 1.0 LBS

Reference Number 1: ER0506



Download the UPS mobile app

© 2019 United Parcel Service of America, Inc. UPS, the UPS brandmark, and the color brown are trademarks of United Parcel Service of America, Inc. All rights reserved.

All trademarks, trade names, or service marks that appear in connection with UPS's services are the property of their respective owners.

Please do not reply directly to this e-mail. UPS will not receive any reply message. For more information on UPS's privacy practices, refer to the UPS Privacy Notice. For questions or comments, visit Contact UPS.

This communication contains proprietary information and may be confidential. If you are not the intended recipient, the reading, copying, disclosure or other use of the contents of this e-mail is strictly prohibited and you are instructed to please delete this e-mail immediately.

UPS Privacy Notice



From: UPS Quantum View <pkginfo@ups.com>
Sent: Thursday, January 24, 2019 11:34 AM

To: Bryce Goll

Subject: UPS Ship Notification, Tracking Number 1Z44A8W20326184074



You have a package coming.

Scheduled Delivery Date: Monday, 01/28/2019

This message was sent to you at the request of SAC WIRELESS to notify you that the shipment information below has been transmitted to UPS. The physical package may or may not have actually been tendered to UPS for shipment. To verify the actual transit status of your shipment, click on the tracking link below.

Message from SAC WIRELESS:

Amy Torre, Zoning Official

Shipment Details

From: SAC WIRELESS

Tracking Number: <u>1Z44A8W20326184074</u>

Amy Torre, Zoning Official Town of Wallingford

Ship To: 45 S Main St. Rm G-40

WALLINGFORD, CT 064924201

US

UPS Service: UPS GROUND

Number of Packages:

Scheduled Delivery: 01/28/2019
Weight: 1.0 LBS
Reference Number 1: ER0506



Download the UPS mobile app

© 2019 United Parcel Service of America, Inc. UPS, the UPS brandmark, and the color brown are trademarks of United Parcel Service of America, Inc. All rights reserved.

All trademarks, trade names, or service marks that appear in connection with UPS's services are the property of their respective owners.

Please do not reply directly to this e-mail. UPS will not receive any reply message. For more information on UPS's privacy practices, refer to the UPS Privacy Notice. For questions or comments, visit Contact UPS.

This communication contains proprietary information and may be confidential. If you are not the intended recipient, the reading, copying, disclosure or other use of the contents of this e-mail is strictly prohibited and you are instructed to please delete this e-mail immediately.

UPS Privacy Notice



From: UPS Quantum View <pkginfo@ups.com>
Sent: Thursday, January 24, 2019 11:33 AM

To: Bryce Goll

Subject: UPS Ship Notification, Tracking Number 1Z44A8W20325240068



You have a package coming.

Scheduled Delivery Date: Monday, 01/28/2019

This message was sent to you at the request of SAC WIRELESS to notify you that the shipment information below has been transmitted to UPS. The physical package may or may not have actually been tendered to UPS for shipment. To verify the actual transit status of your shipment, click on the tracking link below.

Message from SAC WIRELESS:

Justin Rossetti, Building Official

Shipment Details

From: SAC WIRELESS

Tracking Number: <u>1Z44A8W20325240068</u>

Justin Rossetti, Building Official

Town of Wallingford 45 S Main St.

Ship To: 45 S Main Rm G-40

WALLINGFORD, CT 064924201

US

UPS Service: UPS GROUND

Number of Packages: 1

Scheduled Delivery: 01/28/2019
Weight: 1.0 LBS
Reference Number 1: ER0506



From: UPS Quantum View <pkginfo@ups.com>
Sent: Thursday, January 24, 2019 11:31 AM

To: Bryce Goll

Subject: UPS Ship Notification, Tracking Number 1Z44A8W20331611253



You have a package coming.

Scheduled Delivery Date: Monday, 01/28/2019

This message was sent to you at the request of SAC WIRELESS to notify you that the shipment information below has been transmitted to UPS. The physical package may or may not have actually been tendered to UPS for shipment. To verify the actual transit status of your shipment, click on the tracking link below.

Message from SAC WIRELESS:

William W. Dickerson, Jr.

Shipment Details

From: SAC WIRELESS

Tracking Number: <u>1Z44A8W20331611253</u>

William W. Dickerson, Jr. Town of Wallingford

Ship To:45 S Main St.
Rm 310

WALLINGFORD, CT 064924201

US

UPS Service: UPS GROUND

Number of Packages:

Scheduled Delivery: 01/28/2019
Weight: 1.0 LBS

Reference Number 1: ER0506



Download the UPS mobile app

© 2019 United Parcel Service of America, Inc. UPS, the UPS brandmark, and the color brown are trademarks of United Parcel Service of America, Inc. All rights reserved.

All trademarks, trade names, or service marks that appear in connection with UPS's services are the property of their respective owners.

Please do not reply directly to this e-mail. UPS will not receive any reply message. For more information on UPS's privacy practices, refer to the UPS Privacy Notice. For questions or comments, visit Contact UPS.

This communication contains proprietary information and may be confidential. If you are not the intended recipient, the reading, copying, disclosure or other use of the contents of this e-mail is strictly prohibited and you are instructed to please delete this e-mail immediately.

UPS Privacy Notice



Download the UPS mobile app

© 2019 United Parcel Service of America, Inc. UPS, the UPS brandmark, and the color brown are trademarks of United Parcel Service of America, Inc. All rights reserved.

All trademarks, trade names, or service marks that appear in connection with UPS's services are the property of their respective owners.

Please do not reply directly to this e-mail. UPS will not receive any reply message. For more information on UPS's privacy practices, refer to the UPS Privacy Notice. For questions or comments, visit Contact UPS.

This communication contains proprietary information and may be confidential. If you are not the intended recipient, the reading, copying, disclosure or other use of the contents of this e-mail is strictly prohibited and you are instructed to please delete this e-mail immediately.

UPS Privacy Notice

