

TOWER-POST MODIFICATION SPECIAL INSPECTION MONOPOLE



North Haven CT 1 302482

PREPARED FOR:



PREPARED BY:

Tarma Fontaine Project Manager Engineered Tower Solutions,PLLC

DATE:

July 31, 2015





SI REPORT SUMMARY

CLIENT: American Tower Corporation DATE AT SITE: Friday, July 24, 2015 SITE NAME: North Haven CT 1 ATC PROJECT#: 60261733 SITE NUMBER: 302482 TOWER TYPE: MONOPOLE ADDRESS: 15 Dewight St TOWER HEIGHT: 150' Partly Cloudy, 69°F, Wind 4-10 MPH North Haven, CT 06473 WEATHER: **Edward Williams** SUPPORT: Bryson Williams LEAD:

PROJECT SUMMARY:

Subject: TOWER-POST MODIFICATION SPECIAL INSPECTION

Location: 15 Dewight St

North Haven, CT 06473

Lat: 41.4208 °N Long: 72.8488 °W

Structure: MONOPOLE

Purpose: The purpose of this special inspection report is to ensure that the proposed construction and

or construction activities have been completed and undertaken per design and meet all

required Codes, Specifications, and Guidelines.

PARTICIPATION PERSONNEL

ATC Representatives: Billy Gore

Sr. Project Manager - Northeast Redevlopment 900 Circle 75, Suite 300, Atlanta, GA 30339

(770) 308 1999

Engineer of Record: Scott A. Wirgau, P.E.

Structural Team Leader ATC Tower Services, Inc.

3500 Regency Pkwy, Suite 100, Cary, NC 27518

(919) 468 0112

General Contractor: Aaron Spencer

Kent Power Inc.

90 Spring St., Kent City, MI 49330

(616) 678 5775

SUPPLEMENTAL INFORMATION

Appendix A - Special Inspection Checklist

Appendix B - EOR Approval Email

Appendix C - Modification Drawings - Redlined



SI REPORT CHECKLIST

CLIENT:	American Tower Corporation	DATE AT SITE:	Friday, July 24, 2015
SITE NAME:	North Haven CT 1	ATC PROJECT#:	60261733
SITE NUMBE	302482	TOWER TYPE:	MONOPOLE
ADDRESS:	15 Dewight St	TOWER HEIGHT:	150'
	North Haven, CT 06473	WEATHER:	Partly Cloudy, 69°F, Wind 4-10 MPH
LEAD:	Edward Williams	SUPPORT:	Bryson Williams

PROJECT

Subject: TOWER-POST MODIFICATION SPECIAL INSPECTION

Structure: **MONOPOLE Inspection Approvals:**

	TOWER-POST MODIFICATION SI
EW/BW	Fit-up of materials
EW/BW	Material grade, shape, fabrication, placement
EW/BW	Verification of proper material coating
EW/BW	Structural weld verification
EW/BW	Structural bolting / Expansion bolting verification
N/A	Guy tension verification
EW/BW	Full installation verifications per design






PHOTO SUMMARY

CLIENT: American Tower Corporation DATE AT SITE: Friday, July 24, 2015

SITE NAME: North Haven CT 1 ATC PROJECT#: 60261733
SITE NUMBER: 302482 TOWER TYPE: MONOPOLE

ADDRESS: 15 Dewight St TOWER HEIGHT: 150'

North Haven, CT 06473 WEATHER: Partly Cloudy, 69°F, Wind 4-10 MPH

LEAD: Edward Williams SUPPORT: Bryson Williams



Inspection Item Description

All modifications are within conformance to the modification documents provided by ATC Towers Services, Inc., ATC Project Number: 60261733, Dated: December 29, 2014 with no deviations or EOR approval required.

ETS used contractor photos to inspect corrections to deviations identified during inspection.





TOWER-POST MODIFICATION SPECIAL INSPECTION



CLIENT:	American Tower Corporation	DATE AT SITE:	Friday, July 24, 2015
SITE NAME:	North Haven CT 1	ATC PROJECT#:	60261733
SITE NUMBER:	302482	TOWER TYPE:	MONOPOLE
ADDRESS:	15 Dewight St	TOWER HEIGHT:	150'
	North Haven, CT 06473	WEATHER:	Partly Cloudy, 69°F, Wind 4-10 MPH
LEAD:	Edward Williams	SUPPORT:	Bryson Williams

APPENDIX A SI Checklist

ATC SI CHECKLIST NOT PROVIDED

TOWER-POST MODIFICATION SPECIAL INSPECTION



American Tower Corporation CLIENT: DATE AT SITE: Friday, July 24, 2015 SITE NAME: North Haven CT 1 ATC PROJECT#: 60261733 SITE NUMBER: 302482 TOWER TYPE: MONOPOLE ADDRESS: 15 Dewight St TOWER HEIGHT: 150' North Haven, CT 06473 WEATHER: Partly Cloudy, 69°F, Wind 4-10 MPH LEAD: **Edward Williams** SUPPORT: **Bryson Williams**

APPENDIX B MODIFICATION DRAWING-REDLINED

SEE FOLLOWING PAGES

TOWER-POST MODIFICATION SPECIAL INSPECTION



AMERICAN TOWER®

CORPORATION

ATC TOWER SERVICES, INC. 3500 REGENCY PARKWAY, SUITE 100 CARY, NORTH CAROLINA 27518 PHONE: (919) 468-0112 / FAX: (919) 466-5040

302482 - NORTH HAVEN CT 1, CONNECTICUT

150 FT MONOPOLE MODIFICATIONS

PROJECT DESCRIPTION:

THE MODIFICATIONS PRESENTED ON THESE DRAWINGS ARE BASED ON THE RECOMMENDATIONS OUTLINED IN THE STRUCTURAL ANALYSIS COMPLETED UNDER ENGINEERING PROJECT NUMBER 60261722 DATED 11/10/14. SATISFACTORY COMPLETION OF THE WORK INDICATED ON THESE DRAWINGS WILL RESULT IN THE STRUCTURE MEETING THE REQUIREMENTS OF THE SPECIFICATIONS UNDER WHICH THE STRUCTURAL WAS COMPLETED.

Α	S-BUILT SIGN-OFF	
DESCRIPTION	SIGNATURE	DATE
CONTRACTOR NAME	Kent Power Inc	7-24-15
CONTRACTOR REP. (PRINT NAME)	Jason Don	7-24-15
CONTRACTOR REP. (SIGNATURE)	2472	7-24-15
REDEVELOPMENT P.M. (PRINT NAME)		,
REDEVELOPMENT P.M. (SIGNATURE)		

SHEET TITLE

BILL OF MATERIALS (1 PAGE)

IBC GENERAL NOTES

MODIFICATION PROFILE

REINFORCEMENT INSTALLATION DETAILS

REINFORCEMENT INSTALLATION DETAILS (CONT'D)

TRANSITION WELDMENT FABRICATION DETAILS

#20 BAR BRACKET [W8X21 T-BRACKET]
TERMINATION BRACKET FABRICATION DETAILS

#20 STEP BOLT BRACKET FABRICATION AND INSTALLATION DETAILS

REV.

0

PROJECT SUMMARY

ATC PROJECT NUMBER: 60261734

CUSTOMER: AT&T MOBILITY

CUSTOMER SITE NUMBER: CT2012/FA#10034972

CUSTOMER SITE NAME: NORTH HAVEN - DWIGHT STREET

SITE ADDRESS: 15 DEWIGHT STREET

NORTH HAVEN, CT 06473

DATE: 01/19/15

REVISION: 0



SHEET

A-1

A-2A

F-1

F-2

F-3

right @ 2014 ATC IP LLC. All Rights Reserved

QUANTITY	QUANTITY PROVIDED	PART NUMBER	DESCRIPTION	LENGTH	SHEET LIST	PART WEIGHT	WEIGHT (lb)	NOTES
			DYWIDAG REINFORCEMENT MATERIAL & HARDWARE					
2	2		#20 DYWIDAG THREADBAR	30'-0"	A-1, A-2	501.0	1002	GALVANIZED
1	1	12222	#20 DYWIDAG THREADBAR	25'-9"	A-1, A-2	430.0	430	GALVANIZED
1	1	302482-1	TRANSITION WELDMENT	5'-4 3/4"	A-2, F-1	304.0	304	CONCENTRIC
25	25	302482-2	W8X21	1'-3"	A-2, F-2	27.6	690	CONCENTRIC
5	5	302482-3	W8X21	3'-7"	A-2, F-3	12.3	79	CONCENTRIC
134	141	RUH4	RU-BOLT, 5/8"Ø X 3 1/8" C/C		F-2			(2) HHN-LKW / GALVANIZED
93	98		HOLLO-BOLT, 5/8"Ø (M16) LINDAPTER					HOT-DIPPED GALVANIZED
4	4	namena	#00 DVANIDA O LIEV NILIT	44.000				GALVANIZED
4	4		#20 DYWIDAG HEX NUT		У.			GALVANIZED
24	24	#20SB	STEP BOLT WELDMENT	0'-7 1/4"	#20SB	2.5	60	
	·							
				0.00				
•				•				
								,
							72-2	



ATC TOWER SERVICES, INC.

3500 REGENCY PARKWAY SUITE 100 CARY, NC 27518 PHONE: (919) 468-0112 FAX: (919) 468-5040

THESE DRAWINGS AND/OR THE ACCOMPANYING SPECIFICATION AS INSTRUMENTS OR SERVICE ARE THE EXCLUSIVE PROPERTY OF AMERICAN TOWERS LLC. THEIR USE AND PUBLICATION SHALL BE RESTRICTED TO THE ORIGINAL SITE FOR WHICH THEY ARE PREPARED. ANY USE OR DISCLOSURE OTHER THAN THAT WHICH RELATES TO AMERICAN TOWERS LLC OR THE SPECIFIED CARRIER IS STRICTLY PROMIBITED. THE TO THESE DOCUMENTS SHALL REAVAN THE PROPERTY OF AMERICAN TOWERS LLC WHETHER OR NOT THE PROPERTY OF AMERICAN TOWERS LLC WHETHER OR NOT THE PROPECT IS EXECUTED. NEITHER THE ARCHITECT NOR THE ENGINEER WILL BE PROVIDING ON-SITE CONSTRUCTION REVIEW OF THIS PROJECT. CONTRACTORS) MUST VERIFY ALL DIMENSIONS AND ADVISE AMERICAN TOWERS LLC OF ANY DISCREPANCIES. ANY PRIOR SUSUANCE OF THIS DRAWING IS SUPERSEDED BY THE LATEST VERSION ON FILE WITH AMERICAN TOWERS LLC.

4	REV.	DESCRIPTION	₿Y	DATE
	<u>_</u>	FIRST ISSUE	JLB	01/19/15
	\triangle			
1	$ \dot{\triangle} $			
	$ \stackrel{\wedge}{\bigcirc} -$			
	\triangle			

ATC SITE NUMBER: 302482;

ATC SITE NAME:

NORTH HAVEN CT 1

CONNECTICUT

SITE ADDRESS:

15 DEWIGHT STREET NORTH HAVEN, CT 06473



DRAWN BY:	JLB
APPROVED BY:	54W
DATE DRAWN:	01/19/15
ATC JOB NO:	60261734

BILL OF MATERIALS

SHEET NUMBER:

BOM

GENERAL

- ALL METHODS, MATERIALS AND WORKMANSHIP SHALL FOLLOW THE DICTATES OF GOOD CONSTRUCTION PRACTICE.
- 2. ALL WORK INDICATED ON THESE DRAWINGS SHALL BE PERFORMED BY QUALIFIED CONTRACTORS EXPERIENCED IN TOWER AND FOUNDATION CONSTRUCTION
- THE CONTRACTOR SHALL NOTIFY THE ENGINEER OF RECORD IMMEDIATELY OF ANY INSTALLATION INTERFERENCES. ALL NEW WORK SHALL ACCOMMODATE EXISTING CONDITIONS. DETAILS NOT SPECIFICALLY SHOWN ON THE DRAWINGS SHALL FOLLOW SIMILAR DETAILS FOR THIS JOB.
- 4. ANY SUBSTITUTIONS MUST CONFORM TO THE REQUIREMENTS OF THESE NOTES AND SPECIFICATIONS, AND SHOULD BE SIMILAR TO THOSE SHOWN. ALL SUBSTITUTIONS SHALL BE SUBMITTED TO THE ENGINEER OF RECORD FOR REVIEW AND APPROVAL PRIOR TO FABRICATION.
- 5. ANY MANUFACTURED DESIGN ELEMENTS MUST CONFORM TO THE REQUIREMENTS OF THESE NOTES AND SPECIFICATIONS AND SHOULD BE SIMILAR TO THOSE SHOWN. THESE DESIGN ELEMENTS MUST BE STAMPED BY AN ENGINEER PROFESSIONALLY REGISTERED IN THE STATE OF THE PROJECT, AND SUBMITTED TO THE ENGINEER OF RECORD FOR APPROVAL PRIOR TO FARRICATION
- ALL WORK SHALL BE DONE IN ACCORDANCE WITH LOCAL CODES AND OSHA SAFETY REGULATIONS.
- THE CONTRACTOR IS RESPONSIBLE FOR THE DESIGN AND EXECUTION OF ALL MISCELLANEOUS SHORING, BRACING, TEMPORARY SUPPORTS, ETC. NECESSARY, PER TIA-1019-A-2011, TO PROVIDE A COMPLETE AND STABLE STRUCTURE AS SHOWN ON THESE DRAWINGS.
- CONTRACTOR'S PROPOSED INSTALLATION SHALL NOT INTERFERE, NOR DENY ACCESS TO, ANY EXISTING OPERATIONAL AND SAFETY EQUIPMENT.

STRUCTURAL STEEL

- ALL DETAILING, FABRICATION AND ERECTION OF STRUCTURAL STEEL SHALL CONFORM TO THE AISC SPECIFICATIONS. LATEST EDITION.
- ALL EXPOSED STRUCTURAL STEEL MEMBERS SHALL BE HOT-DIPPED GALVANIZED AFTER FABRICATION PER ASTM A123. EXPOSED STEEL HARDWARE AND ANCHOR BOLTS SHALL BE GALVANIZED PER ASTM A153 OR B695.
- ALL U-BOLTS SHALL BE ASTM A36 OR EQUIVALENT, WITH LOCKING DEVICE, UNLESS NOTED OTHERWISE.
- 4. FIELD CUT EDGES, EXCEPT DRILLED HOLES, SHALL BE GROUND SMOOTH.
- ALL FIELD CUT SURFACES, FIELD DRILLED HOLES & GROUND SURFACES WHERE EXISTING PAINT OR GALVANIZATION REMOVAL WAS REQUIRED SHALL BE REPAIRED WITH (2) BRUSHED COATS OF ZRC GALVILITE COLD GALVANIZING COMPOUND PER ASTM A780 AND MANUFACTURERS RECOMMENDATIONS.
- 6. ALL FIELD DRILLED HOLES TO BE USED FOR FIELD BOLTING INSTALLATION SHALL BE STANDARD HOLES, AS DEFINED BY AISC, UNLESS NOTED OTHERWISE.

WELDING

- ALL WELDING TO BE PERFORMED BY AWS CERTIFIED WELDERS AND CONDUCTED IN ACCORDANCE WITH THE LATEST EDITION OF THE AWS WELDING CODE D1.1.
- ALL WELDS SHALL BE INSPECTED VISUALLY. 25% OF WELDS SHALL BE INSPECTED WITH DYE PENETRANT OR MAGNETIC PARTICLE (100% IF REJECTABLE DEFECTS ARE FOUND) TO MEET THE ACCEPTANCE CRITERIA OF AWS D1.1. REPAIR ALL WELDS AS NECESSARY.
- 3. INSPECTION SHALL BE PERFORMED BY AN AWS CERTIFIED WELD INSPECTOR.
- ALL ELECTRODES TO BE LOW HYDROGEN, MATCHING FILLER METAL, PER AWS D1.1, UNLESS NOTED OTHERWISE.
- MINIMUM WELD SIZE TO BE 0.1875 INCH FILLET WELDS, UNLESS NOTED OTHERWISE.
- PRIOR TO FIELD WELDING GALVANIZED MATERIAL, CONTRACTOR SHALL GRIND OFF GALVANIZING 1/2" BEYOND ALL FIELD WELD SURFACES. AFTER WELD AND WELD INSPECTION IS COMPLETE, REPAIR ALL GROUND AND WELDED SURFACES WITH ZRC GALVILITE COLD GALVANIZING COMPOUND PER ASTM A780 AND MANUFACTURERS RECOMMENDATIONS.

BOLT TIGHTENING PROCEDURE

- STRUCTURAL CONNECTIONS TO BE ASSEMBLED AND INSPECTED IN ACCORDANCE WITH RCSC-2004 (SPECIFICATIONS FOR STRUCTURAL JOINTS USING ASTM A325 OR ASTM A490 BOLTS.)
- TIGHTEN FLANGE BOLTS BY AISC "TURN-OF-THE-NUT" METHOD, USING THE CHART BELOW:

BOLT LENGTHS UP TO AND INCLUDING FOUR DIAMETERS

1/2"	BOLTS UP TO AND INCLUDING 2.0 INCH LENGTH	+1/3 TURN BEYOND SNUG TIGHT
5/8"	BOLTS UP TO AND INCLUDING 2.5 INCH LENGTH	+1/3 TURN BEYOND SNUG TIGHT
3/4"	BOLTS UP TO AND INCLUDING 3.0 INCH LENGTH	+1/3 TURN BEYOND SNUG TIGHT
7/8"	BOLTS UP TO AND INCLUDING 3.5 INCH LENGTH	+1/3 TURN BEYOND SNUG TIGHT
1"	BOLTS UP TO AND INCLUDING 4.0 INCH LENGTH	+1/3 TURN BEYOND SNUG TIGHT
1-1/8"	BOLTS UP TO AND INCLUDING 4.5 INCH LENGTH	+1/3 TURN BEYOND SNUG TIGHT
1-1/4"	BOLTS UP TO AND INCLUDING 5.0 INCH LENGTH	+1/3 TURN BEYOND SNUG TIGHT
1-3/8"	BOLTS UP TO AND INCLUDING 5.5 INCH LENGTH	+1/3 TURN BEYOND SNUG TIGHT
1-1/2"	BOLTS UP TO AND INCLUDING 6.0 INCH LENGTH	+1/3 TURN BEYOND SNUG TIGHT

DOLT LENGTUS OVER FOUR DIAMETERS BUT NOT EXCEEDING FIGHT DIAMETERS

BOLI	LENGTHS OVER FOUR DIAMETERS B	UI NOT EXCEEDING EIGHT DIAMETERS
1/2"	BOLTS 2.25 TO 4.0 INCH LENGTH	+1/2 TURN BEYOND SNUG TIGHT
5/8"	BOLTS 2.75 TO 5.0 INCH LENGTH	+1/2 TURN BEYOND SNUG TIGHT
. 3/4"	BOLTS 3.25 TO 6.0 INCH LENGTH	+1/2 TURN BEYOND SNUG TIGHT
7/8"	BOLTS 3.75 TO 7.0 INCH LENGTH	+1/2 TURN BEYOND SNUG TIGHT
1"	BOLTS 4.25 TO 8.0 INCH LENGTH	+1/2 TURN BEYOND SNUG TIGHT
1-1/8"	BOLTS 4.75 TO 9.0 INCH LENGTH	+1/2 TURN BEYOND SNUG TIGHT
1-1/4"	BOLTS 5.25 TO 10.0 INCH LENGTH	+1/2 TURN BEYOND SNUG TIGHT
1-3/8"	BOLTS 5.75 TO 11.0 INCH LENGTH	+1/2 TURN BEYOND SNUG TIGHT
1-1/2"	BOLTS 6.25 TO 12.0 INCH LENGTH	+1/2 TURN BEYOND SNUG TIGHT

3. SPLICE BOLTS SUBJECT TO DIRECT TENSION SHALL BE INSTALLED AND TIGHTENED
AS PER SECTION 8.2.1 OF THE AISC "SPECIFICATION FOR STRUCTURAL JOINTS USING
A325 OR A490 BOLTS", LOCATED IN THE AISC MANUAL OF STEEL CONSTRUCTION. THE
INSTALLATION PROCEDURE IS PARAPHRASED AS FOLLOWS:

FASTENERS SHALL BE INSTALLED IN PROPERLY ALIGNED HOLES AND TIGHTENED BY ONE OF THE METHODS DESCRIBED IN SUBSECTION 8.2.1 THROUGH 8.2.4

8.2.1 TURN-OF-NUT PRETENSIONING

BOLTS SHALL BE INSTALLED IN ALL HOLES OF THE CONNECTION AND BROUGHT TO A SNUG TIGHT CONDITION AS DEFINED IN SECTION 8.1, UNTIL ALL THE BOLTS ARE SIMULTANEOUSLY SNUG TIGHT AND THE CONNECTION IS FULLY COMPACTED. FOLLOWING THIS INITIAL OPERATION ALL BOLTS IN THE CONNECTION SHALL BE TIGHTENED FURTHER BY THE APPLICABLE AMOUNT OF ROTATION SPECIFIED ABOVE. DURING THE TIGHTENING OF THE PART NOT TURNED BY THE WRENCH. TIGHTENING SHALL PROGRESS SYSTEMATICALLY.

 ALL OTHER BOLTED CONNECTIONS SHALL BE BROUGHT TO A SNUG TIGHT CONDITION AS DEFINED IN SECTION 8.1 OF THE SPECIFICATION.

ALL BOLT HOLES SHALL BE ALIGNED TO PERMIT INSERTION OF THE BOLTS WITHOUT UNDUE DAMAGE TO THE THREADS. BOLTS SHALL BE PLACED IN ALL HOLES WITH WASHERS POSITIONED AS REQUIRED AND NUTS THREADED TO COMPLETE THE ASSEMBLY. COMPACTING THE JOINT TO THE SNUG-TIGHT CONDITION SHALL PROGRESS SYSTEMATICALLY FROM THE MOST RIGID PART OF THE JOINT. THE SNUG-TIGHTENED CONDITION IS THE TIGHTNESS THAT IS ATTAINED WITH A FEW IMPACTS OF AN IMPACT WRENCH OR THE FULL EFFORT OF AN IRONWORKER USING AN ORDINARY SPUD WRENCH TO BRING THE CONNECTED PLIES INTO FIRM CONTACT.

PAINT

 AS REQUIRED, CLEAN AND PAINT PROPOSED STEEL ACCORDING TO FAA ADVISORY CIRCULAR AC 70/7460-1K.

APPLICABLE CODES AND STANDARDS

- ANSI/TIA: STRUCTURAL STANDARDS FOR STEEL ANTENNA TOWERS AND ANTENNA SUPPORTING STRUCTURES, 222-G EDITION.
- 2003 INTERNATIONAL BUILDING CODE WITH 2005 CONNECTICUT SUPPLEMENTS AND 2009 CONNECTICUT AMENDMENTS.
- 3. ACI 318: AMERICAN CONCRETE INSTITUTE, BUILDING CODE REQUIREMENTS FOR STRUCTURAL CONCRETE, 318-02.
- CRSI: CONCRETE REINFORCING STEEL INSTITUTE, MANUAL OF STANDARD PRACTICE, LATEST EDITION.
- AISC: AMERICAN INSTITUTE OF STEEL CONSTRUCTION, MANUAL OF STEEL CONSTRUCTION, LATEST EDITION.
- AWS: AMERICAN WELDING SOCIETY D1.1, STRUCTURAL WELDING CODE, LATEST EDITION.

SPECIAL INSPECTION

- A QUALIFIED INDEPENDENT TESTING LABORATORY, EMPLOYED BY THE OWNER, SHALL PERFORM INSPECTION AND TESTING IN ACCORDANCE WITH IBC 2003, SECTION 1704 AS REQUIRED BY PROJECT SPECIFICATIONS FOR THE FOLLOWING CONSTRUCTION WORK:
 - a) STRUCTURAL WELDING (CONTINUOUS INSPECTION OF FIELD WELD ONLY)
 - b) HIGH STRENGTH BOLTS (PERIODIC INSPECTION OF A325 EXTENSION FLANGE BOLTS TO BE TIGHTENED PER "TURN-OF-THE-NUT" METHOD)
- THE INSPECTION AGENCY SHALL SUBMIT INSPECTION AND TEST REPORTS TO THE BUILDING DEPARTMENT, THE ENGINEER OF RECORD, AND THE OWNER IN ACCORDANCE WITH IBC 2003, SECTION 1704, UNLESS THE FABRICATOR IS APPROVED BY THE BUILDING OFFICIAL TO PERFORM SUCH WORK WITHOUT THE SPECIAL INSPECTIONS.



AMERICAN TOWER®

ATC TOWER SERVICES, INC.

3500 REGENCY PARKWAY SUITE 100 CARY, NC 27518 PHONE: (919) 468-0112 FAX: (919) 466-5040

THESE DRAWINGS AND/OR THE ACCOMPANYING SPECIFICATION AS INSTRUMENTS OR SERVICE ARE THE EXCLUSIVE PROPERTY OF AMERICAN TOWERS LLC. THEIR USE AND PUBLICATION SHALL BE RESTRICTED TO THE ORIGINAL STIE FOR WHICH THEY ARE PREPARED. ANY USE OR DISCLOSURE OTHER THAN THAT WHICH RELATES TO AMERICAN TOWERS LLC OR THE SPECIFIED CARRIER IS STRICTLY PROBIBITIED. THILE TO THESE DOCUMENTS SHALL REMAIN THE PROPERTY OF AMERICAN TOWERS LLC WHETHER OR NOT THE PROJECT IS EXECUTED. NEITHER THE ARCHITECT NOR THE ENGINEER WILL BE PROVIDING ON-SITE CONSTRUCTION REVIEW OF THIS PROJECT. CONTRACTORS, MUST VERIFY ALL DIMENSIONS AND ADMSE AMERICAN TOWERS LLC OF ANY DISCREPANCIES. ANY PRIOR ISSUANCE OF THIS DRAWING IS SUPERSOED BY THE LATEST VERSION ON FILE WITH AMERICAN

01/19/15
-

ATC SITE NUMBER:


302482

ATC SITE NAME:

NORTH HAVEN CT 1

CONNECTICUT

SITE ADDRESS: 15 DEWIGHT STREET NORTH HAVEN, CT 06473



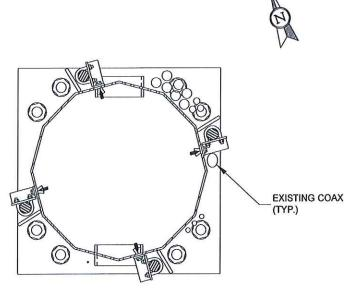
DRAWN BY:	JLB	
APPROVED BY:	SAW	
DATE DRAWN:	01/19/15	
ATC JOB NO:	60261734	
SHEET TITLE:		

IBC GENERAL NOTES

SHEET NUMBER

IGN

0



COAX DISTRIBUTION EXTERIOR ONLY



- PROPOSED AT&T MOBILITY COAX TO BE INSTALLED INSIDE MONOPOLE.
- 2. CONTACT AMERICAN TOWER FIELD OPERATIONS WHEN EXISTING EQUIPMENT INTERFERES WITH INSTALLATION OF MODIFICATIONS. ONCE APPROVED, EXISTING EQUIPMENT MAY BE TEMPORARILY MOVED DURING INSTALLATION & REINSTALLED TO THE ORIGINAL HEIGHT & LOCATION BY CONTRACTOR POST COMPLETION OF MODIFICATIONS.



AMERICAN TOWER®

ATC TOWER SERVICES, INC.

3500 REGENCY PARKWAY SUITE 100 CARY, NC 27518 PHONE: (919) 468-0112 FAX: (919) 466-5040

THESE DRAWINGS AND/OR THE ACCOMPANYING SPECIFICATION AS INSTRUMENTS OR SERVICE ARE THE EXCLUSIVE PROPERTY OF AMERICAN TOWERS LLC. THEIR EXECUSIVE PROPERTY OF AMERICAN TOWERS LLC. THEIR COST, AND THE ORIGINAL SITE FOR WHICH THEY ARE PREPARED. ANY USE OR DISCLOSURE OTHER THAN THAT WHICH RELATES TO AMERICAN TOWERS LLC OR THE SPECIFIED CARRIER IS STRICTLY PROHIBITED. THE THAN THAT WHICH RELATES STRICTLY PROHIBITED. THE TO THESE DOCUMENTS SHALL REAMAN THE PROPERTY OF AMERICAN TOWERS LLC WHETHER OR NOT THE PROPECT IS EXECUTED. NETHER THE ARCHITECT NOR THE EMBINEER WILL BE PROVIDING ON-SITE CONSTRUCTION REVIEW OF THIS PROJECT. CONTRACTORS) MUST VERIFY ALL DIMENSIONS AND ADVISE AMERICAN TOWERS LLC OF ANY DISCREPANCIES. ANY PRIOR ISSUANCE OF THIS DRAWING IS SUPERSEDED BY THE LATEST VERSION ON FILE WITH AMERICAN TOWERS LLC.

REV.	DESCRIPTION	BY	DATE
\triangle_{-}	FIRST ISSUE	JLB_	01/19/15
\triangle_{-}			
Δ_{-}			
\triangle_{-}			
\wedge			

ATC SITE NUMBER:

302482

ATC SITE NAME:

NORTH HAVEN CT 1

CONNECTICUT

SITE ADDRESS:

15 DEWIGHT STREET NORTH HAVEN, CT 06473

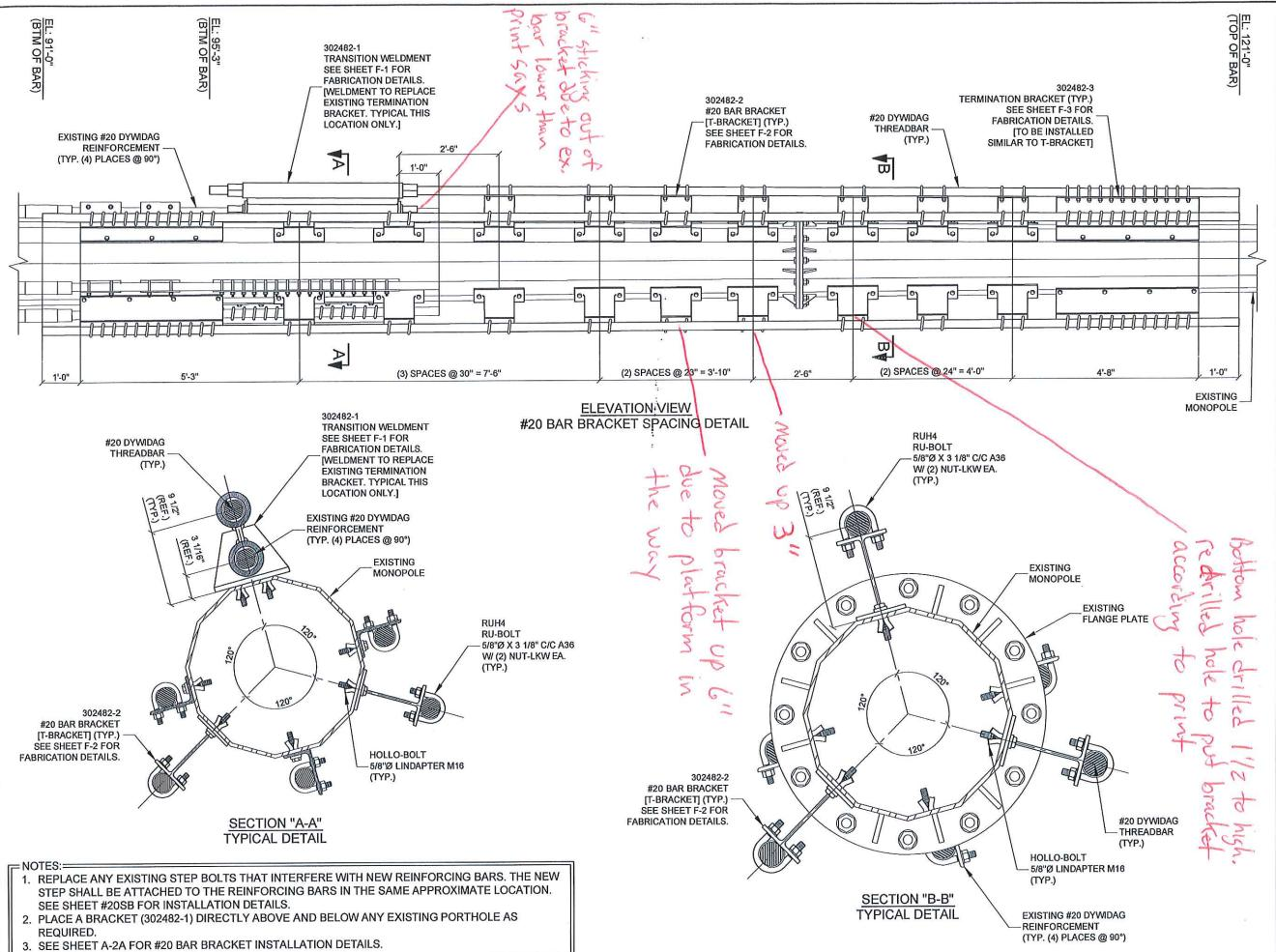


JLB	
SAW	
01/19/15	
60261734	
	34 W 01/19/15

MODIFICATION PROFILE

SHEET NUMBER:

A-1





AMERICAN TOWER ATC TOWER SERVICES, INC.

3500 REGENCY PARKWAY SUITE 100 CARY, NC 27518 PHONE: (919) 468-0112 FAX: (919) 466-5040

THESE DRAWINGS AND/OR THE ACCOMPANYING SPECIFICATION AS INSTRUMENTS OR SERVICE ARE THE EXCLUSIVE PROPERTY OF AMERICAN TOWERS LLC. THEIR USE AND PUBLICATION SHALL BE RESTRICTED TO THE ORIGINAL SITE FOR WHICH THEY ARE PREPARED. ANY USE OR DISCLOSURE OTHER THAN THAT WHICH RELATES TO AMERICAN TOWERS LLC OR THE SPECIFIED CARRIER IS STRICTLY PROHIBITED. THE ST. STRICTLY PROHIBITED. THE SEE DOCUMENTS SHALL REMAIN THE PROPERTY OF AMERICAN TOWERS LLC WHETHER OR NOT THE PROJECT IS EXECUTED. NEITHER THE ARCHITECT NOR THE ENGINEER WILL BE PROVIDING ON—SITE CONSTRUCTION REVIEW OF THIS PROJECT. CONTRACTOR(S) MUST VERIFY ALL DIMENSIONS AND ADVISE AMERICAN TOWERS LLC OF ANY DISCREPANCIES. ANY PRIOR ISSUANCE OF THIS DRAWING IS SUPERSEDED BY THE LATEST VERSION ON FILE WITH AMERICAN TOWERS LLC.

REV.	DESCRIPTION	BY	DATE
<u>_</u>	FIRST ISSUE	JLB_	01/19/15
\triangle _			
\triangle _	•		
\triangle _			
\triangle_{-}			

ATC SITE NUMBER:

302482

ATC SITE NAME:

NORTH HAVEN CT 1

CONNECTICUT

SITE ADDRESS:

15 DEWIGHT STREET NORTH HAVEN, CT 06473



DRAWN BY:	JLB
APPROVED BY:	54~
DATE DRAWN:	01/19/15
ATC JOB NO:	60261734
SHEET TITLE:	

REINFORCEMENT INSTALLATION DETAILS

SHEET NUMBER:

A-2

0

PLAN VIEW #20 BAR BRACKET ORIENTATION [W5X19 T-BRACKET] ELEVATION VIEW #20 BAR BRACKET ORIENTATION [W5X19 T-BRACKET]



ATC TOWER SERVICES, INC.


3500 REGENCY PARKWAY SUITE 100 CARY, NC 27518 PHONE: (919) 468-0112 FAX: (919) 466-5040

THESE DRAWINGS AND/OR THE ACCOMPANYING SPECIFICATION AS INSTRUMENTS OR SERVICE ARE THE EXCLUSIVE PROPERTY OF AMERICAN TOWERS LLC. THEIR USE AND PUBLICATION SHALL BE RESTRICTED TO THE ORIGINAL SHE FOR WHICH THEY ARE PREPARED. ANY USE OR DISCLOSURE OTHER THAN THAT WHICH RELATES TO AMERICAN TOWERS LLC OR THE SPECIFIED CARRIER IS STRICTLY PROHIBITED. THILE TO THESE DOCUMENTS SHALL REAMN THE PROPERTY OF AMERICAN TOWERS LLC WHETHER OR NOT THE PROPERTY OF AMERICAN TOWERS LLC WHETHER OR NOT THE PROPECT IS EXECUTED. NEITHER THE ARCHITECT NOR THE EMGINEER WILL BE PROJECT. CONTRACTOR(S) MUST VERIFY ALL DIMENSIONS AND ADVISE AMERICAN TOWERS LLC OF ANY DISCREPANCIES. ANY PRIOR ISSUANCE OF THIS DRAWING IS SUPERSEDED BY THE LATEST VERSION ON FILE WITH AMERICAN TOWERS LLC.

REV.	DESCRIPTION	BY	DATE
<u> </u>	FIRST ISSUE	JLB_	01/19/15
<u> </u>			
$ \Delta_{-}$			
\triangle			
$ \triangle_{-}$			
	ATO OUT AND	ADED.	
	ATC SITE NUM		
	302482	2	

ATÉ SITE NAME:
NORTH HAVEN CT 1
CONNECTICUT

SITE ADDRESS: 15 DEWIGHT STREET NORTH HAVEN, CT 06473



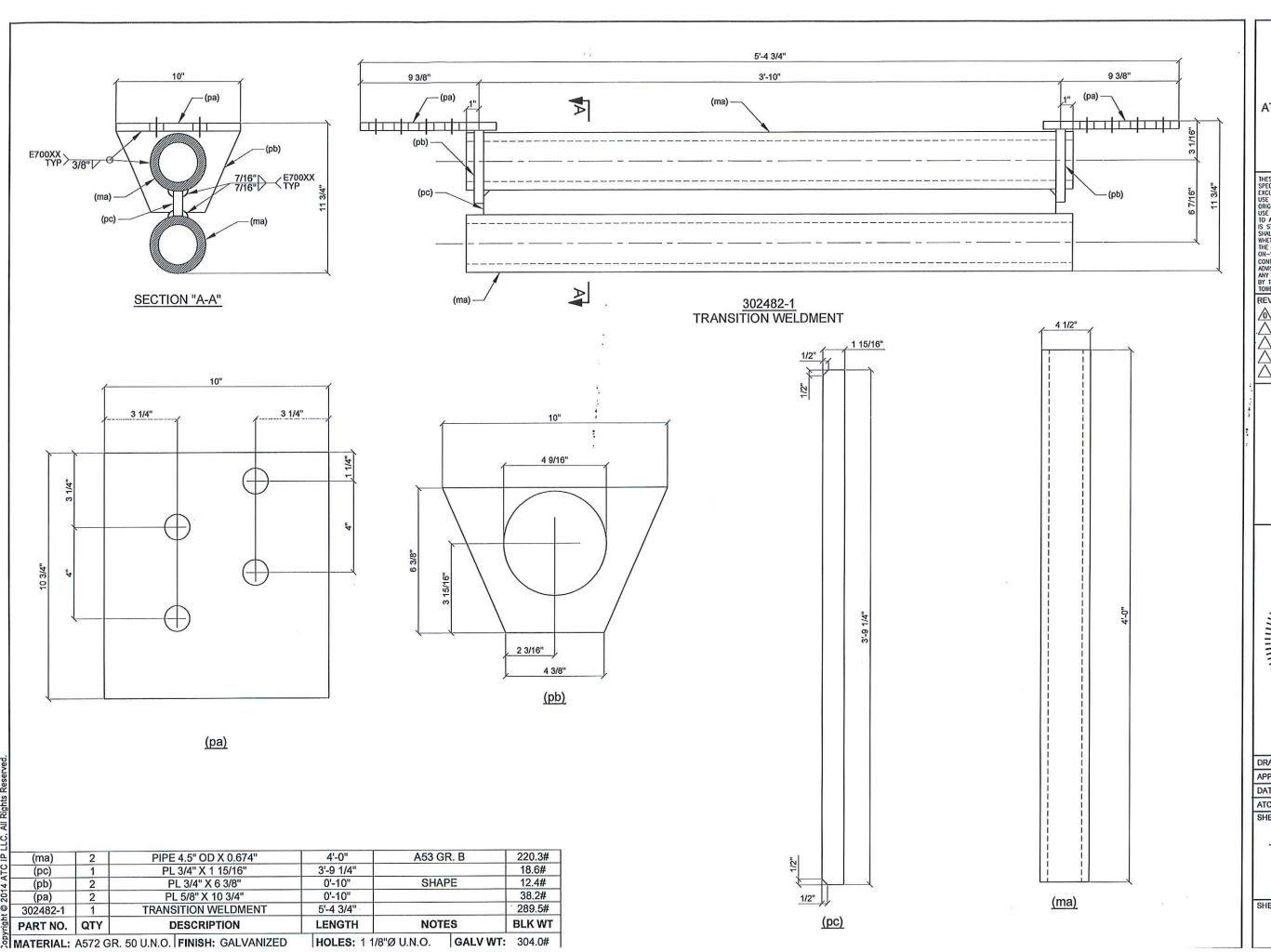
DRAWN BY:	JLB
APPROVED BY:	SAW
DATE DRAWN:	01/19/15
ATC JOB NO:	60261734

REINFORCEMENT INSTALLATION DETAILS (CONT'D)

SHEET NUMBER:

A-2A

0





AMERICAN TOWER®
ATC TOWER SERVICES, INC.

3500 REGENCY PARKWAY SUITE 100 CARY, NC 27518 PHONE: (919) 468-0112 FAX: (919) 466-5040

THESE DRAWINGS AND/OR THE ACCOMPANYING SPECIFICATION AS INSTRUMENTS OR SERVICE ARE THE EXCLUSIVE PROPERTY OF AMERICAN TOWERS LLC. THEIR LISE AND PUBLICATION SHALL BE RESTRICTED TO THE ORIGINAL SITE FOR WHICH THEY ARE PREPARED. MAY USE OR DISCLOSURE OTHER THAN THAT WHICH RELATES TO AMERICAN TOWERS LLC OR THE SPECIFIED CARRIER IS STRICTLY PROHIBITED. THE THAN THAT WHICH RELATES TO AMERICAN TOWERS LLC OR THE SPECIFIED CARRIER IS STRICTLY PROHIBITED. THE TO THESE DOCUMENTS SHALL REMAIN THE PROPERTY OF AMERICAN TOWERS LLC WHETHER OR NOT THE PROPERTY OF AMERICAN TOWERS LLC ONTRACTORS) MUST VERIFY ALL DIMENSIONS AND ADVISE AMERICAN TOWERS LLC OF ANY DISCREPANCIES. ANY PRIOR SSUANCE OF THIS DRAWING IS SUPPERSIDED BY THE LATEST VERSION ON FILE WITH AMERICAN TOWERS LLC.

REV. DESCRIPTION BY DATE

	REV.	DESCRIPTION	BY	DATE
П	▲_	FIRST ISSUE	JLB	01/19/15
П	. <u> </u>			
	À_			
9	\triangle			
4	\triangle_{-}			

ATC SITE NUMBER: 302482


ATC SITE NAME:

NORTH HAVEN CT 1

CONNECTICUT

SITE ADDRESS:

15 DEWIGHT STREET NORTH HAVEN, CT 06473



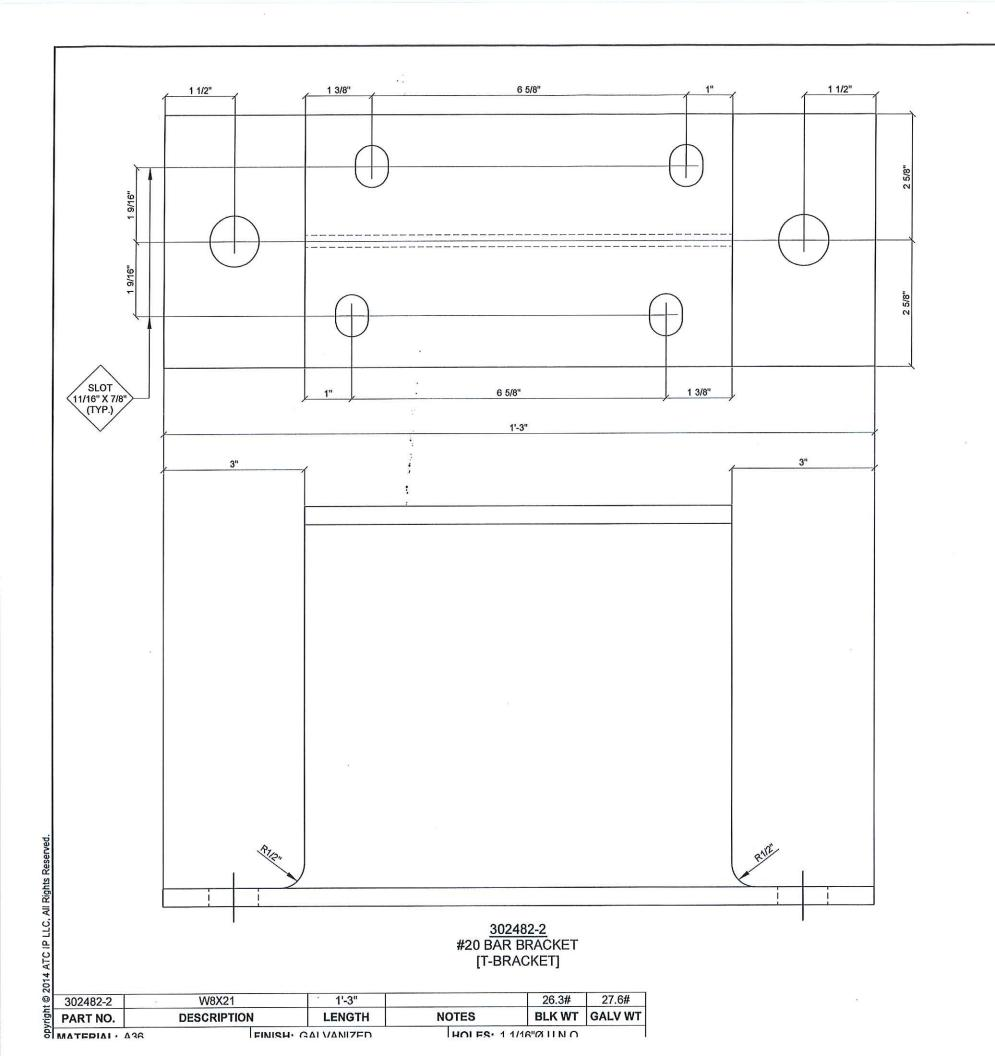
DRAWN BY:	JLB
APPROVED BY:	SAW
DATE DRAWN:	01/19/15
ATC JOB NO:	60261734

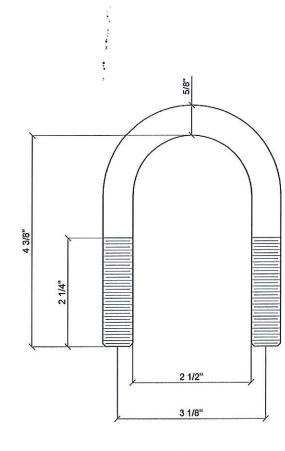
TRANSITION WELDMENT FABRICATION DETAILS

SHEET NUMBER:

1 REV.#

Ü





RU-BOLT 5/8"Ø X 3 1/8" C/C



AMERICAN TOWER®

ATC TOWER SERVICES, INC.

3500 REGENCY PARKWAY SUITE 100 CARY, NC 27518 PHONE: (919) 468-0112 FAX: (919) 466-5040

THESE DRAWINGS AND/OR THE ACCOMPANYING SPECIFICATION AS INSTRUMENTS OR SERVICE ARE THE EXCLUSIVE PROPERTY OF AMERICAN TOWERS LLC. THEIR USE AND PUBLICATION SHALL BE RESTRICTED TO THE ORIGINAL SITE FOR WHICH THEY ARE PREPARED. ANY USE OR DISCLOSURE OTHER THAN THAT WHICH RELATES TO AMERICAN TOWERS LLC OR THE SPECIFIED CARRIER IS STRICTLY PROHIBITED. THE TO THESE DOCUMENTS SHALL REAMN THE PROPERTY OF AMERICAN TOWERS LLC WHETHER OR NOT THE PROPERTY OF AMERICAN TOWERS LLC WHETHER OR NOT THE PROPECT IS EXECUTED. NETHER THE ARCHITECT NOR THE EMBINEER WILL BE PROVIDING ON-SITE CONSTRUCTION REVIEW OF THIS PROJECT. CONTRACTORS) MUST VERIFY ALL DIMENSIONS AND ADVISE AMERICAN TOWERS LLC OF ANY DISCREPANCIES. ANY PRIOR ISSUANCE OF THIS DRAWING IS SUPERSEDED BY THE LATEST VERSION ON FILE WITH AMERICAN TOWERS LLC.

DESCRIPTION	BY	DATE
FIRST ISSUE	JLB_	01/19/15
	0.000,000,000,000,000,000	

ATC SITE NUMBER:


302482

ATC SITE NAME:

NORTH HAVEN CT 1
CONNECTICUT

SITE ADDRESS:

SITE ADDRESS: 15 DEWIGHT STREET NORTH HAVEN, CT 06473



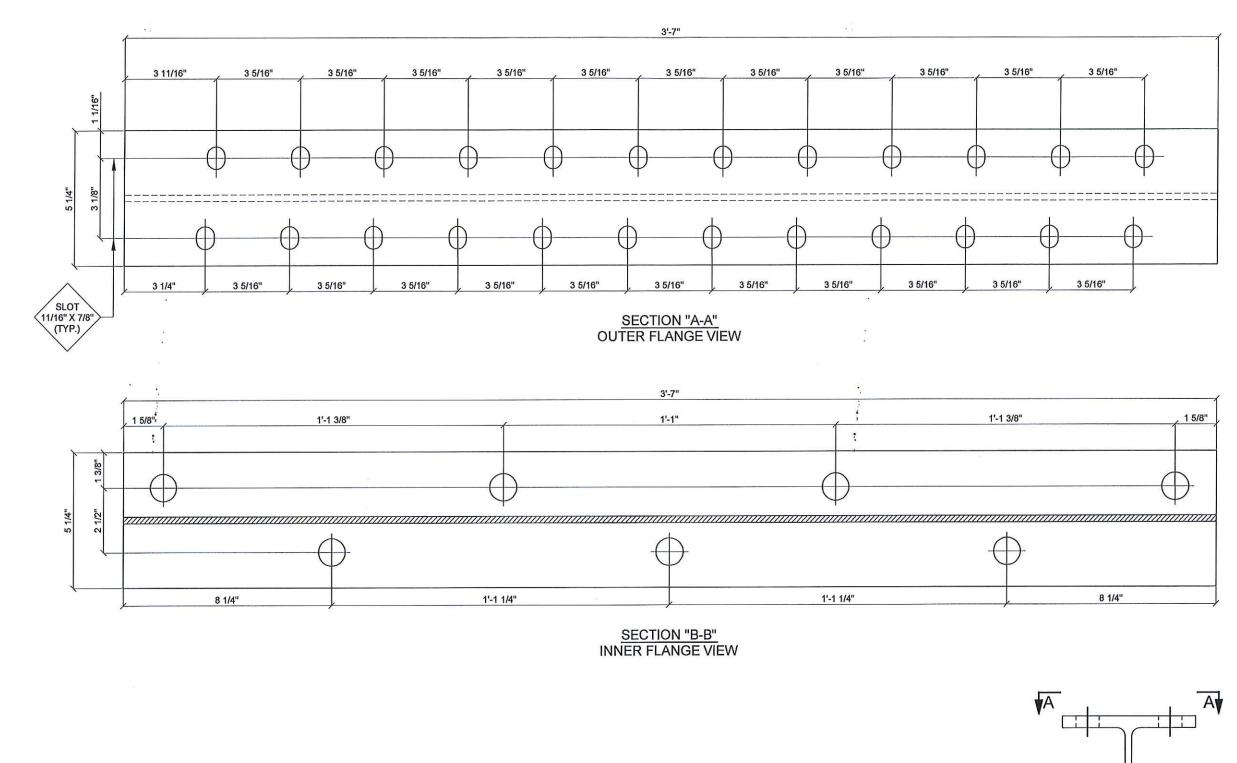
DRAWN BY:	JLB
APPROVED BY:	SAW
DATE DRAWN:	01/19/15
ATC JOB NO:	60261734
SHEET TITLE:	

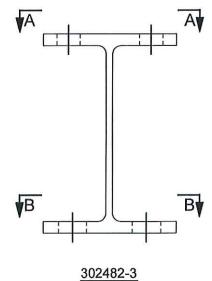
#20 BAR BRACKET

[W8X21 T-BRACKET]

SHEET NUMBER:

F-2





W8X21 3'-7" 75.3# 79.0# 302482-3 **GALV WT** DESCRIPTION **BLK WT** PART NO. LENGTH NOTES S MATERIAL . ASS HOI ES: 1 1/16" A II NO EINIGH. CALVANIZED



AMERICAN TOWER®

ATC TOWER SERVICES, INC.

3500 REGENCY PARKWAY SUITE 100 CARY, NC 27518 PHONE: (919) 468-0112 FAX: (919) 466-5040

THESE DRAWINGS AND/OR THE ACCOMPANYING SPECIFICATION AS INSTRUMENTS OR SERVICE ARE THE EXCLUSIVE PROPERTY OF AVERICAN TOWERS LLC. THEIR EXECUSIVE PROPERTY OF AVERICAN TOWERS LLC. THEIR CISCONDINATION SHALL BE RESTRICTED TO THE ORIGINAL SITE FOR WHICH THEY ARE PREPARED. ANY USE OR DISCLOSURE OTHER THAN THAT WHICH PELLIES TO AMERICAN TOWERS LLC OR THE SPECIFIED CARRIER IS STRICTLY PROHIBITED. THE TO THESE DOCUMENTS SHALL REMAIN THE PROPERTY OF AMERICAN TOWERS LLC WHETHER OR NOT THE PROJECT IS EXECUTED. NEITHER THE ARCHITECT INOR THE EMOINEER WILL BE PROVIDING ON—SITE CONSTRUCTION REVIEW OF THIS PROJECT. CONTRACTOR(S) MUST VERIFY ALL DIMENSIONS AND ADVISE AMERICAN TOWERS LLC OF ANY DISCREPANCIES. ANY PRIOR ISSUANCE OF THIS DRAWING IS SUPPERSEDED BY THE LATEST VERSION ON FILE WITH AMERICAN TOWERS LLC.

REV.	DESCRIPTION	BY	DATE
▲_	FIRST ISSUE	JLB	01/19/15
\triangle _			
\triangle _			
\triangle _			
\triangle_{-}			

ATC SITE NUMBER: 302482

ATC SITE NAME:

NORTH HAVEN CT 1 CONNECTICUT

SITE ADDRESS:

15 DEWIGHT STREET NORTH HAVEN, CT 06473

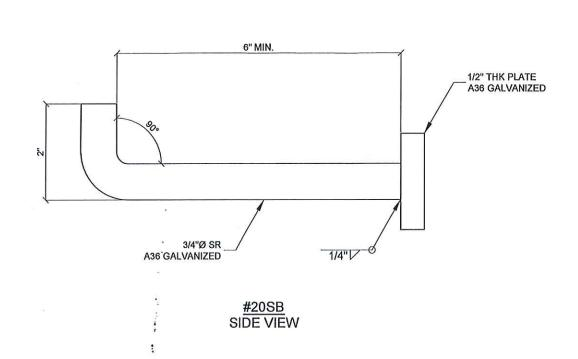


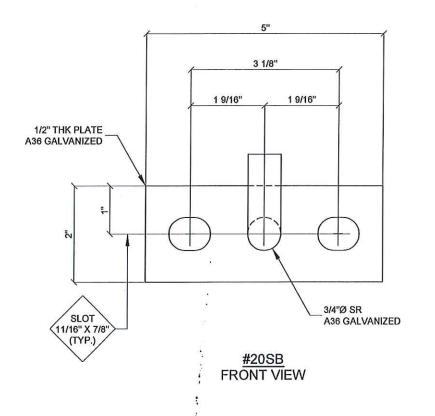
DRAWN BY:	JLB
APPROVED BY:	SAW
DATE DRAWN:	01/19/15
ATC JOB NO:	60261734
SHEET TITLE:	

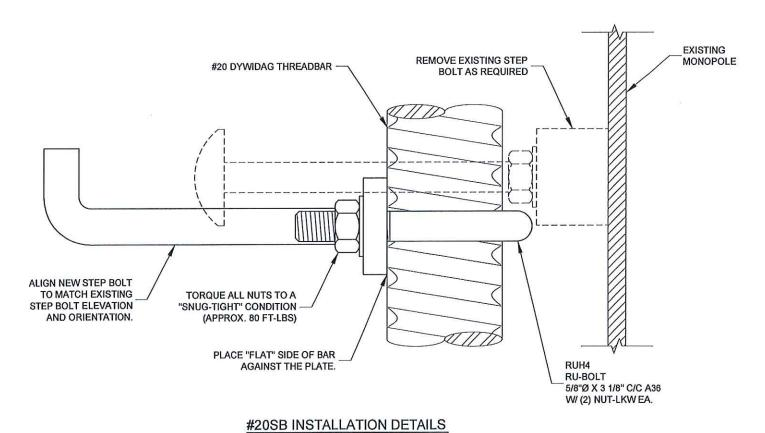
TERMINATION BRACKET FABRICATION DETAILS

REV.#

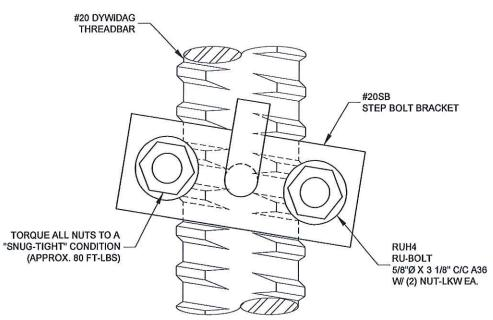
SHEET NUMBER:







SIDE VIEW



#20SB INSTALLATION DETAILS FRONT VIEW



AMERICAN TOWER®

ATC TOWER SERVICES, INC.

3500 REGENCY PARKWAY SUITE 100 CARY, NC 27518 PHONE: (919) 468-0112 FAX: (919) 466-5040

THESE DRAWINGS AND/OR THE ACCOMPANYING SPECIFICATION AS INSTRUMENTS OR SERVICE ARE THE EXCLUSIVE PROPERTY OF AMERICAN TOWERS LLC. THEIR LISE AND PUBLICATION SHALL BE RESTRICTED TO THE ORIGINAL SITE FOR WHICH THEY ARE PREPARED. ANY USE OR DISCLOSURE OTHER THAN THAT WHICH RELATES TO AMERICAN TOWERS LLC OR THE SPECIFIED CARRIER IS STRICTLY PROHIBITED. THE 10 THESE DOCUMENTS SHALL REAMN THE PROPERTY OF AMERICAN TOWERS LLC WHETHER OR NOT THE PROPERTY OF AMERICAN TOWERS LLC WHETHER OR NOT THE PROPECT IS EXECUTED. NEITHER THE ARCHITECT NOR THE ENGINEER WILL BE PROVIDING ON-SITE CONSTRUCTION REVIEW OF THIS PROJECT. CONTRACTOR(S) MUST VERIFY ALL DIMENSIONS AND ADVISE AMERICAN TOWERS LLC OF ANY DISCREPANCIES. ANY PRIOR ISSUANCE OF THIS DRAWING IS SUPPERSEDED BY THE LATEST VERSION ON FILE WITH AMERICAN TOWERS LLC.

REV.	DESCRIPTION	BY	DATE
▲_	FIRST ISSUE	JLB	01/19/15
\triangle _			
\triangle _			
\triangle _			
\triangle_{-}			

ATC SITE NUMBER:

302482

ATC SITE NAME:

NORTH HAVEN CT 1
CONNECTICUT

SITE ADDRESS:

15 DEWIGHT STREET NORTH HAVEN, CT 06473



DRAWN BY:	JLB
APPROVED BY:	SAW
DATE DRAWN:	01/19/15
ATC JOB NO:	60261734
SHEET TITLE:	

#20 STEP BOLT BRACKET FABRICATION AND INSTALLATION DETAILS

SHEET NUMBER:

REV.#

#20SB