

## The Connecticut Bumble Bee Guide

Written by: Tracy Zarrillo

The Connecticut Agricultural Experiment Station

Department of Entomology 123 Huntington Street

P.O. Box 1106

New Haven, CT 06504

203-974-8470

Tracy.Zarrillo@ct.gov

Please report sightings of rare and state-listed species to the author (<u>Tracy.Zarrillo@ct.gov</u>) and the Connecticut Department of Energy and Environmental Protection: Laura Saucier (<u>Laura.Saucier@ct.gov</u>) and Karen Zyko (<u>Karen.Zyko@ct.gov</u>)

What to do if you think you see a rare or state-listed bumble bee:

- Take photos! Ideally, it would be great to have three photos one looking down on the bee (dorsal), one from the side (lateral), and one frontal to capture the face. Take as many photos as possible (easiest to do while the bee is gathering pollen or taking a sip of nectar). Crop photo as needed.
- Upload your photos to i-Naturalist <a href="https://www.inaturalist.org/">https://www.inaturalist.org/</a>
   Experts across the globe will help identify the bumble bee for you.
- If you observe a federal/state-listed or rare bumble bee (see Table 1), and the ID is confirmed, please report the details to CT-DEEP using this form

https://portal.ct.gov/DEEP/Endangered-Species/Contributing-Data

Pollinators play a critical role in natural and agricultural ecosystems, both for the reproduction of native plants and for crop production. Bees are the most important pollinators of many crops and a broad range of other flowering plants.

The decline of several species of wild bumble bees in the United States, Canada, Europe, South America, and China is well documented and cause for concern. Pathogens, parasites, disease and pesticides play a role in bumble bee decline, and there is evidence to support the theory that pathogen spillover from commercially raised bumble bees has caused the decline of four sister species of *Bombus* in the same subgenus. Two of those species, the rusty-patched bumble bee (*Bombus affinis*) and yellow-banded bumble bee (*Bombus terricola*), used to be common in Connecticut. Today *Bombus affinis* is listed as a species of special concern (likely extirpated) in our state, and *Bombus terricola* is listed as threatened. Their social parasite, *Bombus ashtoni*, is also listed as being a species of special concern (likely extirpated).

There have been 16 species of *Bombus* recorded in Connecticut since the early 1900's. The table on the following page shows the scientific and common name of each species, as well as their lifestyle and habitat preference, status in Connecticut, and first and last year detected in the state up until 2023. The rest of this document gives some background information about life style, floral preferences, basic anatomy, and ways to differentiate these species in the field and under a dissecting scope.



Bombus griseocollis female



Bombus griseocollis male

Table 1: Bumble Bee Species in Connecticut

	Common	First and Last			Nest/Habitat Preference
Species	Name	Year Detected	Status in Connecticut	Lifestyle	(Williams et. al 2014)
Bombus affinis	Rusty-Patched		Federally endangered,		Underground; close to or within woodlands,
Cresson, 1863	Bumble Bee	1904 - 1997	State listed as Special Concern	Social	urban parks and gardens
Bombus ashtoni	Ashton's Cuckoo-		State listed as Special		
(Cresson, 1864)	Bumble Bee	1905 - 1992	Concern	Parasite	Parasitizes nests of <i>B. affinis</i> and <i>B. terricola</i>
Bombus auricomus	Black-and-gold				Small colonies, above ground; open
(Robertson, 1903)	Bumble Bee	1905 - 2021	Rare, 6 records	Social	farmland and fields, pollinator gardens
Bombus bimaculatus	Two-spotted				Underground mostly; close to or within
Cresson, 1863	Bumble Bee	1863 - 2023	Common	Social	wooded areas, urban parks and gardens
Bombus borealis	Northern Amber				Underground; close to or within wooded
Kirby, 1837	Bumble Bee	1932 - 2010	Rare, 3 records	Social	areas
Bombus citrinus	Lemon Cuckoo-				Parasitizes nests of B. bimaculatus, B.
(Smith, 1854)	Bumble Bee	1904 - 2020	May be declining in CT	Parasite	impatiens, and B. vagans
Bombus flavidus					
appalachiensis	Fernald's Cuckoo-		Northern, rare but may be		Parasitizes nests of B. bimaculatus, B.
Lhomme and Hines, 2021	Bumble bee	1911 - 2023	increasing in CT	Parasite	impatiens, and B. vagans
Bombus fervidus	Golden Northern				Above ground; open grasslands, farmland,
(Fabricius, 1798)	Bumble Bee	1881 - 2023	Localized	Social	urban parks and gardens
Bombus griseocollis	Brown-belted				
(De Geer, 1773)	Bumble Bee	1910 - 2023	Common	Social	Underground; wide variety of habitats
Bombus impatiens	Common Eastern				
Cresson, 1863	Bumble Bee	1863 - 2023	Common, most abundant species	Social	Underground; wide variety of habitats
Bombus pensylvanicus	American				Mostly above ground; open farmland and
(De Geer, 1773)	Bumble Bee	1902 - 2006	Declining, historically common	Social	fields
Bombus perplexus	Perplexing				Underground; close to or within wooded
Cresson, 1863	Bumble Bee	1863 - 2023	Common	Social	areas, urban parks and gardens, wetlands
Bombus sandersoni	Sanderson's				
Franklin, 1913	Bumble Bee	1905 - 2023	Northern, localized	Social	Underground; in or near wooded areas
Bombus ternarius	Tricolored				Mostly underground; close to or within
Say, 1837	Bumble Bee	1914 - 2019	Northern, may be declining in CT	Social	woodlands, wetlands
Bombus terricola	Yellow-banded				Underground; close to or within woodlands
Kirby, 1837	Bumble Bee	1904 - 2023	State Listed as Threatened	Social	and wetlands
Bombus vagans	Mainland Half-				
Smith, 1854	black Bumble Bee	1904 - 2023	Common	Social	Mostly underground; wide variety of habitats

### **General Information**

Most bumble bees are social and live in colonies, but they have a very different life cycle than honey bees. A bumble bee colony only persists for a single season. In the spring as the weather warms, a queen bumble bee will come out of hibernation and begin to look for a suitable place to settle down and form a nest. The exact preferences for what makes a nest site suitable is not known, but we do know that certain species prefer different habitats, and have preferences to nest either above or below ground. After a gueen chooses a nest location, she begins the journey of colony formation. In the beginning, she alone must forage for sustenance and take care of all nest duties. This is a crucial period in colony success, and springtime forage availability is a limiting factor, as well as exposure to pesticides. Some important early season plants for gueen bumble bees are listed in Table 2. The gueen collects pollen and nectar from these plants, and brings them back to her nest to deposit inside the waxy brood cells that she has made. After the cells contain enough provisions, she begins to lay eggs on the food stores inside the brood cells. These first workers hatch in four to five weeks, and so begins the development of the colony. As the colony grows, the sister workers take over the task of pollen and nectar collecting, nest guarding and nest cleaning. Bumble bee workers have a preference for certain flowers, depending on their tongue length. Flowers for worker bees are listed in Table 3. At the end of the colony life cycle, males and new queens are produced. They mate, and the cycle continues, with the males eventually dying, and the new queens finding a quiet place to hibernate in the ground until the following spring.

But, not all bumble bees live like this! Did you know that a few species of bumble bees are social parasites of other bumble bee species? It is not surprising to see the decline of a parasitic bumble bee species parallel a decline in its host species, for instance *Bombus ashtoni* is a social parasite of *Bombus affinis* and *Bombus terricola*. Parasitic bumble bees, also called cuckoo bumble bees, move into an established nest and kill the queen of its host species. She also kills many of the larvae of the host species, and lays her own eggs in the nest. Host workers are fooled by chemical pheromones and feed the larvae of the parasitic species. At the end of their colony life cycle, cuckoo males and females mate, and the females overwinter like other bumble bees.

### Table 2. Early Season Plants for Queen Bumble Bees – From Massachusetts

(Extracted from Couto. A. V. and A. L. Averill. A review on Bees, Northeast crops Edition)

- o Rhododenron (*Rhododendron* spp.)
- American pussy willow (Salix discolor)
- o Dogwood (Cornus spp.)
- American holly (*Ilex opaca*)
- o Black cherry (*Prunus serotina*)
- Winterberry (*Ilex verticillata*)
- o Black Willow (Salix nigra)
- o Beach plum (Prunus maritima)
- o Beard Tongue (*Penstemon* spp.)
- Southern arrowwood (Viburnum dentatum)
- Swamp rose (Rosa palustris)
- o Lowbush blueberry (Vaccinium angustifolium)
- o Wild lupine (Lupinus perennis)
- o Crab apple (*Malus* spp.)

#### **Table 3. Later Season Plants for Bumble Bee Workers**

(Extracted from Couto. A. V. and A. L. Averill. A review on Bees, Northeast crops Edition)

- Shrubby St. John's wort (Hypericum prolificum)
- White meadowsweet (Spiraea alba)
- o Threadleaf coreopsis (Coreopsis verticillata)
- o Mountain laurel (Kalmia latifolia)
- o Virginia rose (Rosa virginiana)
- Sweet pepperbush (Clethra alnifolia)
- o Evening primrose (Oenothera biennis)
- Wild hydrangea (Hydrangea arborescens)
- o Black-eyed Susan (Rudbeckia hirta)
- o Anise hyssop (Agastache foeniculum)
- Wild bergamot (Monarda fistulosa)
- o Gayfeather (Liatris spicata)
- Jewelweed (Impatiens capensis)
- Joe-Pveweed (Eutrochium purpureum)
- o Gray goldenrod (Solidago nemoralis)
- o Showy goldenrod (Solidago speciosa)
- Heath aster (Symphyotrichum ericoides)
- New England aster (Symphyotrichum novae-angliae)
- White clover (*Trifolium repens*)
- o Red clover (Trifolium pratense)

# GUIDE TO CT BUMBLE BEES: FEMALES, by Elaine Evans

This guide is only for females (12 antennal segments, 6 abdominal segments, most bumble bees, most have pollen baskets, no beards on their mandibles). First determine which yellow highlighted section your bee is in, then go through numbered characters to find a match. See if your bee matches the color patterns shown and the description in the text. Color patterns can vary. More detailed keys are available at discoverlife.org.

Join the search for bumble bees with www.bumbleebeewatch.org





### Yellow hairs between wings, 1st abdominal band yellow (may have black spot in center of thorax) 2.All other ab segments black 3. 2nd ab brownish centrally

2nd abdominal

yellow in middle

rusty brown in a

swooping shape.

band with

bordered by

Top of head

black.

Black on top of

yellow hairs on

5th ab. Smaller than vagans. Spot on thorax may or

may not be clear.

Distinct

head. Square

cheek. A few

1. Black on sides of 2nd ab, yellow or rusty in center



Bombus bimaculatus

two-spotted bumble bee

2nd abdominal band with yellow in middle, black on sides. Yellow often in a "W" shape. Top of





Bombus griseocollis brown-belted bumble bee

Bombus impatiens common eastern bumble bee

Light lemon yellow hairs on top of head and and on thorax.

Bombus affinis brown rusty patched bumble bee patch.

surrounded by yellow

Center spot on thorax with sometimes faint V shaped extension back from the middle. Queens do not have brownish central

# 4. 2nd ab entirely yellow and ab 3-6 black



Yellow on top of head. Slightly elongate space above mandible



Bombus sandersoni Sanderson's bumble bee

5. No obvious spot on thorax.



Variable color patterns. Often brown on sides of thorax.

Bombus perplexus confusing bumble bee

#### Bombus vagans half-black bumble bee

# Black stripe between wings

#### 1. Yellow on ab 1-4



Black on top and front of head. Sides of thorax vellow.

Bombus fervidus yellow bumble bee

### 2. Orange/red on ab 2-3



Bombus ternarius tricolored bumble bee

V shape extrending back from center stripe on thorax. Black hairs on face and top of

# Back half of thorax is predominantly black

### 1. Yellow on top of head



Bombus auricomus black and gold bumble bee

Often with yellow on rear sides of thorax and yellow on top of head. Long cheek.

### 2. Black on top of head



Usually black hairs on top of head. Long cheek.



Smaller and stouter than many other bumble bees. Fringe of vellow hairs near end of abdomen. Short cheek

Bombus terricola yellowbanded bumble bee Bombus pensylvanicus American bumble bee

# Much of abdomen lacking hair, no pollen baskets



Bombus citrinus lemon cuckoo bumble bee



Bombus ashtoni



Bombus flavidus Fernalde cuckoo bumble bee

# GUIDE TO CT BUMBLE BEES: MALES

This guide is only for **males** (13 antennal segments, 7 abdominal segments, mostly common late in the season, no pollen baskets, beards on their mandibles). First determine which yellow highlighted section your bee is in, then go through numbered characters to find a match. See if your bee matches the color patterns shown and the description in the text. Color patterns can vary. More detailed keys are available at discoverlife.org. Join the search for bumble bees with www.bumbleebeewatch.org Ab=Abdominal band Ant= Antennal segment

by Elaine Evans, University of Minnesota www.beelab.umn.edu www.befriendingbumblebees.com

2nd Ab with

bordered by

Large eyes.

vellow in middle

rusty brown in a

swooping shape.

# Thorax with yellow near wing base AND 3rd abdominal segment black or orange

### 1. Black on sides of 2nd Ab, yellow or rusty in center



Bombus bimaculatus two-spotted bumble bee



Bombus griseocollis brown-belted bumble bee

### 1 2, 2nd Ab black



Light lemon vellow hairs on top of head and and on thorax.

Bombus impatiens common eastern bumble bee

### 3. 2nd Ab entirely yellow and Ab 3-6 black



Bombus vagans antenna half-black bumble bee



Bombus sandersoni Sanderson's bumble bee Ant 3 is short. Short hairs on back of ant segments 3 and 4. Many black hairs & on thorax. Smaller than vagans.

321 antenna

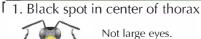
#### 4. 2nd Ab brown centrally



Center spot on thorax with sometimes faint V shaped extension back from the middle

Bombus affinis rusty patched bumble bee


# Thorax with yellow near wing base AND abdomen segments 1-3 yellow



Very short cheek.



Bombus citrinus lemon cuckoo bumble bee




 $\overline{2}$ . No obvious spot on thorax. Variable color



Bombus perplexus confusing bumble bee

# Thorax with black stripe between wings



Bombus fervidus yellow bumble bee



Bombus pensylvanicus American bumble bee

### 2. Ab 2-3 orange



Rear 1/2 of thorax yellow.

Bombus ternarius tricolored bumble bee

# Rear half thorax is black



Smaller and stouter than many other bumble bees. Fringe of yellow hairs near end of abdomen.

Bombus terricola yellowbanded bumble bee

# 2. 1st ab yellow



Bombus ashtoni Ashton's bumble bee

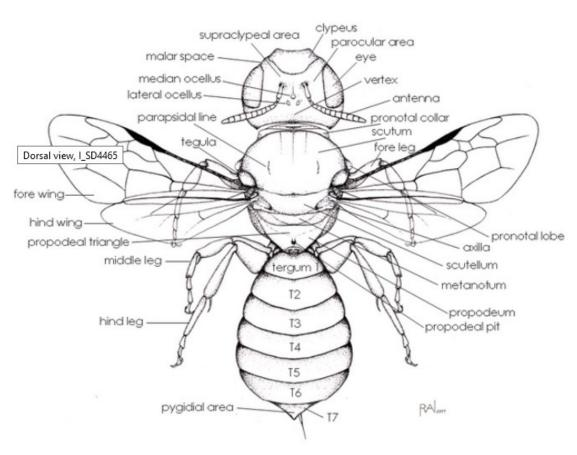


Bombus flavidus Fernalde cuckoo bumble bee Ab seg 6-7 with orange. Variable color. Often with yellow on rear half of thorax. **Sometimes Ab** 2-3 yellow

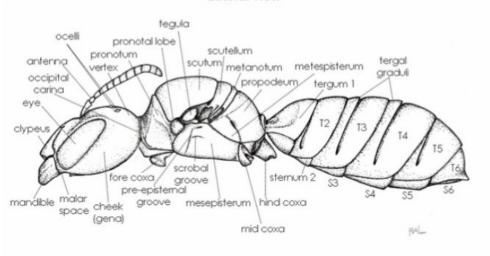
# **Basic Bee Anatomy**

(images extracted from DiscoverLife.org, illustrations by Rebecca Andrus Nelson)

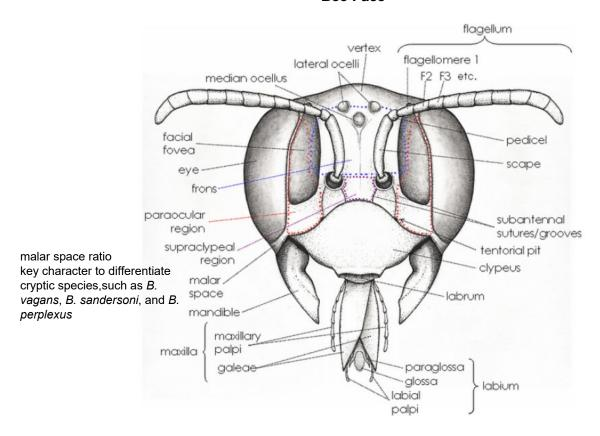
#### **Dorsal View**



#### Lateral view



### **Bee Face**



### Field Guide to Species

(compiled from the guides on DiscoverLife.org and Laverty T. M. and L. D. Harder 1988)

### **Bombus affinis**

(Please report all sightings - see details on first page for how to report)

### **FEMALE**

- Malar space: the space between the mid-point of attachment of mandible and very bottom of eye is SHORTER or EQUAL to the width of base of mandible.
- 2. Facial hair color: all BLACK with no specimens showing yellow hairs
- 3. Thorax hair color pattern: scutum has YELLOW WITH A PATCH OF BLACK or NO HAIR in center
- 4. Pleura hair color: YELLOW
- 5. **Abdomen hair color pattern:** T1 YELLOW, T2 all YELLOW with patches of BROWN, RED, or ORANGE, light hairs extend to apical margin creating a distinct edge between T2 and T3; T3-T6 BLACK

#### MALE

- Malar space: clearly and often very much SHORTER than width of mandible base
- 2. **Facial hair color:** hair above ocelli, around antennae, and on cheeks all BLACK, with only a FEW yellow hairs
- 3. **Abdomen hair color pattern:** T1-T2 yellow or yellow tinged with brown medially; T3-T7 all BLACK

Can be confused with *Bombus griseocoliis*, *B. vagans*, *B. bimaculatus*, *B. sandersoni and B. impatiens*—see link below for details on how to distinguish *B. affinis* from these species

http://www.xerces.org/wp-content/uploads/2009/02/affinis\_pocketid.pdf



Open Source: i-Naturalist

### Bombus ashtoni

(Please report all sightings - see details on first page for how to report)

### FEMALE – parasitic (pollen basket absent)

- **1. Malar space:** space between bottom of eye and mid-point of attachment to mandible SHORTER or EQUAL to width of mandible base
- 2. Facial hair color: BLACK
- **3. Pleura hair color:** all BLACK or with a small amount of yellow at the top (covering not more than ¼ of the segment)
- **4. Abdomen hair color pattern:** T1-T2 all black or light/dark mixed; T3 variable; T4 completely PALLID YELLOW; T5 black or light/dark mixed

### **MALE**

- **1. Malar space:** space between bottom of eye and mid-point of attachment to mandible SHORTER or EQUAL to width of mandible base
- 2. Facial hair color: BLACK
- 3. Pleura hair color: lower half BLACK
- **4. Abdomen hair color pattern:** T1 all yellow or light/dark mixed; T2-T3 variable; T4 all yellow or light/dark mixed; T5 variable



Photo credit: Sam Droege

### **Bombus auricomus**

(Please report all sightings - see details on first page for how to report)

### **FEMALE**

- 1. Facial hair color: vertex YELLOW, can look like "eyebrows"
- 2. Ocelli: set well below the imaginary line that runs between the tops of the compound eyes
- **3. Malar space:** space between bottom of eye and mid-point of attachment to mandible LONGER than width of base of mandible
- **4. Thorax hair color: i**nteralar band present; Scutellum usually lined along the rim with LONG YELLOW hairs intermixed with the usually long black ones
- **5. Abdomen hair color pattern:** T1 BLACK but often with some yellow hairs at the sides; T2-T3 YELLOW; T4-T6 BLACK

### **MALE**

- 1. Compound eyes: LARGE and BULGING, extending over at least half the frontal width of face at broadest point
- 2. Ocelli: set well below the imaginary line that runs between the tops of the compound eyes
- **3. Malar space:** space between bottom of eye and mid-point of attachment to mandible SHORTER or EQUAL to width of base of mandible
- **4. Thorax hair color:** scutum with black central spot, having YELLOW along the rear half of thorax
- 5. Abdomen hair color pattern: T1-T3 YELLOW; T4-T7 BLACK

Can be confused with *B. pensylvanicus* and *B. terricola*. See diagrams on pages 6-7 for details on how to distinguish these species.



Photo credit: Monica Nichols

# Bombus bimaculatus

### **FEMALE**

- **1. Malar space:** the space between the mid-point of attachment of mandible and very bottom of eye is clearly LONGER than width of mandible base
- 2. Ocelli: in line with top of compound eyes
- 3. Vertex hair color: yellow
- **4. Thorax hair color pattern:** black hairs on scutum are largely restricted to the center, creating a small patch of black surrounded by yellow (interalar band ABSENT); hair length long
- 5. Pleura hair color: yellow
- **6. Abdomen hair color pattern:** T1 YELLOW, T2 BLACK WITH YELLOW PATCH IN CENTER, (yellow patch usually does not reach the rim); T3-T6 BLACK
- 7. T2 Integument: appears SHINY and reflective

### **MALE**

- 1. Malar space: LONGER or EQUAL TO width of mandible base
- 2. Facial hair color: YELLOW hairs throughout
- 3. Abdomen hair color pattern: T1 YELLOW, T2 most often BLACK WITH YELLOW PATCH IN CENTER, but sometimes all yellow OR with mixed light and dark hairs, T3 usually all BLACK, but can be yellow with some black hairs intermixed (never pure yellow), T4-T7 all black or can have extensive amounts of yellow mixed in

Females can be confused with *Bombus griseocollis* and *Bombus impatiens*. Look for:

- The malar space is long in *B. bimaculatus*, and short in *B. griseocollis* and *B. impatiens*
- The integument under the hairs on T2 is dull on *B. griseocollis* and shiny on *B. bimaculatus*
- The ocelli are in line with the top of the compound eyes in *B. bimaculatus*, and slightly below the top of the compound eyes in *B. griseocollis*

Males can be confused with *Bombus perplexus*. Look for:

- The hair on T3 is usually all black in *B. bimaculatus*, giving the appearance of a band, or yellow with black hairs intermixed; T3 in *B. perplexus* is always completely yellow with NO black hairs



Common

Open Source: i-Naturalist

### Bombus borealis

(Please report all sightings - see details on first page for how to report)

### **FEMALE**

- 1. Malar space: Long
- **2. Facial hair color**: predominately YELLOW
- 3. Pleura hair color: mostly BLACK
- **4. Thorax hair color**: rear half of scutum has a DISTINCT BAND OF BLACK (interalar band)
- **5. Abdomen hair color pattern**: T1-T4 uniformly TAWNY YELLOW; T5-T6 BLACK **MALE** 
  - 1. Facial hair color: predominately YELLOW
  - 2. Pleura hair color: BLACK
  - **3. Abdomen hair color pattern:** T1-T4 tawny YELLOW; T5-T6 BLACK basally with YELLOW apically; T7 ELONGATE and BLACK

Females can be confused with Bombus fervidus. Look for:

-B. fervidus has mostly yellow hairs on the pleura and black hairs on the face, while B. borealis has black hairs on the pleura and pale hairs on the face



Open Source: i-Naturalist

# **Bombus citrinus**

### FEMALE- parasitic (pollen basket absent)

- 1. Malar space: space between bottom of eye and mid-point of attachment to mandible SHORTER or EQUAL TO width of base of mandible
- 2. Facial hair color: vertex YELLOW
- **3. Thorax hair color:** all or nearly all YELLOW, limited black hairs can be present in the center
- **4. Pleura hair color:** YELLOW, however can become dark ventrally
- **5. Abdomen hair color pattern:** T1-T2 black or light and dark hairs mixed, never completely yellow; T3-T5 BLACK or largely so

#### MALE

- **1. Malar space:** space between bottom of eye and mid-point of attachment to mandible SHORTER than width of base of mandible
- 2. Facial hair color: BLACK with few yellow hairs at most
- **3. Thorax hair color:** lower 2/3 scutum mostly BLACK, scutellum YELLOW with V-SHAPED patch of dark hair in center
- **4. Pleura hair color:** hair on lower half YELLOW, can become dark ventrally
- **5. Abdomen hair color pattern:** T1-T2 all yellow or dark and light hairs intermixed, T3 light and dark hairs intermixed or black with yellow laterally; T4-T7 completely black

Males can be confused with Bombus flavidus. Look for:

-T4 in B. citrinus is BLACK, and T4 in B. flavidus is YELLOW



Open Source: i-Naturalist

# **Bombus fervidus**

### **FEMALE**

- **1. Malar space**: the space between the mid-point of attachment of mandible and very bottom of eye is clearly LONGER than width of mandible base
- 2. Facial hair color: BLACK
- 3. Pleura hair color: mostly YELLOW, with darker hairs in lower 1/3
- **4. Thorax hair color**: rear half of scutum has a DISTINCT BAND OF BLACK (interalar band)
- **5. Abdomen hair color pattern**: T1-T4 uniformly YELLOW, T5-T6 BLACK

### MALE

- 1. Malar space: Longer than width of mandible base
- 2. Facial hair color: BLACK, with a few yellow hairs at most
- 3. Pleura hair color: YELLOW
- 4. Thorax hair color: Black interalar band present
- **5. Abdomen hair color:** T1-T5 uniformly YELLOW; T6 -T7 completely BLACK

Females can be confused with *Bombus borealis*. Look for:

-B. fervidus has mostly yellow hairs on the pleura, with black hair on the face, while B. borealis has black hairs on the pleura, and pale hair on the face

Males can be confused with *Bombus pensylvanicus*. Look for:

-B. pensylvanicus has black hairs on the pleura, while B. fervidus has yellow hairs; also, B. pensylvanicus has some orange hairs usually intermixed on T7



Open Source: i-Naturalist

# **Bombus flavidus**

### FEMALE - parasitic (pollen basket absent)

- 1. Facial hair color: vertex BLACK
- 2. Pleura hair color: YELLOW
- **3. Abdomen hair color pattern:** T1 BLACK with lateral tufts of yellow; T4 predominantly YELLOW
- **4.** S6 extends beyond T6, with tip of abdomen being recurved

### **MALE**

- Malar space: space between midpoint of attachment of mandible and bottom
  of eye compared to width of base of mandible LONG, with an occasional
  specimen being about equal in length
- 2. Facial hair color: vertex YELLOW
- **3. Thorax hair color:** scutellum hair dark or yellow with a V-SHAPED patch of BLACK hair
- 4. Pleura hair color: YELLOW
- **5. Abdomen hair color:** T2 mostly BLACK, T3 with BLACK hair on ANTERIOR MEDIAL area, T4 YELLOW, T7 YELLOW

Males can be confused with Bombus citrinus. Look for:

-T4 in B. citrinus is BLACK, and T4 in B. flavidus is YELLOW



Open Source: i-Naturalist

# **Bombus griseocollis**

#### **FEMALE**

- **1. Malar space:** the space between the mid-point of attachment of mandible and very bottom of eye is clearly SHORTER than width of mandible base
- 2. Ocelli: upper edges slightly BELOW the imaginary line that crosses between the top of compound eyes
- Facial hair color: ALL BLACK with insignificant amounts of light hair mixed in, however some specimens showing equal amounts of light and dark hairs mixed; vertex is mostly BLACK
- **4. Thorax hair color:** yellow, with a DISTINCT CIRCULAR PATCH OF BLACK or no hair in center of scutum; hair is short, trim and dense
- **5. Abdomen hair color pattern**: T1 YELLOW; T2 BROWNISH-RED or BURNT ORANGE which does NOT extend to apical margin; T3-T6 ALL BLACK
- **6. T2 integument**: DULL and NON-REFLECTIVE

### MALE

- 1. **Malar space:** SHORTER than width of mandible base
- 2. **Eyes:** compound EYES LARGE and bulging; ocelli clearly BELOW the imaginary line going across the tops of compound eyes
- 3. Facial hair color: mostly YELLOW with very few black hairs mixed in
- 4. Thorax hair color: rear half of scutum all YELLOW
- Abdomen hair color: T2 BLACK with YELLOW/ORANGE/BROWN in the center of the segment, or yellow hairs along the front of the rim of the segment; T3-T7 ALL BLACK

Females can be confused with Bombus bimaculatus. Look for:

- Malar space is long in *B. bimaculatus* and short in *B. griseocollis*
- The integument under the hairs on T2 is dull on *B. griseocollis* and shiny on *B. bimaculatus*
- The ocelli are in line with the top of the compound eyes in *B. bimaculatus*, and slightly below the top of the compound eyes in *B. griseocollis*

Can also be confused with *Bombus affinis*—see links below for information on how to distinguish these species.

http://www.xerces.org/wp-content/uploads/2009/02/affinis pocketid.pdf



Common Open Source: i-Naturalist

# **Bombus impatiens**

### **FEMALE**

- 1. **Malar space**: the space between the mid-point of attachment of mandible and very bottom of eye is clearly SHORTER than the width of mandible base
- 2. Thorax hair color pattern: YELLOW with DIFFUSED BLACK in the center
- 3. **Abdomen hair color pattern**: T1 YELLOW or OFF-WHITE; T2-T6 BLACK (although a few specimens show a FEW light colored hairs on T2; when in doubt, check the malar space)

### **MALE**

- 1. Malar space: VARIABLE, can be longer, shorter, or equal
- 2. Abdomen hair color pattern: T1 YELLOW or OFF-WHITE; T2-T7 BLACK (although a few specimens show a FEW light colored hairs on T2)

Can be confused with Bombus bimaculatus. Look for:

-B. bimaculatus has a LONG malar space, while B. impatiens has a SHORT malar space



Common

Open Source: i-Naturalist

## Bombus pensylvanicus

(Please report all sightings to CT-DEEP (see details on first page for how to report)

#### **FEMALE**

- 1. Malar space: space between midpoint of attachment of mandible and bottom of eye LONGER or EQUAL TO width of base of mandible
- 2. Facial hair color: vertex BLACK
- **3. Ocelli:** slightly below the imaginary line that runs between the tops of the compound eyes
- **4. Thorax hair color:** scutellum usually all BLACK but can have short branched yellow hairs intermixed with the long black ones along the rim
- 5. Pleura hair color: BLACK
- **6. Abdomen hair color pattern:** T1 mixed yellow and black hairs, usually with yellow at the rear edge, although exact patterns and amount varies; T2-T3 YELLOW, T4-T5 BLACK

#### MALE

- 1. **Malar space:** space between midpoint of attachment of mandible and bottom of eye LONGER or EQUAL TO width of base of mandible
- 2. Thorax hair color: interalar band present
- 3. **Pleura hair color:** broad upper part always with some regularly spaced long black hairs (on some individuals this can be extensive and the entire region can appear dark)
- 4. **Abdomen hair color:** T1-T4 YELLOW; T5 VARIES-yellow, black or mixed light and dark hairs; T6-T7 BLACK on disc, but fringed laterally and on T7 fringed apically with yellowish hairs

Can be confused with *B. auricomus* and *B. terricola*. See diagrams on pages 6-7 for details on how to distinguish these species.



Open Source: i-Naturalist

### **Bombus perplexus**

#### **FEMALE**

- 1. Facial hair color: color varies above antennae, with some specimens showing all light, all dark, or a mix of light and dark hair; vertex is LIGHT with insignificant amounts of dark hairs mixed in
- **2. Malar space:** VARIABLE, from being distinctly short, roughly equal, or clearly longer than width of mandible
- 3. Thorax hair color: scutum and scutellum all YELLOW; interalar band ABSENT
- **4. Pleura hair color:** upper area YELLOW, transitioning to BLACK hairs, though can look like a washed out grey or in some cases look completely yellow
- 5. Abdomen hair color pattern: T1-T2 completely covered with YELLOW hairs; T3-T4 are BLACK; apical end of T6 has a few LIGHT colored long hairs along the edge

### MALE

- Malar space: space between bottom of eye and mid-point of attachment of mandible slightly LONGER than width of base of mandible Facial hair color: vertex is YELLOW, facial hair in general has copious amounts of YELLOW
- 2. Thorax hair color: scutum is ALL YELLOW, LONG and COPIUS
- 3. Pleura hair color: Yellow
- 4. Abdominal hair color pattern: T1-T7 completely YELLOW, LONG and COPIUS

Females can be confused with *Bombus vagans*. Look for:

- -Black hairs on pleura of *B. perplexus* (although may be hard to distinguish on some specimens), and a completely yellow pleura on *B. vagans*
- -B. perplexus also has light colored long hairs at the apical end of T6, while B. vagans has dark colored long hairs at end of T6

Males can be confused with Bombus bimaculatus. Look for:

-Hair on T3 usually all black in *B. bimaculatus*, giving the appearance of a band, or yellow with black hairs intermixed; T3 in *B. perplexus* is always completely yellow with NO black hairs



Common

Photo credit: Sam Droege

# Bombus sandersoni

#### **FEMALE**

- 1. **Malar space**: space between bottom of eye and mid-point of attachment of mandible SUBEQUAL to width of base of mandible
- 2. Facial hair color: hair above ocelli BLACK with scattered YELLOW hairs
- **3. Thorax hair color:** posterior half of the scutum BLACK, with yellow hairs bordering the junction with the scutellum and near the tegulae
- 4. Pleura hair color: YELLOW
- 5. Abdomen hair color: T1-T2 entirely YELLOW (though some individuals may show black hairs mixed in with the yellow in the middle of T2) \*\*\*Diagnostic is the presence of pale yellow to off-white hairs on T5 but this can vary from completely pale to completely black; usually there is at least a little yellow on the far sides, and at times there is yellow on the far sides of T4

#### MALE

- 1. **Malar space**: space between bottom of eye and mid-point of attachment of mandible EQUAL to width of base of mandible
- **2. Thorax hair color:** Scutum YELLOW, with a few black hairs at most, black patch not wider than 1/3 interalar width
- **3. Abdomen hair color pattern:** T1-T2 YELLOW, T5-T7 usually with completely BLACK hair, though yellow present in some specimens

Males can be confused with *Bombus vagans*. Look for:

-the length vs. width ratio of the 3<sup>rd</sup> antennal segment (F3): *B. vagans* F3 is 2x width, with all segments having a straight edge, while *B. sandersoni* is 1.5x width with all segments having a curved edge.

Females can be confused with *B. vagans* and *B. perplexus*. Look for:

-B. vagans has a longer malar space, yellow pleura and black T5. B. perplexus has a shorter malar space comparatively, and usually the pleura has at least some black or washed out grey hairs (look closely). B. sandersoni has a shorter malar space, and sometimes T5 has yellow or white hairs. It is very tricky to separate B. vagans from B. sandersoni – expect some specimens to not resolve without the use of a reticule to measure the malar space ratio (Milam et al. 2020)



Photo credit: Sam Droege

### Bombus ternarius

### **FEMALE**

- **1. Malar space:** space between bottom of eye and mid-point of attachment to mandible SHORTER than width of base of mandible
- 2. Facial hair color: vertex predominantly BLACK
- **3. Thorax hair color:** scutum hair color YELLOW in front of interalar band, scutellum hair color YELLOW with a DISTINCT TRIANGLE OF BLACK hair pointing toward the abdomen
- 4. Abdomen hair color pattern: T1 YELLOW, T2-3 RED/ORANGE, T5 BLACK MALE
  - **1. Malar space:** space between bottom of eye and mid-point of attachment of mandible SHORTER than width of base of mandible
  - 2. Facial hair color: predominately YELLOW
  - 3. Thorax hair color: hair in front of interalar band completely yellow
  - 4. Abdomen hair color: T1 YELLOW, T2-T3 RED, T5-T7 BLACK



Open Source: i-Naturalist

### Bombus terricola

(Please report all sightings - see details on first page for how to report)

### **FEMALE**

- **1. Malar space**: the space between the mid-point of attachment of mandible and very bottom of eye is clearly SHORTER than width of mandible base
- 2. Facial hair color: BLACK
- 3. Thorax hair color: lower 2/3 of scutum is BLACK, scutellum is BLACK
- 4. Pleura hair color: BLACK
- **5. Abdomen hair color pattern**: T1 BLACK, T2-T3 YELLOW; T4 BLACK; T5-T6 BLACK with YELLOWISH BROWN fringe apically

### MALE

- **1. Malar space**: the space between the mid-point of attachment of mandible and very bottom of eye is clearly SHORTER than width of mandible base
- 2. Thorax hair color: lower 2/3 of scutum is BLACK, scutellum is BLACK
- **3. Abdomen hair color pattern:** T2-T3 are YELLOW; T1, T5-T6 mostly BLACK, but T6-T7 can have yellow hairs apically and laterally

Can be confused with *B. auricomus* and *B. pensylvanicus*. See diagrams on pages 6-7 for details on how to distinguish these species.



Open Source: i-Naturalist

### **Bombus vagans**

### **FEMALE**

- **1. Malar space:** Space between bottom of eye and mid-point of attachment to mandible LONGER than width of base of mandible, appearing "horsey"
- 2. Facial hair color: vertex has extensive amounts of YELLOW, apparently never all black
- 3. **Thorax hair color:** interalar band is ABSENT; the black hairs on the scutum are largely restricted to the center, creating only a small patch of black amidst a largely yellow-haired scutum
- 4. Pleura hair color: all YELLOW
- **6. Abdomen hair color pattern:** T1-T2 YELLOW, T3-T6 Black; apical end of T6 has scattered DARK colored longer hairs along the edge

#### MALE

- 1. **Malar space:** space between bottom of eye and mid-point of attachment to mandible LONGER than width of base of mandible
- 2. Facial hair color: variable, can be all black, or with extensive amounts of yellow
- **3. Thorax hair color:** rear half of scutum YELLOW, but can have some black hairs mixed in
- **4. Abdomen hair color pattern:** T1-T2 YELLOW, T5-T7 all black or often with a few yellow hairs on the far sides

Males can be confused with *Bombus sandersoni*. Look for:

-The length vs. width ratio of the 3<sup>rd</sup> antennal segment (F3): *B. vagans* F3 is 2x width, with all segments having a straight edge, while *B. sandersoni* is 1.5x width with all segments having a curved edge.

Females can be confused with *B. sandersoni* and *B. perplexus*. Look for:

-B. vagans has a longer malar space, yellow pleura and black T5. B. perplexus has a shorter malar space comparatively, and usually the pleura has at least some black or washed out grey hairs (look closely). B. sandersoni has a shorter malar space, and sometimes T5 has yellow or white hairs. It is very tricky to separate B. vagans from B. sandersoni – expect some specimens to not resolve without the use of a reticule to measure the malar space ratio (Milam et al. 2020)



Common

Open Source: i-Naturalist

#### Acknowledgements:

Material in guide reviewed by Sam Droege, USGS Eastern Ecological Science Center

Elaine Evans created keys for male and female bumble bees specific to Connecticut

Rebecca Andrus Nelson illustrated the bee anatomy drawings

#### Sources:

Bumble bees of Eastern United States, by Sheila Colla, Leif Richardson and Paul Williams <a href="http://www.fs.fed.us/wildflowers/pollinators/documents/BumbleBeeGuideEast2011.pdf">http://www.fs.fed.us/wildflowers/pollinators/documents/BumbleBeeGuideEast2011.pdf</a>

Couto. A. V. and A. L. Averill. A review on Bees, Northeast crops Edition.

https://www.google.com/url?sa=t&rct=j&q=&esrc=s&source=web&cd=&ved=2ahUKEwj1nqDLoKTyAhVpFVkFHanZD98QFnoECAUQAw&url=https%3A%2F%2Fag.umass.edu%2Fsites%2Fsites%2Fag.umass.edu%2Fsites%2Fag.umass.edu%2Fsites%2Fsites%2Fsites%2Fsites%2Fsites%2Fsites%2Fsites%2Fsites%2Fsites%2Fsites%2Fsites%2Fsites%2Fsites%2Fsites%2Fsites%2Fsites%2Fsites%2Fsites%2Fsi

<u>17\_a\_review\_on\_bees.pdf&usg=AOvVaw1BIAORn43gOFbDQQHDjWra</u> (Accessed 9 August 2021)

DiscoverLife Bumble Bee Guide https://www.discoverlife.org/mp/20q?guide=Bombus

Laverty T. M. and L. D. Harder. 1988. The Bumble Bees of Eastern Canada. The Canadian Entomologist, 120, pp 965-987. doi:10.4039/Ent120965-11.

Milam, J., D. E. Johnson, J. C. Andersen, A. B. Fassler, D. L. Narango, and J. S. Elkinton. 2020. Validating morphometrics with DNA barcoding to reliably separate three cryptic species of *Bombus* cresson (Hymenoptera: Apidae). Insects, 11(10), 669.

Williams, P., R. Thorp, L. Richardson, and S. Colla. 2014. An identification Guide, Bumble Bees of North America. Princeton University Press.

Xerces Bumble Bee Identification http://www.xerces.org/bumble-bee-identification/

For More Information, Visit the Pollinator Information Page on the CT Agricultural Experiment Station Website

