# Nanoparticle Contamination of Agricultural Crops



# **Craig Musante**


Department of Analytical Chemistry, The Connecticut Agricultural Experiment Station

CAES- Spring Open House 2011

# What is Nanotechnology?

- Nanotechnology is a rapidly developing field of study involving the manipulation of materials on the atomic or molecular scale
- Typically nanotechnology deals with structures, devices, or systems in the size range between 1 and 100 nanometers (nm)







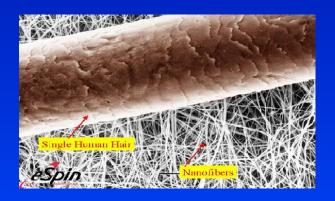
This nano-machine is 50 microns across and can only be viewed using a powerful Scanning Electron Microscope. For comparison, a human hair is about 100 microns across.

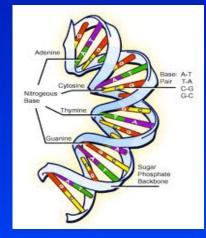
www.ct.gov/caes

**CAES- Spring Open House 2011** 

# What is a Nanometer?

- A nanometer (nm) is a unit of length in the metric system, equal to one-billionth of a meter
- Nanometers are used to measure extremely small objects such as atoms or molecules
- A strand of DNA is about 2 nanometers wide
- A typical human hair is about 100,000 nanometers wide









# What is a Nanoparticle?

- Nanoparticles can be defined as measuring less than 100 nanometers in at least two dimensions (length, width, height), nanomaterials have at least one dimension measuring less than 100 nanometers
- Nanoparticles can be produced by natural processes including volcanic activity, erosion, wave action and fire



CAES- Spring Open House 2011

# What is a Nanoparticle?

- Nanoparticles can also be produced by human activities
- Anthropogenic sources of nanoparticles include the incineration of waste and coal combustion
- Also, the weathering of rubber car tires and paints







CAES- Spring Open House 2011

# **Unique Properties**

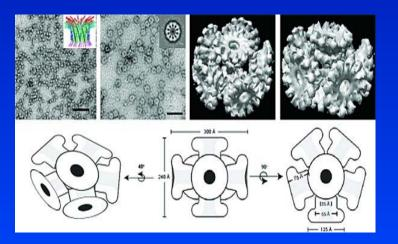
- The extremely small size of nanoparticles often results in unique chemical and physical properties that differ from the corresponding bulk or "non-nano" scale material
- Due to their greatly enhanced surface area, many nanoparticles are highly reactive
- This can lead to enhanced solubility or catalytic activities


Material	Bulk Scale	Nano Scale
Copper	Malleable, ductile	Hard, stiff
Gold	Chemically inert	Chemically active
Silicon	Insulator	Conductor
Titanium Dioxide	White in color	Colorless


CAES- Spring Open House 2011

# **Engineered Nanoparticles**

- As the field of nanotechnology has grown, our ability to design or engineer nanoparticles has also grown
- Engineered nanoparticles are often homogeneous with regular conformation, and designed with specific chemical and physical properties in mind
- The majority of nanotechnology products utilize engineered nanomaterials







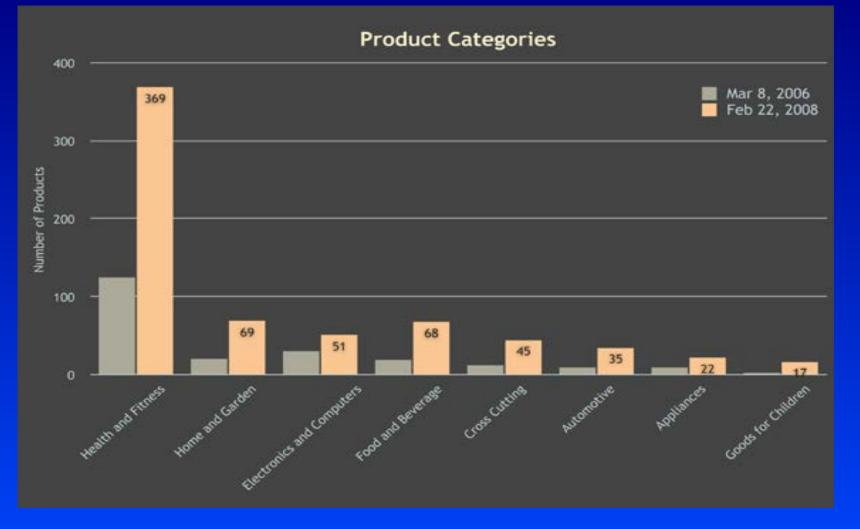
www.ct.gov/caes

CAES- Spring Open House 2011

# Nanotechnology Products

- In 2005 global investment in nanotechnology exceeded \$4 billion; by 2015, the annual value of nanotechnology-related products is projected to be in excess of \$1 trillion
- As of November 2010 over 1000 nanotechnology products were on the market in a variety of categories
- Nanotechnology based materials can be found in a number of consumer products including agricultural, automotive, cosmetics, electronics, fitness, food packaging, medical devices, pharmaceuticals, textiles, and water-treatment technologies

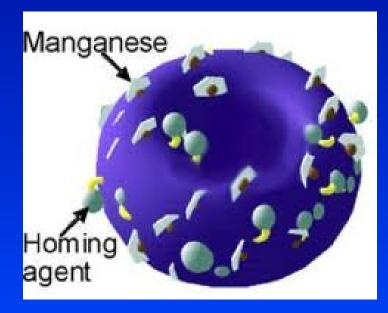
#### Nanotechnology Products (http://www.nanomedicinecenter.com)

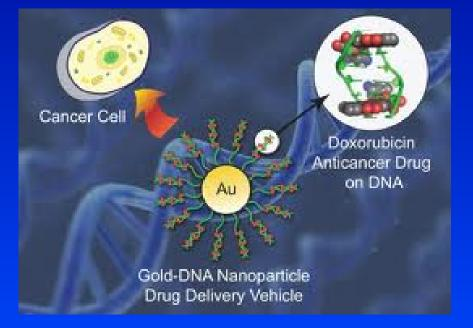


CAES- Spring Open House 2011

# Nanotechnology Products- "The Good"

- Nanoparticle based products are being used for efficient drug delivery and to fight cancer
- Clinical trials are underway using nanoparticles that recognize and attach to cancerous cells for targeted cell destruction while leaving healthy cells unharmed





#### Nanotechnology Products- "The Questionable"

- Nanoparticles are being used in cosmetics, food packaging, textiles and even children's toys
- We and others feel that the risks associated with these types of uses are poorly understood









CAES- Spring Open House 2011





#### Nanotechnology Products- "The Questionable"

- Currently regulatory guidelines assume that nanoparticle toxicity is equivalent to that of the corresponding bulk material
- This may not be a valid assumption; if a nanoparticle behaves differently chemically and physically from the "non-nano" material, it may behave differently biologically (toxicity)

#### Nanosilver: Breakthrough or Biohazard?






CAES- Spring Open House 2011

# Nanoparticle Toxicology

- Some of the unique properties that make nanoparticles attractive may lead to new and unforeseen risks to humans and the environment
- There is limited knowledge of the biological and environmental fate of materials containing nanoparticles
- Nanotoxicology is an emerging field of science studying the potential for nanoparticle-based materials to cause adverse effects





www.ct.gov/caes

CAES- Spring Open House 2011

# Nanoparticle Toxicology

- The effects and toxicity of nanomaterials on living organisms has only recently been explored
- Preliminary toxicological studies have focused on a number of species including bacteria and algae, invertebrates such as nematodes and crustaceans, and vertebrates such fish and rats



CAES- Spring Open House 2011

### Nanoparticles and Agriculture

- Nanoparticles are being used in pesticides and fertilizers
- Little is known about the effects, toxicity, or fate of nanoparticles on agricultural crops and the associated environment
- Also, nanoparticle contamination of agricultural crops and the environment may be an uncharacterized pathway of human exposure





CAES- Spring Open House 2011

#### Nanoparticle Research at CAES

- As we have already learned, many engineered nanoparticles behave differently from their corresponding non-nano scale or bulk form
- We have begun to focus on the impacts of nanoparticles on agricultural crops
- Most studies investigating the impact of specific nanoparticles on plants have failed to compare the effects of exposure to nanoparticles alongside exposure to the same material in bulk form
- CAES was one of the first to directly compare the effects of exposure to both nanoparticles and the corresponding bulk materials

#### Assay-Dependent Phytotoxicity of Nanoparticles to Plants

DIMITRIOS STAMPOULS,"<sup>1</sup> SAION K. SINHA,<sup>1</sup> AND IASON C. WHITE<sup>1</sup>-Department of Biology and Environmental Science and Department of Physics, University of Nuc Haven. 200 Boots Post Bood, West Herver, Connecticat 96516, and Department Analytical Orenistry, The Connecticat Agolicalitarial Experiment Station, 123 Hontington Street, New Haven, Connectical 06504

Received June 11, 2009. Revised manuscript rec November 9, 2009. Accepted November 10, 2009.

#### Introduction

ceeded 54 billion, and the estimated annual value for in nanotechnology-related products is expected to reach 51 a trillion by 2015 (1). The manufacture and use of particulate material in the size range of a few nanometers (nm) is the nanotechnology and the size range of a few nanometers (nm) is the

974-8523; fax: 203-974-8502. \* Department of Biology and Environmental Science, Unive

<sup>6</sup> Department of Physics, University of New Haven.
<sup>5</sup> The Connecticut Agricultural Experiment Station.

10.1021/es901695c 0.2008 American Chemical Society

using the sectors within the probability logit the upper def manys built more the sectors within the probability logit the probability of the weight in using probability defined properties and observed with largere back particles of the same material. For example, materials with dimension less that 30° metholis ungoes dectronic taties, magnetic organization probability of the exhibit of static dimension less that 30° methols ungoes exhibit of static dimension less that 30° methols ungoes are table along particles with equivalent mass, yielding a greater properties of atoms on the surface relative to the interior of the structure and resulting in higher surface surface active properties of manomateria and may prever particle aggregation (3). Such effects can be particularly important [c] typolophile particles surface active properties of manomaterial on a carbon ranks.

The 10.3 ETA A constrained and the sequence of the second second

Nanoparticulate matter can be produced by naturally exerting process mich is volonic activity, firs, and have evolved with these materials. However, the current magnitude of cognouse and the unique nature of engineered particulates warrant exaution. Manufactured nanoparticles ophetic emission, domestic warsaverse, agicultur, and accidental release during manufacture (transport of through intertodinal releases such a during greatediation efforts (1)). The net physical and impact of manufacture transport of through intertodinal releases such a during greatediation efforts (1)). The net physical and impact of manufacture transport data of the state of the state of the state of the state accidential release during manufacture transport of the state accidentian of the state of manufacture transport data on human response to nanoparticle exposure has been acquired (1). A rules a fish and rate (1), 20. However, this literature is far from complete and is plaqued by dortcoming particle accident for a given more allow of the literature and vertrebrates such as fish and rate (1), 20. However, the laterature is far from complete and is plaqued by dortcomlap particle is explored for a given more and rule in born data has focused on interestial splaces and were literates and has focused on interestial splaces and were plate ware and has focused on interestial splaces and were plate ware and has focused on interestial splaces and were plate ware and has focused on interestial splaces and were plate ware and has focused on interestial splaces and were plate ware and has focused on interestial splaces and were plate ware and has focused on interestial splaces and were plate ware and has focused on interestial splaces and were plate ware and has focused on interestial splaces and were plate ware and the plate and has focused on interestial splaces and were plate ware and the plate splaces and were plate ware and the splates and were plate ware and the plates and the plates and were plates ware and the plates and were plates


VOL 43, NO. 24, 2029 / ENVIRONMENTAL SCIENCE & TECHNOLOGY + 94

www.ct.gov/caes

CAES- Spring Open House 2011

# Nanoparticle Research at CAES

- Five engineered nanoparticles were chosen for study:
  - Silver
  - Gold
  - Silicon
  - Copper
  - Carbon



#### Nanoparticle Research at CAES

- Many studies investigating the impact nanoparticles on plants have used traditional EPA phytotoxicity assays; seed germination and seedling root elongation
- Using these traditional assays we have seen negligible differences between exposure to nanoparticles and the corresponding bulk material
- However, we have shown significant reductions in growth, as measured by biomass and transpiration, of zucchini plants grown hydroponically and exposed to nanoparticle carbon, silver, and copper when compared to corresponding bulk materials

Toxicity of Silver and Copper to *Cucurbita pepo*: Differential Effects of Nano and Bulk-Size Particles

AQ2 Craig Musante, Jason C. White

Department of Analytical Chemistry, The Connecticut Agricultural Experiment Station (CAES), 123 Huntington Street, New Haven, Connecticut 06511

Received 18 May 2010; revised 10 September 2010; accepted 21 September 2010

ABSTRACT: The phytotoxicity of twick and nanopartice Gu and Ag was directly compared. IN PAp instandbioms and transmission by 66-84% when compared with build, April Api on contentiation was 4.4-10time greater in NP han built particle soutions. The GL ain concentration was 1.4-4-times greater in built in the NP annexed soutions. Humins and 69 (mg) Lotersated that in content of build, is autointo by 38-45% build in constant of the Juiktons by 1.4-2.8 times. Build and PG GL areas highly physical and the soution to QL another at the Juiktons by 1.4-2.8 times. Build and PG GL areas highly physical and the soution to QL another at the Juiktons by 1.4-2.8 times. Build and PG GL areas highly physical and the dimensional constant of the Juiktons by 1.4-2.8 times. Build and PG GL areas highly physical and the dimensional constant and the Juiktons by 1.4-2.8 times. Build and PG GL areas and the QL. The data demonstrate differential toxicity of Ag IP features by bilds. Ag. This finding match builds when dimensional the transmission of the physical by the physical by the transmission and the Constant dimensional condition. 2 200 Willy, Denselab, Le, Erison Tainuel 10: 000 at 2019.

#### INTRODUCTION

The turn numericance by devolving a project developing the strength of the demonstration on the strength of the strength of the transfer and the strength of the strength term of version of the strength of strength of the s

Additional Supporting Information may be found in the online version his article,

Correspondence to: T. White; e-mail: jason.white@jct.gov Published online in Wiley Online Library (wileyonlinelibrary.com). DOI 10.1002/tox.20667 characteristics that may vary greatly from those of the corresponding bulk material.

Ferentimple, nanoparticles have higher reactivity due to grather proportional atoms on the uncalce relative to the holds whences can exhibit transically enhanced oeldshiwhen the particle axis is less than 100 nm. In addine, attraits with dimensions less than 5 nm exhibit unque agneticipated approprise, electronic sites, and catayite activities that differ from corresponding bulk materials utfrant etal. 2009.

As of Nivember 2009, in excess of 1000 nanoethendogy prodexts were on the market. Common applications include determines, optics, testiles, medical devices, commises, ford parkading, water trustment technologies, fred tables, and the state of the well-known animisersbial properties that have directly led to losteoperation interpodeits ranging from handges to socka to wassum cleaners (Germaio et al., 2009). Carbenhand MM such is single/ministrated aurenches are

# **CAES** Hydroponic Assay-Methods

- Zucchini (*Cucurbita pepo* ssp *pepo*) and Squash (*Cucurbita pepo* ssp *ovifera*) were germinated from seeds
- Seedlings were grown hydroponically in Hoagland's Modified Basal Salt Solution for 1-2 weeks prior to exposure to nanoparticle or bulk material (Hoagland's is a widely used plant nutrient solution necessary for hydroponic growing)





CAES- Spring Open House 2011

### Methods-Exposure

- Hydroponic assays consisted of exposure to solutions amended with nanoparticle or bulk material of only one element at varied concentrations for 14-16 days. Incubation was under controlled conditions of light and temperature
- Biomass and transpiration were monitored



CAES- Spring Open House 2011

## Methods-Exposure

- Also, parallel hydroponic assays (specific material and concentration) were prepared and amended with humic acid
- Humic acid is a natural substance found in soils and has been shown to reduce nanoparticle aggregation (increase exposure)?
- Treatment with humic acid makes these hydroponic assays more relevant to real world environmental applications of nanoparticle materials



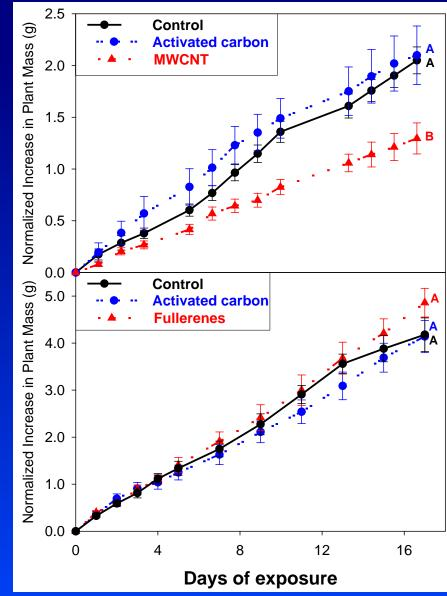
#### Methods-Exposure

• After hydroponic exposure for 14-16 days, aerial plant tissues not in direct contact with contaminated solution were harvested for examination of nanoparticle or bulk material uptake into plants



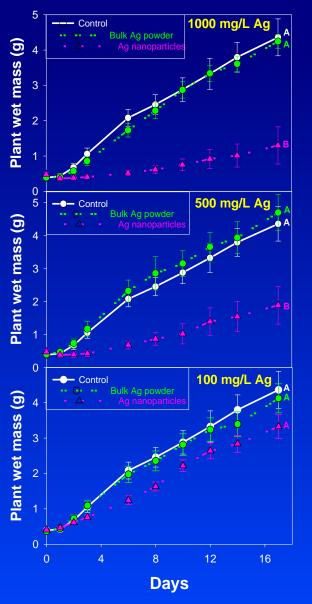
 Effect of activated carbon, MWCNTs or Fullerenes on zucchini biomass under hydroponic conditions; all present at 1000 mg/L





CAES- Spring Open House 2011





```
<u>Results</u>
```

Zucchini

study

mg/L)

(0-1000

assessing

effect of

(Ag) on

nanoparticle

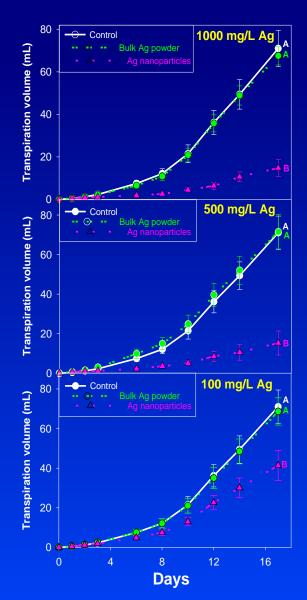
or bulk Silver

biomass and

transpiration

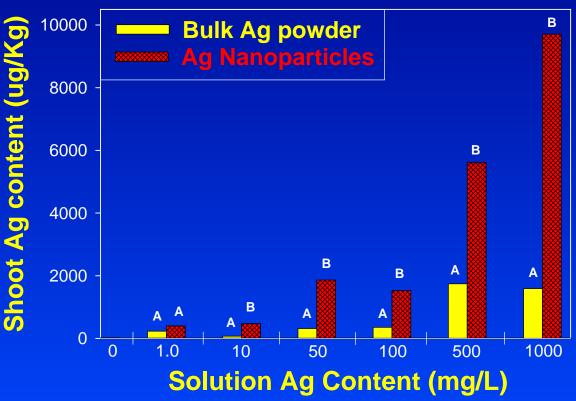
dose-uptake

#### **Transpiration**



CAES- Spring Open House 2011

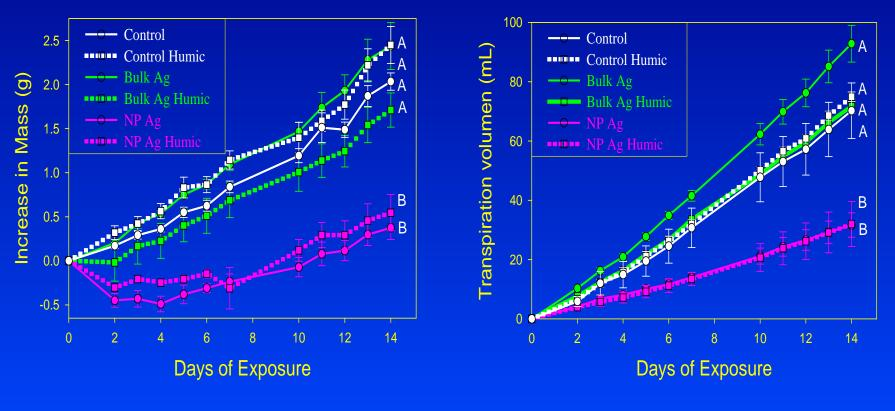
- Silver (Ag) content of zucchini shoots grown in silver nanoparticle or bulk solutions (1-1000mg/L)
- Elemental content of plant tissue was determined using Inductively Coupled Plasma Mass Spectroscopy (ICP-MS)





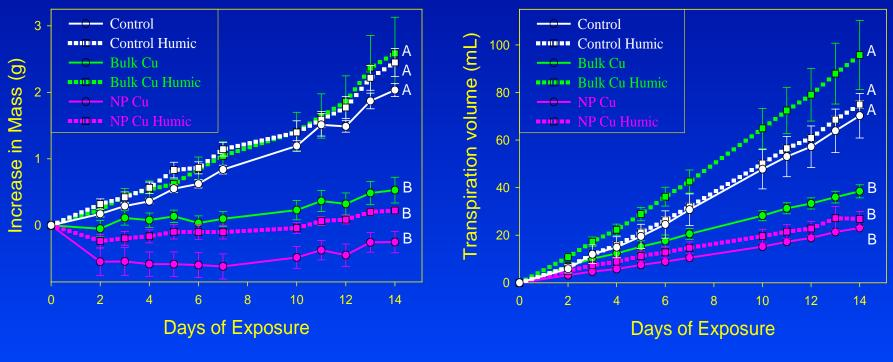
CAES- Spring Open House 2011

• Squash biomass and transpiration upon exposure to 500 mg/L bulk or nanoparticle silver (Ag) in the presence or absence of 50 mg/L humic acid



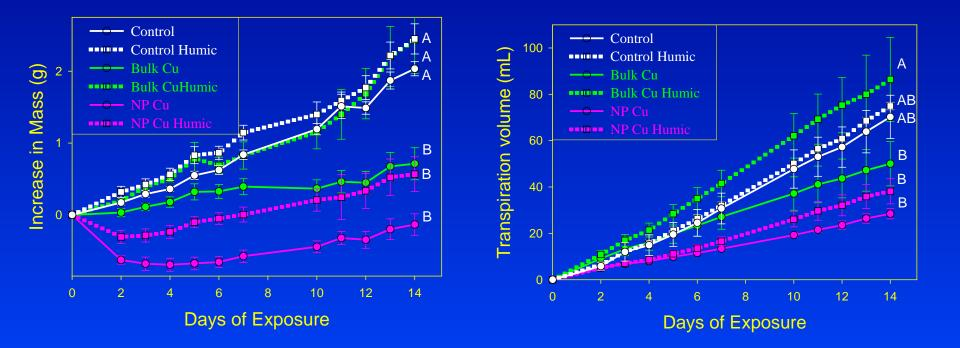
CAES- Spring Open House 2011

• Squash biomass and transpiration upon exposure to 500 mg/L bulk or nanoparticle copper (Cu) in the presence or absence of 50 mg/L humic acid



CAES- Spring Open House 2011

• Squash biomass and transpiration upon exposure to 100 mg/L bulk or nanoparticle copper (Cu) in the presence or absence of 50 mg/L humic acid



### Conclusions

- The use of nanomaterials in consumer products is increasing at a very rapid pace
- Some of the unique properties that make nanoparticles attractive may lead to new and unforeseen risks to humans and the environment
- There is limited knowledge of the biological and environmental fate of materials containing nanoparticles
- Exposure of plants to certain nanoparticle based materials can be more toxic when compared to corresponding bulk materials
- It is not currently known whether nanomaterials in pesticides and fertilizers pose a risk to humans
- More research on the interaction of nanoparticle material with important food crops and their fate in the environment is needed

CAES- Spring Open House 2011

# **USDA NIFA Grant**

- In February of 2011, Dr. Jason C. White was awarded a 5year \$1.5 million federal grant from USDA
- The project is entitled "Nanoparticle contamination of Agricultural Crops" and was funded through the "Addressing Critical and Emerging Food Safety Issues" program
- CAES is the primary awardee; co-investigators include Professors at the University of Massachusetts, State University of New York College of Environmental Science & Forestry, and Southern Illinois University-Carbondale

CAES- Spring Open House 2011

#### Acknowledgements

- Dr. Jason White, Head, Department of Analytical Chemistry, The Connecticut Agricultural Experiment Station
- Mr. Joseph Hawthorne, The University of New Haven and The Connecticut Agricultural Experiment Station
- Professor Saion Sinha, Department of Physics, University of New Haven
- Professor Baoshan Xing, Department of Plant, Soil, and Insect Sciences, The University of Massachusetts
- Professor Lee A. Newman, Department of Environmental and Forest Biology, SUNY College of Environmental Science and Forestry

CAES- Spring Open House 2011

#### Mr. Craig Musante Dr. Jason White Department of Analytical Chemistry

123 Huntington Street P. O. Box 1106 New Haven, CT 06504

Phone: 203.974.8454 203.974.8523 Email: craig.musante@gt.gov Email: jason.white@ct.gov Website: www.ct.gov/caes

CAES- Spring Open House 2011