### Biological Control of Mile-a-Minute Weed



### Carole Cheah

Department of Entomology, Valley Laboratory The Connecticut Agricultural Experiment Station



CAES- Plant Science Day 2012

### 2012 CT MAM Biological Control Team



### Donna Ellis<sup>1</sup>, Carole Cheah<sup>2</sup> & Todd Mervosh<sup>2</sup> <sup>1</sup>University of Connecticut <sup>2</sup> The Connecticut Agricultural Experiment Station



CAES- Plant Science Day 2012

Mile-a-minute Weed, Persicara perfoliatum (Polygonaceae): an invasive vining plant from Eastern Asia: an annual in North America, killed by frost





### Mile-a-Minute Weed

- Initial introduction in PA in the 1930s which established; now infests 13 eastern states from NC to NH
- Colonizes ecosystems disturbed by human activity e.g., deforestation, cultivation, erosion
- Also invades undisturbed wetlands, fields, natural openings in forests
- Poses a serious threat to forest regeneration
- Out competes other vegetation for nutrients, water and sunlight, reducing native plant diversity




### Identifying Characters for MAM



- Triangulate leaves
- Recurving barbs
- •Blue fruit when ripe
- •Saucer-shaped leaves (ocrea) encircling stem








### Annual Growth Potential of MAM





CAES- Plant Science Day 2012

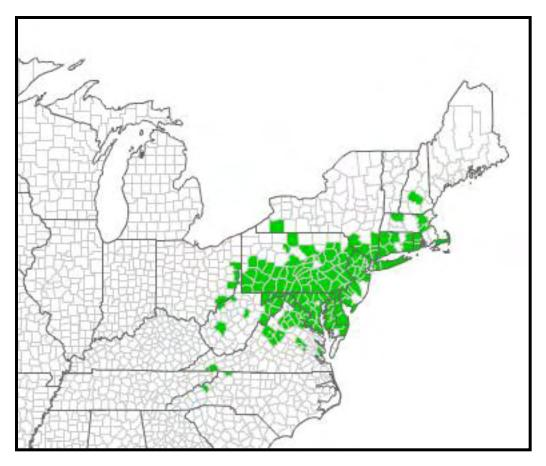




# MAM has a huge seed bank that can persist for at least 6 years

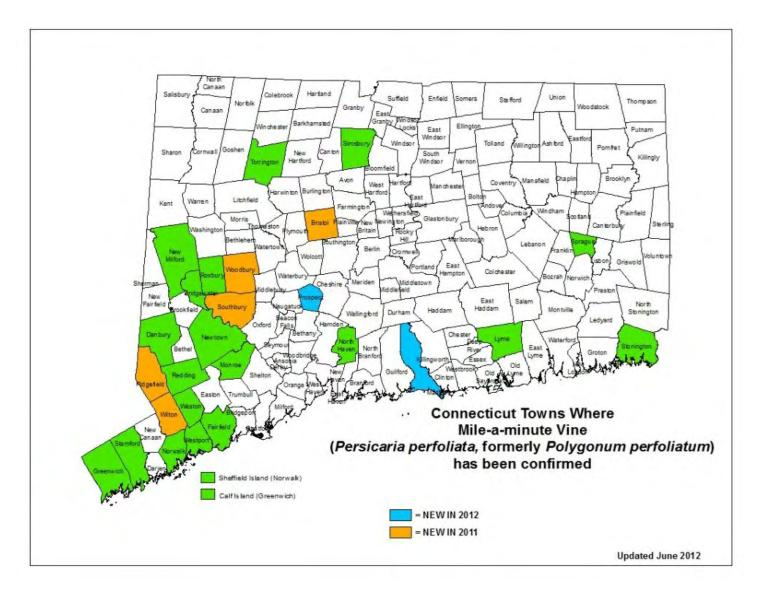


### Distribution of MAM



EDDMapS. 2012. Early Detection & Distribution Mapping System. The University of Georgia -Center for Invasive Species and Ecosystem Health. Available online at <u>http://www.eddmaps.org/</u> Accessed July 19, 2012.

CAES- Plant Science Day 2012



### http://www.hort.uconn.edu/mam/index.html



CAES- Plant Science Day 2012

### Mile-A-Minute in CT





# Contamination of mulch piles, hay, container plantings can lead to inadvertent MAM spread











### **Typical MAM Sites**





CAES- Plant Science Day 2012





Development of the Biological Control Program for MAM

- Initiated by Dr. Richard Reardon, USDA Forest Service, with the Chinese Academy of Sciences and the University of Delaware in 1996
- Out of 17 potential candidate species from China & Japan, *Rhinoncomimus latipes* emerged as the safest and best candidate for introductions in eastern USA
- Weevils were collected from Hunan, south central China and mass-reared in NJ



www.ct.gov/caes

 Careful non-target assessments eg. native *Persicaria* spp and other related species were performed in USA and China



- Final Environmental Assessment permitting first field releases of *R. latipes* in 2004 in DE and NJ
- R. latipes has been released in 11 states

www.ct.gov/caes

### **Host Specificity**

Host specificity is critical to avoid nontarget impacts to native *Persicaria* spp. and other spp. Adult weevils will not lay eggs on other species and larvae can only survive on MAM. MAN



M Arrowleaf tearthumb (native)



### *Rhinoncomimus latipes* (Coleoptera:Curculionidae)





### Biology & life cycle of R. latipes

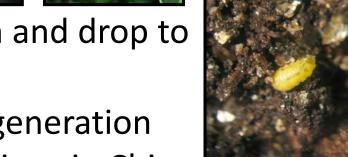
- Adults feed on youngest leaves, flowers and buds of MAM and are very host specific
- Eggs are laid on undersides of leaves and on the stem and plant capitula of MAM
- Larvae hatch, bore into first node in stem and enter stem to feed













- When mature, they leave the stem and drop to soil to pupate
- New adults emerge from the soil: generation time is approx. 26 days; >2 generations in China
- Adults overwinter and can live about a year

### Weevil Impacts on MAM

- Preferential feeding by adult weevils on new growing tips impacts fruit and seed production
- Larvae are stem feeders weakening the plant and stunting growth;
- Stacked nodes often indicate impact
- In PA, weevils dispersed 7-18 miles from nearest releases in 3 years, increased populations by 2-5x, significantly decreased MAM seed clusters, apical growth and seedling densities in 3 years (Lake 2011)






### Mass rearing at Phillip Alampi Beneficial Insect Laboratory, NJDA








Artificial diets for weevils developed in collaboration with Dr. Allen Cohen of North Carolina State **University** induced robust adult R. latipes feeding and high survival on diet only for many weeks in CT

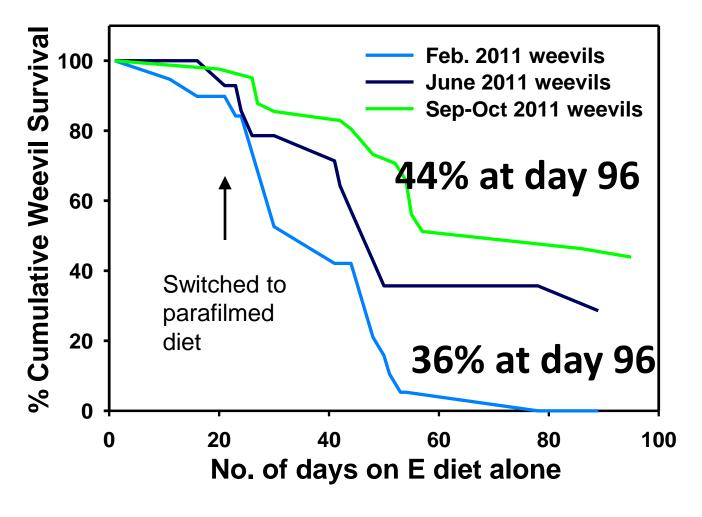


Diets allowed weevil adults to survive without MAM foliage with no negative effects on subsequent feeding or reproduction



CAES- Plant Science Day 2012

### 2011-2012 Adult Survival on Diet



### Diet sustained weevils prior to releases in the field



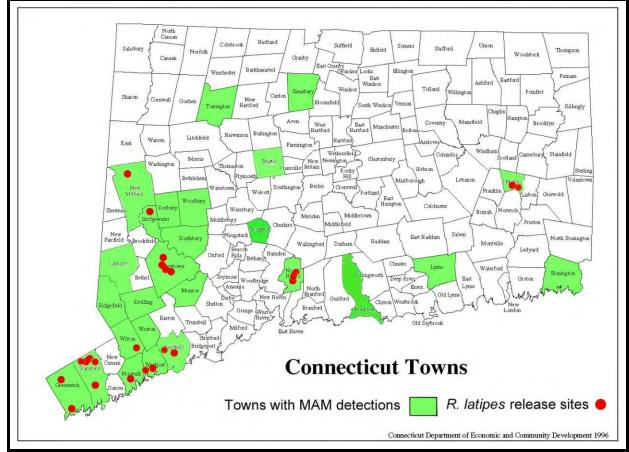


This diet may promote laboratory storage survival of mass-reared weevils over the winter





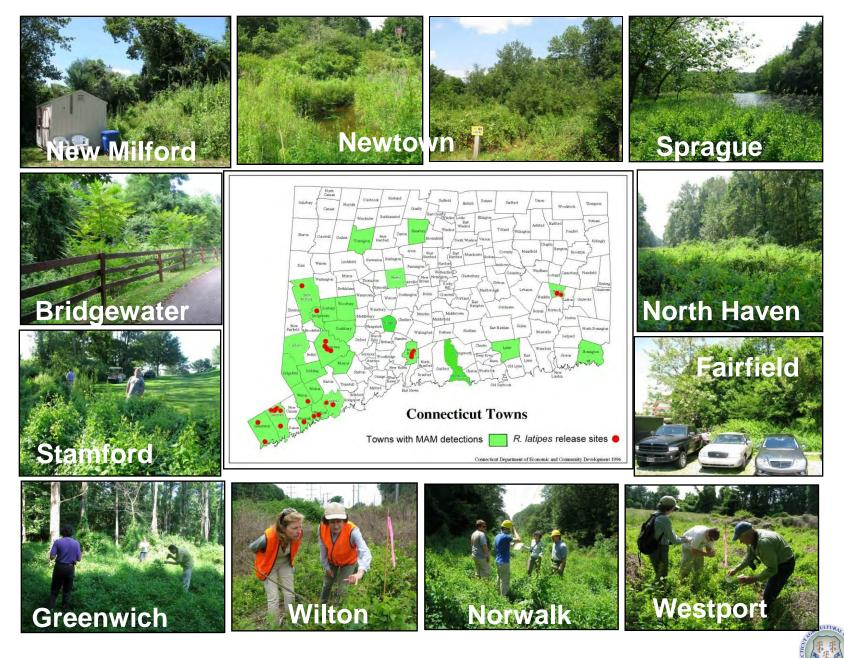
### Releases of *R. latipes* in CT: 2009-2012



## Over 23,000 weevils have been released in 11 towns at 24 locations



CAES- Plant Science Day 2012



www.ct.gov/caes

### Releasing weevils in CT

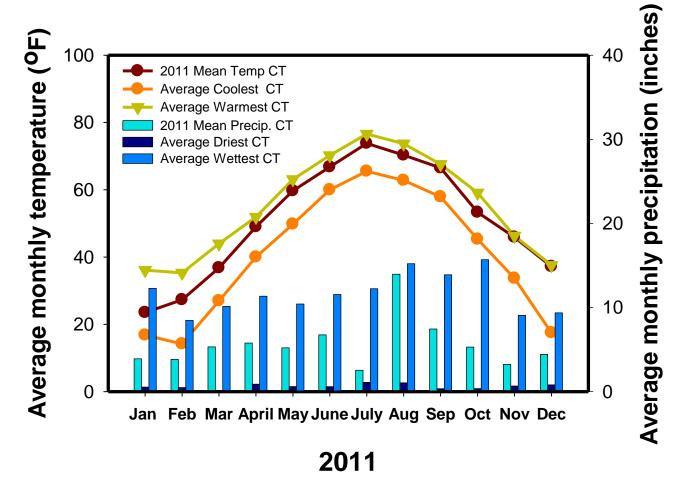




### MAM suppression 2009-2011



### Weather in CT in 2011



Data derived from Northeast Regional Climate Center, Cornell University



### A year of weather extremes

- Heavy spring flooding from snow melt
- Above normal rainfall every month from Jan.-Nov: 2011 was the wettest year in CT on record with annual precipitation of 69.1"
- Above normal temperatures from April Dec 2011; a very hot year (107/117 overall)
- Hot and dry July; overall very warm, wet conditions which accelerated MAM growth
- Tropical Storm Irene devastated riparian sites in late August; then remnants of Tropical Storm Lee in early September
- Early snowstorm in late October



# Flooding and storm damage in several release sites in 2011





CAES- Plant Science Day 2012

### **Quinnipiac River State Park**



www.ct.gov/caes

### Flooding dispersed MAM seeds



...some weevils were recovered in flooded sites, but impact on populations is largely unknown



# Estimating weevil populations: 5 minute weevil counts outside release centers

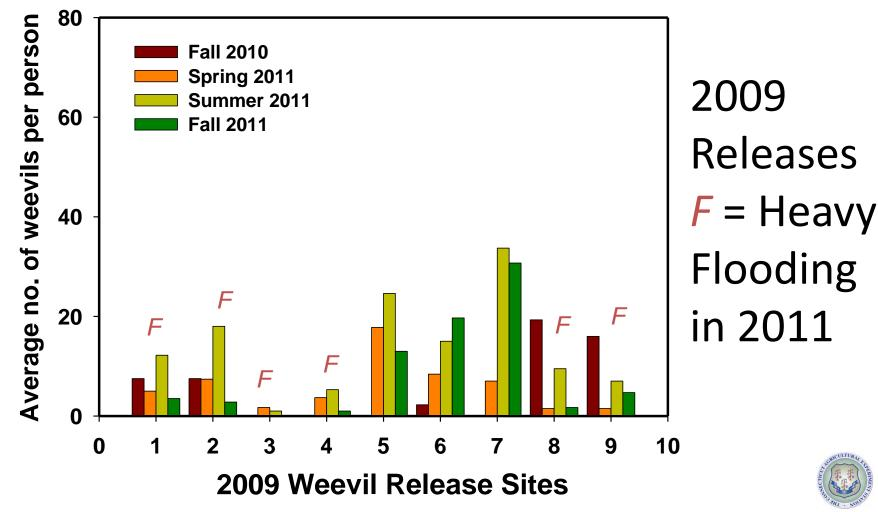




CAES- Plant Science Day 2012

### Site differences in weevil populations

**Counts of weevils outside release centers** 

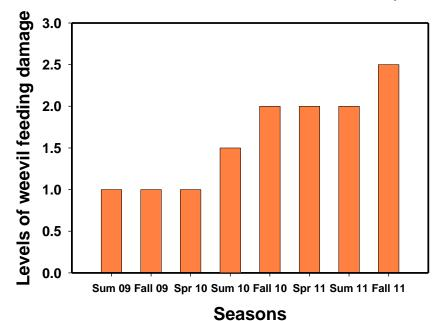


CAES- Plant Science Day 2012

www.ct.gov/caes

### Newtown Damage Levels

Newtown Middleton Road: Release of 1000 July 2009







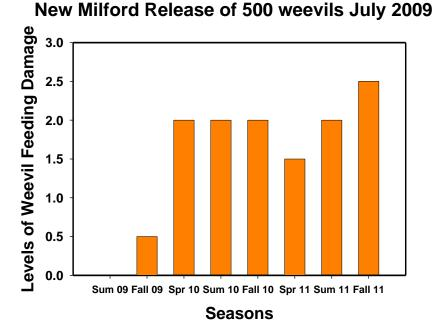






CAES- Plant Science Day 2012

### New Milford Damage Levels







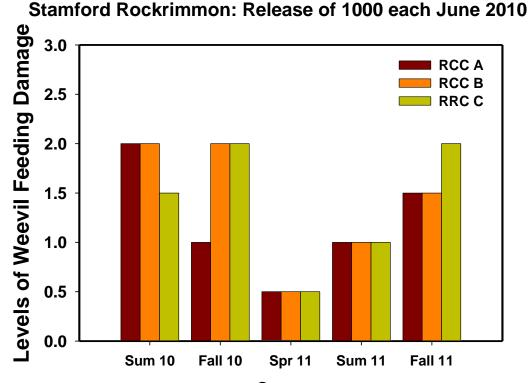
CAES- Plant Science Day 2012







### Stamford Damage Levels











### Weevil activity continues into October until frost





CAES- Plant Science Day 2012

### **Concluding remarks**

- Weevils have adapted and survived 2 extreme winters in CT; a mild winter has increased overwintering survival in 2012
- Weevils are dispersing a minimum of 0.5-2 miles from nearest release sites
- Activity and damage appears highest in sunny drier sites. In spite of continual rain throughout 2011, weevils did well in such sites
- Flooding in 2011 had major diluting impacts on weevil populations; some adults survived but flooding may have affected survival of soil pupating larvae



### Many thanks to MAM Cooperators

- Zach Donais (CAES)
- Andrew Brown, Mary Conklin, Logan Senack (UCONN)
- Jenni Desio, Tom Dorsey, Mark Mayer; NJDA PABIL
- Kathleen Nelson; Mad Gardeners LLC
- Ann Astarita; Trout Unlimited
- Aleksandra Moch; Greenwich Environmental Analyst
- Karen Dixon; Audubon Greenwich
- Rob Sibley; Town of Newtown
- Tim Currier & Annie Stiefel; Sticks & Stones Farm
- Peter Picone & Lori Lindquist ; CT DEEP
- Ken Ruel and Joe Adkins; Spectra Energy
- Doug Pistawka, Connecticut Light & Power
- Tony Girardi, Rockrimmon Country Club, Stamford
- Mrs. Whittingham, Stamford
- Alicia Mozian, Town of Westport and Milan Bull, Connecticut Audubon
- Summit Auto, Fairfield

Images by Carole Cheah



### Acknowledgments MAM Funding



**USDA** Forest Service Northeastern Area State & Private Forestry Forest Health Technology **Enterprise Team** and USDA APHIS PPQ





Carole Cheah Department of Entomology Valley Laboratory 153 Cook Hill Road Windsor, CT 06095



Phone: 860.683.4980 Email: <u>Carole.Cheah@ct.gov</u> Website: <u>www.ct.gov/caes</u>

