DOI: 10.1089/vbz.2008.0146

# Genetic Variation Associated with Mammalian Feeding in *Culex pipiens* from a West Nile Virus Epidemic Region in Chicago, Illinois

Shaoming Huang,<sup>1</sup> Gabriel L. Hamer,<sup>2</sup> Goudarz Molaei,<sup>1</sup> Edward D. Walker,<sup>3</sup> Tony L. Goldberg,<sup>4</sup> Uriel D. Kitron,<sup>5</sup> and Theodore G. Andreadis<sup>1</sup>

#### **Abstract**

Mosquitoes of the Culex pipiens complex are important vectors of West Nile virus in the United States. We examined the genetic variations of Cx. pipiens mosquitoes from Chicago, Illinois that were determined to be principally ornithophilic but exhibited a relatively higher inclination for mammalian hosts including humans. Microsatellite analysis of 10 polymorphic markers was performed on 346 engorged Cx. pipiens specimens with identified avian or mammalian blood meals. Our results indicated that there were no significant differences in allelic richness, the pattern of conformity to Hardy-Weinberg equilibrium, and linkage disequilibrium, nor was there overall genetic differentiation between specimens with avian- and mammalian-derived blood meals. However, Cx. pipiens form pipiens with mammalian- (including human-) derived blood meals had significantly higher ancestry (p < 0.001) and proportion of hybrids (p < 0.01) from the Cx. pipiens form molestus (population from New York City) than did those with avian-derived blood meals. By contrast, there were no significant differences in the ancestry (p > 0.05) and the proportion of hybrids (p > 0.05) from Cx. quinquefasciatus (population from Harris Country, Texas). No temporal genetic variation was detected in accordance with the observation that there was no shift in blood feeding from birds to mammals. The results of this study in conjunction with regional host-feeding behavior suggest that the probability of genetic ancestry from Cx. pipiens f. molestus may predispose mosquitoes to feed more readily on mammals; however, the genetic mechanisms are unknown.

**Key Words:** Microsatellite analysis—Hybrid ancestry—Host-feeding behavior—*Cx. pipiens* form pipiens—*Cx. pipiens* form molestus.

## Introduction

West Nile virus (WNV) continues to be the major mosquito-borne arbovirus in the United States since its discovery in New York City in 1999 (Lanciotti et al. 1999). The Chicago suburban area (Cook County, IL) has experienced high levels of virus activity with accompanying human cases, ranking Illinois the first and second in the United States in 2002 and 2005, respectively (Illinois Department of Public Health: http://www.idph.state.il.us/envhealth/wnv. htm). The mosquito *Cx. pipiens* (L.) has been implicated as the principal enzootic and epidemic vector in this region based upon incriminating evidence including: local abundance (Lampman et al. 2006), high prevalence of infection,

diverse feeding on avian and mammalian hosts including humans (Hamer et al. 2008a), and vector competence (Sardelis et al. 2001, Turell et al. 2001, 2005).

Host-feeding pattern studies indicate that populations of *Cx. pipiens* from the northeastern United States are principally ornithophilic (Apperson et al. 2002, Molaei et al. 2006), whereas populations from the southeast (Apperson et al. 2004, Savage et al. 2007), mid-Atlantic (Kilpatrick et al. 2006), and upper midwest (Hamer et al. 2008a) are more mammalophilic in nature. The underlying bases for these apparent variations are poorly understood. One hypothesis suggests that varying degrees of introgression between aboveground *Cx. pipiens* form pipiens and the underground *Cx. pipiens* form molestus, which is reported to be highly

<sup>&</sup>lt;sup>1</sup>The Connecticut Agricultural Experiment Station, New Haven, Connecticut.

<sup>&</sup>lt;sup>2</sup>Department of Fisheries and Wildlife, Michigan State University, East Lansing, Michigan.

<sup>&</sup>lt;sup>3</sup>Department of Microbiology and Molecular Genetics, Michigan State University, East Lansing, Michigan.

<sup>&</sup>lt;sup>4</sup>Department of Pathobiological Sciences, University of Wisconsin, Madison, Wisconsin.

<sup>&</sup>lt;sup>5</sup>Department of Environmental Studies, Emory University, Atlanta, Georgia.

638 HUANG ET AL.

mammalophilic and aggressive human biter (Harbach et al. 1984), is an important contributing factor (Spielman 2001, Fonseca et al. 2004). Indeed, microsatellite analysis has demonstrated that the U.S. *Cx. pipiens* populations contain a relatively large number of hybrids with signatures of European forms of pipiens and molestus (Fonseca et al. 2004). However, in an examination of populations from the northeastern United States, the number of hybrids was shown to be considerably lower when a U.S. population of *Cx. pipiens* f. molestus from New York City was used to identify hybrids (Huang et al. 2008).

Microsatellite genotyping and blood meal analyses of engorged mosquitoes from Washington DC and Maryland, suggest that the probability of ancestry from *Cx. pipiens* f. molestus may influence the probability of feeding of *Cx. pipiens* on humans (Kilpatrick et al. 2007). Such studies on the genetic predisposition and its relevance to the hostfeeding behavior of *Cx. pipiens* from the metropolitan Chicago area have not been conducted. The current research initiative was undertaken to examine genetic variations among a relatively large number of blood-fed mosquitoes acquiring blood meals from avian and/or mammalian hosts in order to examine the potential influence of introgressions in the host-feeding behavior of *Cx. pipiens* in this region for the first time.

#### **Materials and Methods**

Details on mosquito collection at study sites in metropolitan Chicago and blood-meal identification are described elsewhere (Hamer et al. 2008b). The sample included 346 *Cx. pipiens* f. pipiens mosquitoes, identified to species by polymerase chain reaction (Hamer et al. 2008b) including 254 that had fed on birds and 92 on mammals. Of these, 91 specimens with avian- and 55 with mammal-derived blood meals were collected in 2005 (Hamer et al. 2008a) and the remainder in 2006 (Hamer et al. 2009). Specimens with human-derived blood accounted for 85.9% of the mosquitoes that had fed on mammals. To examine introgressions in the *Cx. pipiens* pop-

ulation in Chicago, an underground population of *Cx. pipiens* f. molestus from New York City (48 specimens) (Huang et al. 2008) and a population of *Cx. quinquefasciatus* Say from Harris County, Texas (48 specimens) (Molaei et al. 2007) were included in the analysis for comparison.

Mosquitoes were genotyped at 10 previously characterized, polymorphic microsatellite loci (Keyghobadi et al. 2004, Smith et al. 2005), including CxpGT9 F2/R, CxpGT12 F2/R2, CxpGT4 F/R, CxpGT40 F/R, CxpGT46 F/R, CxpGT51 F/R, CQ11 F2/R3, CxqGT4 F3/R, CxqGT6b F/R, and CxqTri4 F/R. Microsatellite loci were amplified and resultant allele sizes determined as described previously (Huang et al. 2008).

Allelic richness was estimated per locus per sample and adjusted to account for uneven sample size by a rarefaction procedure implemented in FSTAT 2.9.3.2 (Goudet 2001). Evaluations of Hardy-Weinberg equilibrium, linkage disequilibrium and fixation indices,  $F_{ST}$  and  $R_{ST}$ , were carried out as described in an earlier study (Huang et al. 2008). Genetic introgressions were analyzed by Bayesian clustering implemented in the software STRUCTURE 2.2 (Pritchard et al. 2000) with the models of admixture and independent allele frequency. The analyses were performed with 100,000 "burn-in" steps followed by 1,000,000 Markov chain Monte Carlo repetitions. Because populations of Cx. pipiens f. molestus and Cx. quinquefasciatus were genetically distinct from each other and from Cx. pipiens f. pipiens here and elsewhere (Fonseca et al. 2004, Kent et al. 2007, Huang et al. 2008), the cluster value was designated as K = 3 rather than determined by averaging the log Pr(X | K) (the probability of individual X belong to cluster K) across runs (Pritchard et al. 2000). The analysis was conducted 10 times to ensure consistency. Program Distruct (Rosenberg 2004) was used to graphically portray individual cluster coefficients generated by STRUCTURE 2.2. Individuals with membership coefficient (the fraction of an individual's genome with ancestry in the cluster) equal to or greater than 0.05 from more than one cluster were considered hybrids.

Table 1. Comparison of Genetic Diversity at the 10 Microsatellite Loci between *Culex pipiens*Mosquitoes That Fed on Birds and Humans

	Cx. pipiens fed on birds $(2N = 508)$				Cx. pipiens fed on mammals $(2N = 184)$			
Locus	Allele no.	$H_{E}$	H <sub>O</sub>	$F_{IS}$	Allele No.	$H_{E}$	H <sub>O</sub>	$F_{\rm IS}$
CxqTri4 F/R	5 (4.9)	0.57	0.53	0.06	5 (5.0)	0.54	0.55	-0.02
CxqGT6b F/R	7 (5.3)	0.71	0.67	0.05	6 (5.0)	0.70	0.62	0.10
CxqGT4 F3/R	8 (5.9)	0.25	0.17	0.31	5 (4.0)	0.24	0.21	0.14
CQ11 F2/R3	13 (10.5)	0.73	0.25	0.63	10 (10.0)	0.75	0.30	0.57
CxpGT12 F2/R2	9 (8.6)	0.69	0.58	0.14	9 (10.0)	0.65	0.47	0.28
CxpGT4 F/R	9 (10.7)	0.74	0.69	0.08	8 (12.9)	0.73	0.67	0.08
CxpGT9 F2/R	15 (15.6)	0.85	0.81	0.05	12 (13.0)	0.89	0.77	0.11
CxpGT40 F/R	24 (24)	0.72	0.60	0.16	18 (23.6)	0.777	0.67	0.12
CxpGT46 F/R	20 (20.7)	0.88	0.71	0.09	17 (17.9)	0.87	0.61	0.26
CxpGT51 F/R	28 (29.2)	0.89	0.89	-0.02	22 (24.0)	0.89	0.90	-0.02
Average	13.8 (13.5)	0.70	0.59	0.16	11.2 (12.5)	0.70	0.58	0.16
S. E.	2.5 (2.7)	0.05	0.07	0.06	1.9 (2.3)	0.06	0.06	0.05

Numbers in bold indicate significant heterozygote deficiency after sequential Bonferroni correction (p < 0.05). Allele numbers in parentheses represent those adjusted to account for uneven sample size according to the rarefaction method. N, numbers of specimen genotyped;  $H_E$ , expected heterozygosity;  $H_O$ , observed heterozygosity;  $F_{IS}$ , inbreeding coefficient; S. E., standard error.

Table 2. Genetic Distances at 10 Microsatellite Loci

	Cx. quinquefasciatus	Cx. pipiens f. pipiens fed on birds	Cx. pipiens f. pipiens fed on mammals	Cx. pipiens <i>f. molestus</i>
Cx. quinquefasciatus Cx. pipiens f. pipiens fed on birds	0.3453	0.2726	<b>0.2874</b> 0.0012	0.4940 0.1897
Cx. pipiens f. pipiens fed on mammals	0.3522	0.0001		0.1843
Cx. pipiens f. molestus	0.4970	0.1951	0.1797	

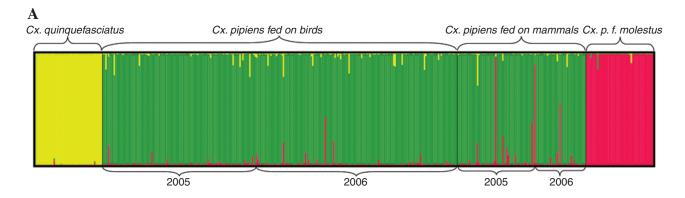
Numbers above the diagonal are  $F_{ST}$  values and those below the diagonal are  $R_{ST}$  values. Numbers in bold are significant (p < 0.001) after sequential Bonferroni correction.

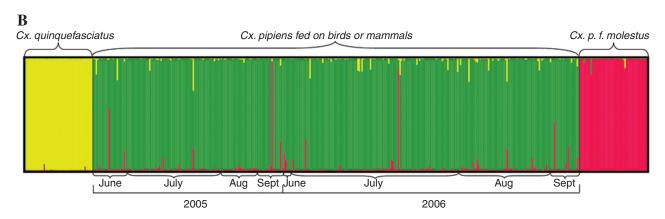
#### Results

Microsatellite analyses of 346 *Cx. pipiens* using 10 polymorphic markers revealed that there were no significant differences in allelic richness between *Cx. pipiens* with avianand mammalian-derived blood meals both before and after adjustment for uneven sample size (Table 1). Deviations from Hardy-Weinberg equilibrium were observed in six markers (Table 1); however, the patterns of conformity were

not different between Cx. pipiens with avian- and mammalian-derived blood meals. No significant tests for linkage disequilibrium were observed in all the locus pairs after sequential Bonferroni correction. Pairwise  $F_{\rm ST}$  and  $R_{\rm ST}$  values indicated that there was no overall genetic differentiation between the Cx. pipiens f. pipiens that had fed on birds and mammals (Table 2).

Results of Bayesian clustering indicated that *Cx. pipiens* f. pipiens, *Cx. pipiens* f. molestus, and *Cx. quinquefasciatus* were





**FIG. 1.** Bayesian clustering analysis of *Culex pipiens* f. pipiens collected from Chicago suburban area. The yellow, green, and red colors represent *Cx. quinquefasciatus*, *Cx. pipiens* f. pipiens, and *Cx. pipiens* f. molestus cluster, respectively. Each mosquito is represented by a thin vertical line partitioned into three colored segments corresponding to the individual's estimated ancestry in the three clusters. Mosquito populations and groups are separated by vertical black lines. (**A**) Genetic comparison between *Cx. pipiens* mosquitoes fed on avian and mammalian hosts. (**B**) Analysis of seasonal shift in genetic composition in engorged *Cx. pipiens* mosquitoes. *Culex pipiens* f. pipiens mosquitoes collected in each year are arranged in temporal order from June to October.

640 HUANG ET AL.

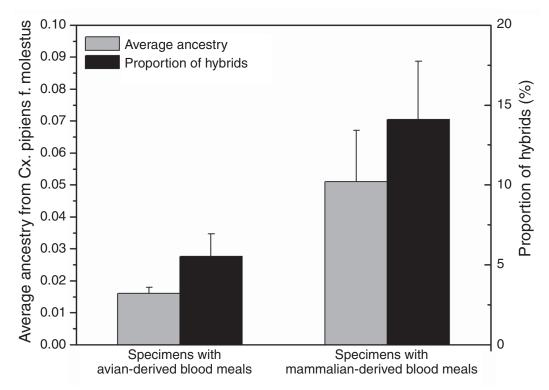
genetically distinct entities (Fig. 1A), as indicated by the  $F_{ST}$ and  $R_{ST}$  values as well (Table 2). Furthermore, a pattern of asymmetric gene flow was evident from Cx. pipiens f. molestus and Cx. quinquefasciatus populations to Cx. pipiens f. pipiens population (Fig. 1A). This apparent unidirectional introgression from Cx. pipiens f. molestus resulted in significant ancestry variation in the Cx. pipiens f. pipiens population. On average, Culex pipiens f. pipiens mosquitoes that had fed on mammals had significantly higher ancestry (p <0.001), and there was a greater proportion of hybrids (p <0.01) from Cx. pipiens f. molestus than those that fed on birds (Figs. 1A, 2). Three specimens of Cx. pipiens f. pipiens with mammalian-derived blood and none with avian-derived blood had molestus ancestry greater than 0.5, a value theoretically denoting half proportion of the genome is derived from the parental population.

No significant differences either in ancestry (Fig. 1A; average ancestry difference =  $0.003 \pm 0.002$ , p > 0.05) or in proportion of hybrids (proportion test: proportion difference =  $0.06 \pm 0.03$ , p > 0.05) from Cx. quinquefasciatus were observed between mosquitoes that fed on birds and mammals. Additionally, the Bayesian clustering analysis showed no seasonal changes in proportion of Cx. pipiens f. molestus and Cx. quinquefasciatus ancestries nor in hybrid percentages (Fig. 1B).

#### **Discussion**

The present microsatellite analysis of genetic variation in a relatively large sample of blood fed *Cx. pipiens*, the principal vector of WNV in metropolitan Chicago (Hamer et al. 2008a, 2008b, 2009), suggests the importance of population substructure to bird or mammal host selection. Specifically, our results document a significant association between molestus hybrid ancestry in individuals and the presence of mammalian blood, reinforcing an earlier proposition that host selection by *Cx. pipiens* mosquitoes is influenced by genetic predisposition (Kilpatrick et al. 2007).

Considerable geographic variation in host selection patterns of Cx. pipiens populations from various regions in the United States has been reported (Apperson et al. 2002, 2004, Molaei et al. 2006, Savage et al. 2007, Hamer et al. 2008a). In the northeastern United States, most (>94%) blood meals were from birds (Apperson et al. 2002, Molaei et al. 2006). However, recent studies in more southerly and midwestern regions showed that a substantial number of individuals had fed on mammals, including humans: Washington DC and Maryland (13%) (Kilpatrick et al. 2006), Chicago (22.4%) (Hamer et al. 2008a), Tennessee (24%) (Apperson et al. 2004), and New Jersey (38%) (Apperson et al. 2004). Although no significant differences in genetic structure and degrees of hybridization were found among populations predominantly feeding on birds in the northeast (Huang et al. 2008), higher fractions of molestus ancestry were detected in the populations with a substantially greater percentage of mammalian-derived blood meals, particularly human, from Washington DC and Maryland (Kilpatrick et al. 2007). In our study, Cx. pipiens specimens with mammalian-derived blood meals had a significantly higher proportion of molestus ancestry, suggesting an underlying genetic basis for mammalian versus avian host selection. Although the genetic mechanism is unknown, it would be of value to determine if it is a selectable phenotype, albeit likely a complex one.



**FIG. 2.** Analysis of ancestry and hybrid proportion in engorged *Culex pipiens* f. pipiens mosquitoes with avian- and mammalian-derived blood from *Cx. pipiens* f. molestus. Average ancestry and hybrid proportion were plotted on the Y-axes to the left and right, respectively.

Because Cx. pipiens has been indicted as the sole (i.e., enzootic, epizootic, and bridge) vector of West Nile virus in the Chicago region (Hamer et al. 2008a), an analysis of the mechanisms influencing feeding on birds (virus amplifying hosts) and mammals (especially, humans) is warranted. Bridging transmission by this species would require flexibility in the phenotype, such that an earlier feeding on a viremic bird was followed by a later feeding on a human. Field evidence for a virus-infected Cx. pipiens feeding on a human has recently been published (Hamer et al. 2008a). Our data suggest that such a link is not accompanied by a seasonal shift to Cx. pipiens with marked molestus ancestry (Fig. 1B). Earlier reports on the blood-feeding behavior of several mosquito species indicate a temporal shift from avian to mammalian hosts, or from a number of avian species to different birds (Tempelis et al. 1965, 1967, Edman and Taylor 1968). A recent study by Kilpatrick et al. (2007) also made note of genetic determinants for a seasonal change in host-feeding of Cx. pipiens from avian to mammalian hosts (particularly humans) as determined by microsatellite analysis of engorged females collected from Washington DC and Maryland. However, the genetic composition showed no correlated seasonal trend. A seasonal shift from mostly American robin, a major host species to other birds, has also been reported in Connecticut (Molaei et al. 2006), but analyses of unengorged populations from the region showed no temporal population differentiation nor changes in molestus ancestry or hybrid percentages (Huang et al. 2008). Cx. pipiens from Chicago was shown to exhibit a similar pattern of decline in feeding on American robin followed by an increase in feeding on other bird species, particularly house sparrow, though no seasonal shift from bird-to-mammal feeding was noticed (Hamer et al. 2009). Our genetic analyses on the same populations did not reveal temporal changes in ancestries or hybrid percentages from Cx. pipiens f. molestus and Cx. quinquefasciatus. Host availability and abundance could potentially play a significant role in seasonal variations in host-feeding behavior, but further investigations are required to more precisely evaluate the contributions of these as well as other (e.g., genetic) factors.

Attempts to associate the pronounced mammalian blood-feeding behavior of Cx. pipiens with genetic composition are based on the occurrence of possible hybridization between the ornithophilic Cx. pipiens f. pipiens and the mammalophilic *Cx. pipiens* f. molestus. The latter form has been shown to be an aggressive human biter in Europe (Harbach et al. 1984). However, the feeding preference and geographic distribution of molestus populations in the United States have not been thoroughly investigated. The feeding behavior of hybrid populations has only been studied in a mixed population containing both forms in Boston, Massachusetts (Spielman 1964, 2001), where 6 of 353 mosquitoes (1.7%) were reportedly heterozygotes for autogeny (Spielman 1964), consistent with low degrees of hybridization demonstrated in other Cx. pipiens populations in northeastern United States (Huang et al. 2008). However, 3 of 9 and 6 of 13 human-biting mosquitoes were identified as heterozygotes in the aforementioned studies (Spielman 1964, 2001). Our results further indicate a positive correlation between genetic ancestry and mammalian blood-feeding behavior in Cx. pipiens. Collectively, the limited extent of hybridization between

*Cx. pipiens* f. pipiens and *Cx. pipiens* f. molestus can be considered a contributing genetic factor that may influence host-feeding behavior.

We did not identify an association between Cx. quinquefasciatus ancestry and mammalian blood-feeding by Cx. pipiens f. pipiens. This was most likely due to the locations of our collection sites (41° 42′ N) that were well beyond the recognized sympatric zone (36° N and 39° N latitude), where Cx. pipiens f. pipiens and Cx. quinquefasciatus extensively hybridize (Barr 1957, Urbanelli et al. 1997). A recent study on mosquitoes collected from Champaign, Illinois (40° 05′ N), which is approximately 160 km south of our sampling sites, detected 7.5% hybrids by DV/D ratio (that is the relative positions of the dorsal [D] and ventral [V] arms of male phallosome), suggesting that the hybridization zone may be wider than previously thought (Sanogo et al. 2008). Our microsatellite analysis detected approximately 5.5% hybrids, which may represent a gradient penetration of Cx. quinquefasciatus alleles into the northern edge along the north-south axis. Blood-meal analysis of Cx. pipiens complex mosquitoes from Memphis, Tennessee did not reveal greater mammalian blood-feeding among hybrids of Cx. pipiens and Cx. quinquefasciatus (Savage et al. 2007), and the impact of hybridization was not assessed.

In conclusion, our microsatellite analyses indicate the presence of heterogeneity in the *Cx. pipiens* population. Our results also suggest that the probability of genetic ancestry from *Cx. pipiens* f. molestus may predispose mosquitoes to feed more readily on mammals, although the genetic mechanisms are not known. The impact of extensive gene flow on the population structure of this species and its implications for blood-feeding behavior and vectorial capacity merit further investigation. These studies will help clarify the role that *Cx. pipiens* plays in both enzootic and epidemic transmission of arboviruses including WNV.

#### **Acknowledgments**

We would like to express our gratitude to Dr. Gisella Caccone and Carol Mariani of Yale Molecular Systematics and Conservation Genetics Laboratory for technical support, and to our staff, Michael Thomas and John Shepard, for collecting *Cx. pipiens* f. molestus.

### **Disclosure Statement**

Funding for this research was provided in part by Laboratory Capacity for Infectious Diseases Cooperative Agreement Number U50/CCU6806-01-1 from the Centers for Disease Control and Prevention, United States Department of Agriculture (USDA) Specific Cooperative Agreement Number 58-6615-1-218, USDA-administered Hatch funds CONH00768 to the Connecticut Agricultural Experiment Station, multistate USDA Agricultural Experiment Station project NE-507, and National Science Foundation Ecology of Infectious Diseases grant 04-29124.

No competing financial interests exist.

### References

Apperson, CS, Harrison, BA, Unnasch, TR, Hassan, HK, et al. Host-feeding habits of *Culex* and other mosquitoes (Diptera: Culicidae) in the Borough of Queens in New York City, with 642 HUANG ET AL.

- characters and techniques for identification of *Culex* mosquitoes. J Med Entomol 2002; 39:777–785.
- Apperson, CS, Hassan, HK, Harrison, BA, Savage, HM, et al. Host feeding patterns of established and potential mosquito vectors of West Nile virus in the eastern United States. Vector Borne Zoonotic Dis 2004; 4:71–82.
- Barr, AR. The distribution of *Culex p. pipiens* and *C. p. quinque-fasciatus* in North America. Am J Trop Med Hyg 1957; 6:153–165.
- Edman, JD, Taylor, DJ. *Culex nigripalpus*: seasonal shift in the bird-mammal feeding ratio in a mosquito vector of human encephalitis. Science 1968; 161:67–68.
- Fonseca, DM, Keyghobadi, N, Malcolm, CA, Mehmet, C, et al. Emerging vectors in the *Culex pipiens* complex. Science 2004; 303:1535–1538.
- Goudet, J. FSTAT, a program to estimate and test gene diversities and fixation indices (version 2.9.3). Available from http://www.unilch/izea/softwares/fstathtml, Updated from Goudet (1995) 2001.
- Hamer, GL, Kitron, U, Goldberg, TL, Brawn, JD, et al. Host selection by *Culex pipiens* mosquitoes and West Nile Virus amplification. Am J Trop Med Hyg 2009;268–278.
- Hamer, GL, Kitron, UD, Brawn, JD, Loss, SR, et al. Culex pipiens (Diptera: Culicidae): a bridge vector of West Nile virus to humans. J Med Entomol 2008a; 45:125–128.
- Hamer, GL, Walker, ED, Brawn, JD, Loss, SR, et al. Rapid amplification of West Nile virus: The role of hatch-year birds. Vector Borne Zoonotic Dis 2008b; 8:57–68.
- Harbach, RE, Harrison, BA, Gad, AM. Culex (Culex) molestus Forskal (Diptera: Culicidae): neotype designation, description, variation, and taxonomic status. Proc Entomol Soc Wash 1984; 86:521–542.
- Huang, S, Molaei, G, Andreadis, TG. Genetic insights into the population structure of *Culex pipiens* (Diptera: Culicidae) in the northeastern United States by using microsatellite analysis. Am J Trop Med Hyg 2008; 79:518–527.
- Kent, RJ, Harrington, LC, Norris, DE. Genetic differences between *Culex pipiens* f. molestus and *Culex pipiens pipiens* (Diptera: Culicidae) in New York. J Med Entomol 2007; 44: 50–59.
- Keyghobadi, N, Matrone, MA, Ebel, GD, Kramer, LD, et al. Microsatellite loci from the northern house mosquito (*Culex pipiens*), a principal vector of West Nile virus in North America. Mol Ecol Notes 2004; 4:20–22.
- Kilpatrick, AM, Daszak, P, Jones, MJ, Marra, PP, et al. Host heterogeneity dominates West Nile virus transmission. Proc Biol Sci 2006; 273:2327–2333.
- Kilpatrick, AM, Kramer, LD, Jones, MJ, Marra, PP, et al. Genetic influences on mosquito feeding behavior and the emergence of zoonotic pathogens. Am J Trop Med Hyg 2007; 77:667–671.
- Lampman, R, Slamecka, M, Krasavin, N, Kunkel, K, et al. Culex population dynamics and West Nile virus transmission in east-central Illinois. J Am Mosq Control Assoc 2006; 22:390– 400.
- Lanciotti, RS, Roehrig, JT, Deubel, V, Smith, J, et al. Origin of the West Nile virus responsible for an outbreak of encephalitis in the northeastern United States. Science 1999; 286:2333– 2337.
- Molaei, G, Andreadis, TG, Armstrong, PM, Anderson, JF, et al. Host feeding patterns of *Culex* mosquitoes and West Nile virus

- transmission, northeastern United States. Emerg Infect Dis 2006; 12:468–474.
- Molaei, G, Andreadis, TG, Armstrong, PM, Bueno, R, Jr., et al. Host feeding pattern of *Culex quinquefasciatus* (Diptera: Culicidae) and its role in transmission of West Nile Virus in Harris County, Texas. Am J Trop Med Hyg 2007; 77:73–81.
- Pritchard, JK, Stephens, M, Donnelly, P. Inference of population structure using multilocus genotype data. Genetics 2000; 155: 945–959.
- Rosenberg, NA. Distruct: a program for the graphical display of population structure. Mol Ecol Notes 2004; 4:137–138.
- Sanogo, YO, Kim, CH, Lampman, R, Halvorsen, JG, et al. Identification of male specimens of the *Culex pipiens* complex (Diptera: Culicidae) in the hybrid zone using morphology and molecular techniques. J Med Entomol 2008; 45:203–209.
- Sardelis, MR, Turell, MJ, Dohm, DJ, O'Guinn, ML. Vector competence of selected North American *Culex* and *Coquillettidia* mosquitoes for West Nile virus. Emerg Infect Dis 2001; 7:1018–1022.
- Savage, HM, Aggarwal, D, Apperson, CS, Katholi, CR, et al. Host choice and West Nile virus infection rates in blood-fed mosquitoes, including members of the *Culex pipiens* complex, from Memphis and Shelby County, Tennessee, 2002–2003. Vector Borne Zoonotic Dis 2007; 7:365–386.
- Smith, JL, Keyghobadi, N, Matrone, MA, Escher, RL, et al. Crossspecies comparison of microsatellite loci in the *Culex pipiens* complex and beyond. Mol Ecol Notes 2005; 5:697–700.
- Spielman, A. Studies on autogeny in *Culex pipiens* populations in nature. I. Reproductive isolation between autogenous and anautogenous populations. Am J Hyg 1964; 80:175–183.
- Spielman, A. Structure and seasonality of nearctic *Culex pipiens* populations. Ann N Y Acad Sci 2001; 951:220–234.
- Tempelis, CH, Reeves, WC, Bellamy, RE, Lofy, MF. A three-year study of the feeding habits of *Culex tarsalis* in Kern county, California. Am J Trop Med Hyg 1965; 14:170–177.
- Tempelis, CH, Francy, DB, Hayes, RO, Lofy, MF. Variations in feeding patterns of seven Culicine mosquitoes on vertebrate hosts in Weld and Larimer Counties, Colorado. Am J Trop Med Hyg 1967; 16:111–119.
- Turell, MJ, O'Guinn, ML, Dohm, DJ, Jones, JW. Vector competence of North American mosquitoes (Diptera: Culicidae) for West Nile virus. J Med Entomol 2001; 38:130–134.
- Turell, MJ, Dohm, DJ, Sardelis, MR, O'Guinn, ML, et al. An update on the potential of North American mosquitoes (Diptera: Culicidae) to transmit West Nile virus. J Med Entomol 2005; 42:57–62.
- Urbanelli, S, Silvestrini, F, Reisen, WK, De Vito, E, et al. Californian hybrid zone between *Culex pipiens pipiens* and *Cx. p. quinquefasciatus* revisited (Diptera: Culicidae). J Med Entomol 1997; 34:116–127.

Address correspondence to:
Dr. Theodore G. Andreadis
The Connecticut Agricultural Experiment Station
123 Huntington Street
PO Box 1106
New Haven, CT 06504

*E-mail:* theodore.andreadis@ct.gov