HARTLAND SCHOOL EDUCATOR EVALUATION and DEVELOPMENT 2015-2016

The Hartland School's System for Educator Evaluation and Development (SEED) guidelines are drawn directly from Connecticut's System for Educator Evaluation and Development. The following outline follows the SEED process.

Committee Members

Ronnie Alicata, Middle School ELA
Deb Costolnick, Middle School Science
Anthony Distasio, Superintendent
Nicole Fragione, Grade 4 Teacher & HEA Rep.
Julia Fuller, Math Resource Teacher
Laura Hollingsworth, Principal
Cecilia Kendrick, Grade 5 Teacher & HEA Rep.
Sarah Schackner, Second Grade
Jill Skaret, Middle School ELA/Interventionist
Lauren Valentino, Literacy Specialist

Teacher Evaluation and Development

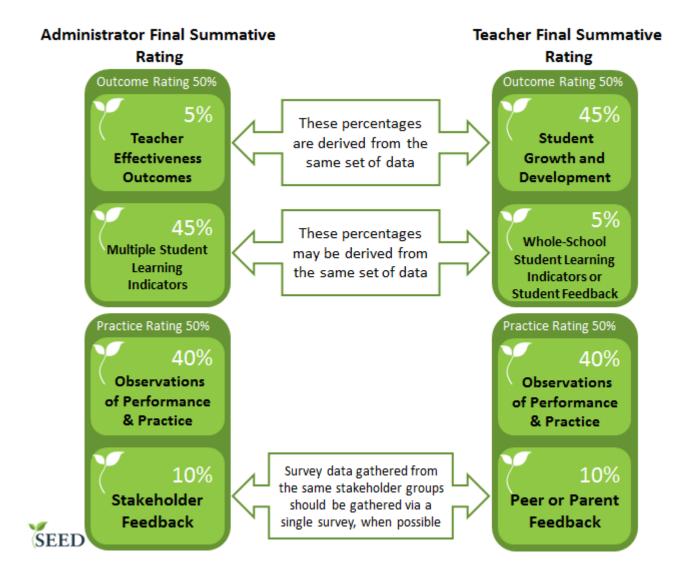
Purpose and Rationale

When teachers succeed, students succeed. Research has proven that no school-level factor matters more to students' success than high-quality teachers and effective leaders. To support our teachers and administrators, we need to clearly define excellent practice and results, give accurate, useful information about educators' strengths and development areas and provide opportunities for professional learning, growth and recognition. The purpose of the new evaluation and support model is to fairly and accurately evaluate educator performance and to help each educator strengthen his/her practice to improve student learning.

Design Principles

- Consider multiple, standard-based measures of performance.
- Emphasize growth over time.
- Promote professional judgment and consistency.
- Foster dialogue about student learning.
- Encourage aligned professional development, coaching and feedback to support teacher growth.
- Ensure feasibility of implementation.

Student learning is a shared responsibility between teachers, administrators and district leaders. The following graphic illustrates the areas of common accountability that connect teacher and administrator evaluation.



Evaluation Framework – Four Components of Teacher Effectiveness

- Teacher Practice Related Indicators: an evaluation of the core instructional practices and skills that positively affect student learning. This category is comprised of two components:
 - Observation of teacher performance and practice (40%) as defined in the Common Core of Teaching (CCT) Rubric for Effective Teaching 2014, which articulates five domains and seventeen indicators of teacher practice
 - o Parent feedback (10%) as determined by teachers' Parent Feedback Goal
- Student Related Indicators
 - Student growth and development (45%) as determined by the teacher's student learning objectives (SLO's) and associated indicators of academic growth (IAGDs)
 - O School-wide student learning indicators (5%) as determined by the school's Student Performance Index (SPI). Hartland School will conduct the Smarter Balanced Assessment Consortium's Field Test (SBAC-FT) and therefore will not have an SPI. Further, teacher and administrator SLOs will not include CMT data through the 2014-2015 school year, with the potential exception of grades 5 and 8.

Scores from each of the four components will be combined to produce a summative performance rating designation of Exemplary, Proficient, Developing or Below Standard. The performance levels are defined as:

- Exemplary Substantially exceeding indicators of performance.
- Proficient Meeting all indicators of performance.
- Developing Meeting some indicators of performance.
- Below Standard Not meeting indicators of performance.

Teacher Evaluation Process



^{*}If state test data may have a significant impact on a final rating, a final rating may be revised by September 15 when state test data are available.

Goal Setting and Planning:

Professional development time will be provided in May of each year to establish the following year's building wide Performance and Practice and Parent Feedback goals. Teachers may choose a different Performance and Practice goal in mutual agreement with the principal. Additional time will be allocated throughout the year to review the SEED 2015 process.

Timeframe: Target is October 1; must be completed by October 15

- 1. Orientation on Process To begin the evaluation process, evaluators meet with teachers, in a group or individually, to discuss the evaluation process and their roles and responsibilities within it. In this meeting, they will discuss any school or district priorities that should be reflected in the teacher's Performance and Practice goal and student learning objective (SLO), and they will commit to set time aside for the types of collaboration required by the evaluation process. All teachers will be provided with adequate and appropriate materials on the evaluation process.
- 2. **Teacher Reflection and Goal-Setting** The teacher examines student data, prior year evaluation and survey results, and the (CCT) Rubric for Effective Teaching 2014 to draft a proposed performance and practice focus area, a parent feedback goal, and a student learning objective (SLO) for the school year. The teacher may collaborate in grade-level or subject-matter teams to support the goal-setting process.
- 3. **Goal-Setting Conference** The evaluator and teacher meet to discuss the teacher's proposed goals and objectives in order to arrive at mutual agreement about them. The teacher collects evidence about his/her practice and the evaluator collects evidence about the teacher's practice to support the review. The evaluator may request revisions to the proposed goals and objectives if they do not meet approval criteria.

Mid-Year Check-in:

Timeframe: January and February

- 1. **Reflection and Preparation** The teacher and evaluator collect and reflect on evidence to date about the teacher's practice and student learning in preparation for the check-in.
- 2. *Mid-Year Conference* The evaluator and teacher complete at least one mid-year check-in conference during which they review evidence related to the teacher's goals. The mid-year conference is an important point in the year for addressing concerns and reviewing results for the first half of the year. If needed, teachers and evaluators can mutually agree to revisions on the strategies or approaches used and/or mid-year adjustment of the SLO to accommodate changes (e.g., student populations, assignment). They also discuss actions that the teacher can take and supports the evaluator can provide to promote teacher growth.

End-of-Year Summative Review:

Timeframe: May and June; must be completed by the end of the school year.

- a. *Teacher Self-Assessment* The teacher reviews all information and data collected during the year and completes a self-assessment for review by the evaluator. This self-assessment may focus specifically on the areas for development established in the Goal-Setting Conference.
- b. *End-of-Year Conference* The evaluator and the teacher meet to discuss all evidence collected to date and to discuss component ratings. Following the conference, the evaluator assigns a summative rating and generates a summary report of the evaluation before the end of the school year. The district superintendent shall report the status of teacher evaluations to the board of education by June 30 each year. Not later than June 30 of each year, each superintendent shall report to the Commissioner of Education the status of the implementation of teacher evaluations, including the frequency of evaluations, aggregate evaluation ratings, the number of teachers who have not been evaluated and other requirements as determined by the Department of Education.
- 3. Scoring The evaluator reviews submitted evidence, self-assessments and observation data and uses them to generate component ratings. The component ratings are combined to calculate scores for Teacher Practice Related Indicators and Student Outcomes Related Indicators. These scores generate the final, summative rating. After all data, including state test data, are available, the evaluator may adjust the summative rating if the state test data would significantly change the Student-Related Indicators final rating. Such revisions should take place as soon as state test data are available and before September 15, and include appropriate communication with the teacher.
 - The evaluator of all Hartland teachers shall be the principal, the Superintendent, or in the case of Shared Services staff, the Director of Shared Services.
 - The evaluators shall complete intensive training and demonstrate proficiency.

Evaluation-Based Professional Growth Plans

• All teachers will have a Professional Growth Plan that is co-created with mutual agreement between the teacher and his or her evaluator.

Improvement and Remediation Plans

• Teachers whose performance is rated Developing or Below Standard shall have an individual teacher improvement and remediation plan.

Component #1: Teacher Performance and Practice

All evaluators are required to complete extensive training on the evaluation model and to demonstrate proficiency. They will review teaching practice against the (CCT) Rubric for Effective Teaching 2014, based on multiple observations. It comprises 40% of the summative rating. Following observations, evaluators provide teachers with specific feedback (within 5 days) to identify strong practice, to identify teacher development needs and to tailor support to meet those needs. Hartland School will take advantage of The Connecticut State Department of Education (CSDE) provided training opportunities and tools throughout the year to support district administrators and evaluators in implementing the model. Hartland will adapt and build on these evaluative tools to provide comprehensive training and support and to ensure that our evaluators are *proficient* in conducting teacher evaluations. Evaluators will be responsible for participating in ongoing calibration sessions offered throughout the school year.

Observation Process

Observations in and of themselves are not useful to teachers – it is the feedback, based on observations, that helps teachers reach their full potential. All teachers deserve the opportunity to grow and develop through observations and timely feedback.

| Therefore. | in t | he | SEED | 2015 | teacher | evaluation | and | support | model: |
|------------|------|----|-------------|------|---------|------------|-----|---------|--------|
| | | | | | | | | | |

| | Each. | teacher | should | he o | observed | as | defined | below. |
|--|-------|---------|--------|------|----------|----|---------|--------|
|--|-------|---------|--------|------|----------|----|---------|--------|

- o **Formal**: Observations or reviews of practice that last at least 30 minutes and are followed by a post-observation conference, which includes timely written and verbal feedback.
- o **Informal**: Observations or reviews of practice that last at least 10 minutes and are followed by written and verbal feedback. These can be announced or unannounced.

| ☐ All observations must be followed by feedback, both verbal (e.g., a post-conference, conversation in the |
|--|
| hallway) and written (e.g., via email, comprehensive write-up, quick note in mailbox), within 5 business |
| days, and with ratings completed within a reasonable time frame. |

| | | Both | verbal | and | written | feedback | after (| an informa | al obsei | rvation | will | be | provide | ьe |
|--|--|------|--------|-----|---------|----------|---------|------------|----------|---------|------|----|---------|----|
|--|--|------|--------|-----|---------|----------|---------|------------|----------|---------|------|----|---------|----|

☐ In order to capture an authentic view of practice and to promote a culture of openness and comfort with frequent observations and feedback, there should be a combination of announced and unannounced observations.

| ☐ In accordance with the | SEED 2015 | State Model: |
|--------------------------|------------------|--------------|
|--------------------------|------------------|--------------|

| Teacher Categories | Minimum Number of Observations |
|---|--|
| First and Second Year Novice Teachers | 3 formal in-class observations; 2 of which include a preconference and all of which include a post-conference; and 3 informal observations |
| Below Standard and Developing (based on previous years evaluation) | 3 formal in-class observations; 2 of which include a preconference and all of which must include a post-conference; and 5 informal observations |
| Proficient and Exemplary (based on | 1 formal observation every 3 years, including a pre- conference and post-conference; and 3 informal |

| previous years | observations/reviews of practice in every other year; 1 of |
|----------------|---|
| evaluation) | which must be an in-class observation. 2 can be non- |
| | classroom reviews of practice, and do include feedback. One |
| | review of practice will take place every year. |

- As described in the Evaluation Process, teachers develop **one** Performance and Practice goal that is aligned to the CCT. These goals are to be recorded in a teacher's professional growth plan, on the BloomBoard management tool.
- Although Performance and Practice goals are not explicitly evaluated as part of the Teacher Performance and Practice component, progress on goals will be positively reflected in the scoring of Teacher Performance and Practice evidence.

Pre-Conferences and Post-Conferences

Pre-conferences are valuable for giving context for the lesson, providing information about the students to be observed and setting expectations for the observation process. Pre-conferences are optional for observations except where noted in the requirements described in the table above. A pre-conference can be held with a group of teachers, where appropriate. Evidence from the pre-conference is aligned to Domain 3.

Post-conferences provide a forum for reflecting on the observation against the CCT Rubric for Effective Teaching and for generating action steps that will lead to the teacher's improvement. A good post-conference:

Classroom observations provide the most evidence for domains 2 and 4 of the CCT Rubric for Effective Teaching 2014, but both pre-and post-conferences provide the opportunity for discussion of all five domains, including practice outside of classroom instruction (e.g., lesson plans, reflections on teaching).

Non-Classroom Reviews of Practice

Because the evaluation and support model aims to provide teachers with comprehensive feedback on their practice as defined by the five domains of the CCT Rubric for Effective Teaching 2014, all interactions with teachers that are relevant to their instructional practice and professional conduct may contribute to their performance evaluation. These interactions may include, but are not limited to, reviews of lesson/unit plans and assessments, planning meetings, data team meetings, Professional Development meetings, call logs or notes from parent-teacher meetings, observations of coaching/mentoring other teachers and/or attendance records from professional learning or school-based activities/events.

Feedback

| specific evidence and fatings, where appropriate, on observed indicators of the ever Rubble for |
|---|
| Effective Teaching; |
| ☐ prioritized commendations and recommendations for development actions; |
| □ next steps and supports to improve teacher practice; and |
| \square a timeframe for follow up. |

Teacher Performance and Practice Focus Area

As described in the Evaluation Process and Timeline section, teachers develop one performance and practice focus area that is aligned to the CCT Rubric for Effective Teaching 2014. The focus area will guide observations and feedback conversations throughout the year.

Each teacher will work with his or her evaluator to develop a practice and performance focus area through mutual agreement. All focus areas should have a clear link to student achievement and should move the teachers towards *Proficient* or *Exemplary* on the CCT Rubric for Effective Teaching 2014. Schools may decide to create school-wide or grade-specific focus areas aligned to a particular indicator (e.g., 4b: Leading students to construct new learning through use of active learning strategies).

Growth related to the focus areas should be referenced in feedback conversations throughout the year. The focus area and action steps should be formally discussed during the Mid-Year Conference and the End-of-Year Conference. Although performance and practice focus areas are not explicitly rated as part of the Teacher Performance and Practice component, growth related to the focus area will be reflected in the scoring of Teacher Performance and Practice evidence.

Teacher Performance and Practice Scoring

Evaluators do not provide an overall rating for each observation, but will provide ratings and evidence for the Rubric indicators that were observed. During observations, evaluators will take evidence-based, scripted notes, capturing specific instances of what the teacher and students said and did in the classroom. Once the evidence has been recorded, the evaluator aligns the evidence with the appropriate indicator(s) on the Rubric and then makes a determination about which performance level the evidence supports.

Summative Observation of Teacher Performance and Practice Rating

The primary evaluator must determine a final teacher performance and practice rating and discuss this rating with teachers during the End-of-Year Conference. Within the SEED 2015 model, each domain of the CCT Rubric for Effective Teaching carries equal weight in the final rating. The final teacher performance and practice rating will be calculated by the evaluator in a three-step process:

- 1) Evaluator holistically reviews evidence collected through observations and interactions (e.g., team meetings, conferences) and uses professional judgment to determine indicator ratings for each of the 12 indicators.
- 2) Evaluator averages indicators within each domain to a tenth of a decimal to calculate domain-level scores of 1.0-4.0.
- 3) Evaluator averages domain scores to calculate an overall Observation of Teacher Performance and Practice rating of 1.0-4.0.

Each step is illustrated below:

1) Evaluator holistically reviews evidence collected through observations and reviews of practice and uses professional judgment to determine indicator ratings for each of the 12-indicators.

By the end of the year, the evaluator should have collected a variety of evidence on teacher practice from the year's observations and interactions. Evaluators then analyze the consistency, trends and significance of the evidence to determine a rating for each of the 12-indicators. Some questions to consider while analyzing the evidence include:

- o **Consistency:** Does the evidence show relatively uniform, homogenous evidence for throughout the semester/year? Does the evidence paint a clear, unambiguous picture of the teacher's performance in this area?
- o **Trends:** Does the evidence show improvement over time that overshadows earlier observation outcomes? Have I seen regression or setbacks over time that overshadows earlier observation outcomes?
- o **Significance:** Are some data more valid than others? Is there evidence from "meatier" lessons or interactions that better assess this aspect of performance?

Improvement and Remediation Plans:

If a teacher's performance is rated as *developing* or *below standard*, it signals the need for focused support and development. Improvement and remediation plans will be developed in consultation with the teacher and, at the Special Assistance and Intensive Assistance levels, with the presence of his/her exclusive bargaining representative. They will be differentiated by the level of identified need and/or stage of development. Improvement and remediation plans must:

| □ identify resources, support and other strategies to be provided by the local or regional board of education to address documented deficiencies; |
|--|
| \Box indicate a timeline for implementing such resources, support and other strategies, in the course of the same school year as the plan is issued, not to exceed 30 school days; and |
| \Box include CCT indicators being addressed and a rating of <i>Proficient</i> or better at the conclusion of the improvement and remediation plan. |

Levels of Support:

- 1. **Structured Support**: An educator would receive structured support when an area(s) of concern is identified during the school year. This support is intended to provide short-term assistance to address a concern in its early stage.
- 2. **Special Assistance**: An educator would receive special assistance when he/she earns a year end summative rating of *developing* or *below standard*. An educator may also receive special assistance if he/she does not meet the goal(s) of the structured support plan. This support is intended to assist an educator who is having difficulty consistently demonstrating proficiency.
- 3. **Intensive Assistance**: An educator would receive intensive assistance when he/she does not meet the goal(s) of the special assistance plan. This support is intended to build the staff member's competency.

Career Development and Growth:

Hartland School will reward exemplary performance identified through the evaluation process with opportunities for career development and professional growth, building the capacity and skill of all teachers.

Component #2: Parent Feedback

- The Climate and Safety Committee will serve as the school governance council and assist in the development of a whole school survey to align the school improvement goals. The survey used to capture Parent Feedback will be anonymous and demonstrate fairness, reliability, validity and usefulness.
- Feedback from parents will be used to help determine the remaining 10% of the Teacher Practice Category.
- Parent surveys will be conducted at the whole school level.

- General school goals will be set after analysis of the survey data by the faculty and administration.
- Teachers will determine through mutual agreement with their evaluator, one related parent goal with improvement targets that would impact the general school goal.
- Teachers can measure how successfully they implement a strategy to address an area of need and/or they can collect evidence directly from parents to measure the indicators they generated.
- The Parent Feedback rating as defined in SEED should reflect the degree to which a teacher successfully reaches their parent goal and improvement targets.

Component #3: Student Growth and Development

- Using the four-step SLO cycle as defined in SEED, teacher will generate one Student Learning
 Objectives (SLO). Teacher will either base SLO on standardized assessments or local assessments.
 During the 2015-2016 school year Hartland School will conduct the Smarter Balanced Assessment
 Consortium's Field Test (SBAC-FT) and SLO will not include CMT data, with the exception of Grades
 5 and 8 Science.
- The SLO will contain Indicators of Academic Growth and Development (IAGD). An (IAGD) is the specific evidence, with a quantitative target, that will demonstrate whether the SLO was met. The SLO must include at least one IAGD with multiple data points, but may include multiple, differentiated IAGDs where appropriate. Teachers whose students take a standardized assessment will create an SLO with an IAGD(s) using that assessment. All other teachers will develop their SLO with IAGDs based on non-standardized measures. During the 2015-2016 school year Hartland School will conduct the Smarter Balanced Assessment Consortium's Field Test (SBAC-FT) and SLO will not include CMT data, with the exception of Grades 5 and 8 Science.
- The SLO must be approved by the teacher's evaluator based on SEED criteria.
- Once the SLO is approved, teachers should monitor students' progress towards the objectives. Teachers can, for example, examine student work; administer interim assessments and track students' accomplishments and struggles. Progress towards the SLO/IAGDs and action steps for achieving progress should be referenced in feedback conversations throughout the year.
- If a teacher's assignment changes, or if his/her student population shifts significantly, the SLO can be adjusted during the Mid-Year Conference between the evaluator and the teacher. At the end of the year, the teacher will collect the evidence required by their IAGD'S and submit it to their evaluator.
- At the end of the school year, the teacher should collect the evidence required by their IAGDs, upload artifacts to the data management software system, and submit it to their evaluator. Along with the evidence, teachers will complete and submit a self-assessment, which asks teachers to reflect on the SLO outcomes by responding to the following four statements:
 - 1. Describe the results and provide evidence for each indicator.
 - 2. Provide your overall assessment of whether this objective was met.
 - 3. Describe what you did that produced these results.
 - 4. Describe what you learned and how you will use that going forward.
- Evaluators will examine the evidence and assign one of four ratings to the SLO as defined by SEED 2015.

Component #4 – Whole-School Learning Indicators

A teacher's indicator rating shall be equal to the aggregate rating for multiple student learning indicators established for his/her administrator's evaluation rating. This will be based on the school performance index (SPI) and the administrator's progress on SLO targets, which correlates to the Student Learning rating on an administrator's evaluation (equal to the 45% component of the administrator's final rating). During the 2015-2016 school year Hartland School will conduct the Smarter Balanced Assessment Consortium's Field Test (SBAC-FT), and therefore will not have an SPI.

Summative Scoring

• The summative rating will be determined using the three-step process as defined by SEED 2015.

- Calculate a Teacher Practice Related Indicator score by combining the Observation of Teacher Performance and Practice Score and the Parent Feedback score.
- o Calculate a Student Related Indicator score by combining the Student Growth and Development score and the Whole-School Learning score.
- Use the Summative Matrix (SEED 2015) to determine Summative Rating. The district will define effectiveness/ineffectiveness based on a pattern of summative ratings using the SEED 2015 evaluation system (as noted below).

Definition of Effectiveness and Ineffectiveness

Effectiveness and ineffectiveness will be determined utilizing a pattern of summative ratings derived from the SEED 2015 evaluation and support system. A pattern may consist of one summative rating. The state model recommends the following patterns:

Novice teachers shall generally be deemed effective if said educator receives at least two sequential *proficient* ratings, one of which must be earned in the fourth year of a novice teacher's career. A *below standard* rating shall only be permitted in the first year of a novice teacher's career. There should be a trajectory of growth and development as evidenced by a subsequent rating of developing or higher in year two and sequential *proficient* ratings in years three and four.

A post-tenure educator shall generally be deemed ineffective if said educator receives at least two sequential developing ratings or one *below standard* rating at any time.

• Summative ratings must be completed for all teachers by the end of the school year. If state standardized test data is not available by June 30th, evaluators may adjust the rating by September 15th. The teacher will be notified by mail within ten working days of the district receiving the assessment data.

Dispute Resolution Process

If there is a dispute in the evaluation process, the teacher can elect to meet with the principal with one or two representatives in an attempt to resolve the dispute. Every effort will be made to arrive at a resolution within a reasonable time frame. If no resolution can be reached, the issue shall be considered by the superintendent whose decision shall be binding.

Hartland School Improvement and Remediation Plan

| Teacher's Name: | Date | | |
|---|---|--|-------------------|
| Structured Support: An area of intended as short-term assistance to add | concern has been identified during dress the concern in its early stage. has received a year end summative f a structured support plan. This summonstrating proficiency. or has not met the goal(s) of the specific concerns the support plan is supported by the support plan in the support plan is supported by the support plan in the support plan is supported by the support plan in the support plan is supported by the support plan in the support plan is supported by the | e rating of developing or be pport is intended to assist ar | low n educator |
| Objective/CCT Indicators: | | | |
| Nature of Assistance: | | | |
| This Improvement and Remediation Pl | an will begin on | , and will end o |)n |
| Supervisor's signature Date | ****** | Teacher's signature | Date |
| Log of Observations and Meetings: | | | |
| This teacher met the goals | did not meet the goals of this Impr | rovement and Remediation $_{ m J}$ | plan. |
| Supervisor's signature Date | , | Teacher's signature | Date |

Hartland School

2015 SEED Administrator Handbook

Connecticut's State Model for Educator Evaluation





Committee Members

Deborah Costolnick, Middle School Science
Ronnie Alicata, Middle School ELA
Sarah Schackner, Grade 2
Anthony Distasio, Superintendent
Nicole Fragione, Grade 4 Teacher
Laura H. Hollingsworth, Principal
Cecilia Kendrick, Grade 5 Teacher, HEA Representative
Jill Skaret, Middle School ELA/Interventionist
Lauren Valentino, Literacy Specialist



Table of Contents

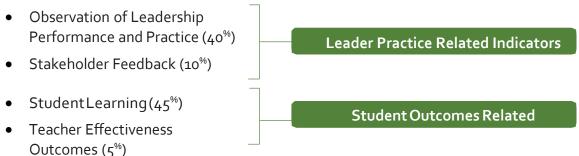
| ADMINISTRATOR EVALUATION and development | 44 |
|---|----------------|
| Purpose and Rationale | 44 |
| System Overview | 45 |
| Administrator Evaluation and Support Framework | 45 |
| Process and Timeline | 46 |
| Step 1: Orientation and Context-Setting | 47 |
| Step 2: Goal-Setting and Plan Development | 47 |
| Step 3: Plan Implementation and Evidence Collection | 50 |
| Step 4: Mid-Year Formative Review | 51 |
| Step 5: Self-Assessment | 51 |
| Step 6: Summative Review and Rating | 52 |
| Ensuring Fairness and Accuracy: Evaluator Training, Monitoring and Auditing | 52 |
| Support and Development | 54 |
| Evaluation-Informed Professional Learning | 54 |
| Improvement and Remediation Plans | 55 |
| Career Development and Growth | 56 |
| Leadership Practice Related Indicators | 57 |
| Component #1: Observation of Leadership Practice (40%) | 57 |
| Arriving at a Leadership Practice Summative Rating | 60 |
| Component #2: Stakeholder Feedback (10%) | 62 |
| Stakeholder Feedback Summative Rating | 65 |
| Student Outcomes Related Indicators | 67 |
| Component #3: Student Learning (45%) | 67 |
| State Measures of Academic Learning | 6 7 |
| Locally-Determined Measures (Student Learning Objectives) | 6 <u>c</u> |
| Arriving at Student Learning Summative Rating | 72 |
| Component #4: Teacher Effectiveness Outcomes (5%) | 73 |
| Summative Administrator Evaluation Rating | 73 |
| Summative Scoring | 73 |
| Determining Summative Ratings | 74 |
| A. PRACTICE: Leadership Practice (40%) + Stakeholder Feedback (10%) = 50% | 75 |
| $\textbf{B. OUTCOMES:} Student Learning (45\%) + Teacher Effectiveness Outcomes (5\%) = 50\% \dots \dots$ | 75 |
| C. OVERALL: Leader Practice + Student Outcomes | 76 |
| Definition of Effectiveness and Ineffectiveness | 77 |
| Dispute-Resolution Process | 78 |

| Appendix 1 | 79 |
|------------|----|
| Appendix 2 | 82 |

Administrator Evaluation and Support

The Connecticut State Department of Education (CDSE) designed model for the evaluation and support of administrators in Connecticut is based on the Connecticut Guidelines for Educator Evaluation (Core Requirements), developed by a diverse group of educators in June 2012 and based upon best practice research from around the country. The contents of this document are meant to guide districts in the implementation of Connecticut's System for Educator Evaluation and Development (SEED) Administrator Evaluation and Support model. The CDSE, in consultation with PEAC and the SBE, may continue to refine the tools provided in this document for clarity and ease of use.

The SEED Model for administrator evaluation and support includes specific guidance for the four components of administrator evaluation:



This document includes "Points for Consideration" to assist district PDEC in developing processes or enhancing existing processes necessary for ongoing development and support of administrators for the following requirements:

- EvaluatorTraining
- Evaluation-Informed Professional Learning
- Improvement and Remediation Plans
- Career Development and Growth

PLEASE NOTE: In electing to implement the SEED model, your district is expected to implement the components of evaluation and support, as well as the additional requirements referenced above with fidelity as outlined in this handbook. In addition, evaluators of administrators are expected to participate in the multi-day CSDE sponsored training as described within this document. In response to requests from districts for further clarification on these requirements, we have provided "Points for Consideration" to assist districts and their PDEC in plan development.

Any variation from the components of administrator evaluation and support as outlined within this handbook is no longer the SEED model and would be considered a "district-developed" evaluation and support plan. Districts are required to submit an Educator Evaluation and Support plan annually to the CSDE.

ADMINISTRATOR EVALUATION and development

Purpose and Rationale

This section of the 2014 SEED Handbook outlines the state model for the evaluation of school and school district administrators in Connecticut. A robust administrator evaluation system is a powerful means to develop a shared understanding of leader effectiveness for the state of Connecticut. The Connecticut administrator evaluation and support model defines administrator effectiveness in terms of (1) administrator practice (the actions taken by administrators that have been shown to impact key aspects of school life); (2) the results that come from this leadership (teacher effectiveness and student achievement); and (3) the perceptions of the administrator's leadership among key stakeholders in his/her community.

The model describes four levels of performance for administrators and focuses on the practices and outcomes of *Proficient* administrators. These administrators can be characterized as:

- Meeting expectations as an instructional leader;
- Meeting expectations in at least 3 other areas of practice;
- Meeting1targetrelatedtostakeholderfeedback;
- Meeting state accountability growth targets on tests of core a cademic subjects⁶;
- Meeting and making progress on 3 Student Learning Objectives aligned to school and district priorities; and
- Having more than 60% of teachers' proficient on the student growth portion of their evaluation.

The model includes an exemplary performance level for those who exceed these characteristics, but exemplary ratings are reserved for those who could serve as a model for leaders across their district or even statewide. A proficient rating represents fully satisfactory performance, and it is the rigorous standard expected of most experienced administrators.

This model for administrator evaluation has several benefits for participants and for the broader community. It provides a structure for the ongoing development of principals and other administrators to establish a basis for assessing their strengths and growth areas so they have the feedback they need to get better. It also serves as a means for districts to hold themselves accountable for ensuring that every child in their district attends a school with effective leaders.

¹ Smarter Balanced Assessments will be administered for the first time in the 2014-2015 academic year. These assessments are administered in Grades 3-8 and Grade 11. Contingent upon approval of the waiver submitted to the U.S. Department of Education (USED) regarding the use of student test data in educator evaluation in 2014-2015, districts may not be required to link student test data to educator evaluation and support in 2014-2015 only. Additionally, due to the transition to the new state assessments, there will not be an SPI available for 2014-2015.



As noted, the model applies to all administrators holding an og2 endorsement. Because of the fundamental role that principals play in building strong schools for communities and students, and because their leadership has a significant impact on outcomes for students, the descriptions and examples focus on principals. However, where there are design differences for assistant principals and central office administrators, the differences are noted.

System Overview

Administrator Evaluation and Support Framework

The evaluation and support system consists of multiple measures to paint an accurate and comprehensive picture of administrator performance. All administrators will be evaluated in four components, grouped into two major categories: Leadership Practice and Student Outcomes.

- 1. Leadership Practice Related Indicators: An evaluation of the core leadership practices and skills that positively affect student learning. This category is comprised of two components:
 - a) Observation of Leadership Performance and Practice (40%) as defined in the Common Core of Leading (CCL): Connecticut School Leadership Standards.
 - b) Stakeholder Feedback (10%) on leadership practice through surveys.
- 2. **Student Outcomes Related Indicators:** An evaluation of an administrator's contribution to student academic progress, at the school and classroom level. This category is comprised of two components:
 - a) Student Learning (45%) assessed in equal weight by: (a) progress on the academic learning measures in the state's accountability system for schools and (b) performance and growth on locally-determined measures.
 - b) Teacher Effectiveness Outcomes (5%) as determined by an aggregation of teachers' success with respect to Student Learning Objectives (SLOs)

Scores from each of the four components will be combined to produce a summative performance rating of *Exemplary*, *Proficient*, *Developing* or *Below Standard*. The performance levels are defined as:

- Exemplary Substantially exceeding indicators of performance
 Proficient Meeting indicators of performance
- **Developing**-Meeting some indicators of performance but not others
- *BelowStandard*-Notmeeting indicators of performance



Process and Timeline

This section describes the process by which administrators and their evaluators collect evidence about practice and results over the course of a year, culminating with a final rating and recommendations for continued improvement. The annual cycle (see **Figure 1** below) allows for flexibility in implementation and lends itself well to a meaningful and doable process. Often the evaluation process can devolve into a checklist of compliance activities that do little to foster improvement and leave everyone involved frustrated. To avoid this, the model encourages two things:

- 1. That evaluators prioritize the evaluation process, spending more and better time in schools observing practice and giving feedback; and
- 2. That both administrators and evaluators focus on the depth and quality of the interactions that occur in the process, not just on completing the steps.

Each administrator participates in the evaluation process as a cycle of continuous improvement. The cycle is the centerpiece of state guidelines designed to have all educators play a more active, engaged role in their professional growth and development. For every administrator, evaluation begins with goal-setting for the school year, setting the stage for implementation of a goal-driven plan. The cycle continues with a Mid-Year Formative Review, followed by continued implementation. The latter part of the process offers administrators a chance to self-assess and reflect on progress to date, a step that informs the summative evaluation. Evidence from the summative evaluation and self-assessment become important sources of information for the administrator's subsequent goal setting, as the cycle continues into the subsequent year.

Superintendents can determine when the cycle starts. For example, many will want their principals to start the self-assessment process in the spring in order for goal-setting and plan development to take place prior to the start of the next school year. Others may want to concentrate the first steps in the summer months.

Figure 1: This is a typical timeframe:



^{*} Summative assessment to be finalized in August.



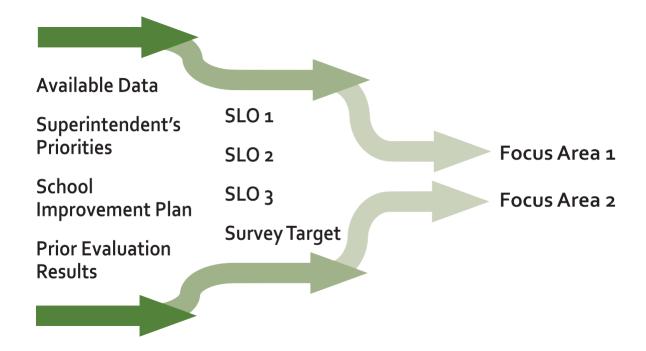
Step 1: Orientation and Context-Setting

To begin the process, the administrator needs five things to be in place:

- 1. Student learning data are available for review by the administrator and the state has assigned the school a School Performance Index (SPI) rating7.
- 2. Stakeholder survey data are available for review by the administrator.
- 3. The superintendent has communicated his/her student learning priorities for the year.
- 4. The administrator has developed a school improvement plan that includes student learning goals.
- 5. The evaluator has provided the administrator with this document in order to orient her/ him to the evaluation process. Only #5 is required by the approved Guidelines for Educator Evaluation, but the data from #1-4 are essential to a robust goal-setting process.

Step 2: Goal-Setting and Plan Development

Before a school year starts, administrators identify three Student Learning Objectives (SLOs) and one survey target, drawing on available data, the superintendent's priorities, their school improvement plan and prior evaluation results (where applicable). They also determine two areas of focus for their practice. This is referred to as "3-2-1 goal-setting."



² Smarter Balanced Assessments will be administered for the first time in the 2014-2015 academic year. These assessments are administered in Grades 3-8 and Grade 11. Contingent on approval of the waiver submitted to the U.S. Department of Education (USED) regarding the use of student test data in educator evaluation in 2014-2015, districts may not be required to link student test data to educator evaluation and support in 2014-2015 only. Additionally, due to the transition to the new state assessments, there will not be an SPI available for 2014-2015.



Administrators should start with the outcomes they want to achieve. This includes setting three SLOs (see page 69 for details) and one target related to stakeholder feedback (see page 62 for details).

Then administrators identify the areas of focus for their practice *that will help them accomplish* their SLOs and survey targets, choosing from among the elements of the ConnecticutSchoolLeadershipStandards. Whileadministrators are ratedonallsixPerformance Expectations, administrators are not expected to focus on improving their practice in all areas in a given year. Rather, they should identify two specific focus areas of growth to facilitate professional conversation about their leadership practice with their evaluator. It is likely that at least one and perhaps both, of the practice focus areas will be in instructional leadership, given its central role in driving student achievement. What is critical is that the administrator can connect improvement in the practice focus areas to the outcome goals and survey targets, creating a logical through-line from practice to outcomes.

Next, the administrator and the evaluator meet to discuss and agree on the selected outcome goals and practice focus areas. This is an opportunity to discuss the administrator's choices and to explore questions such as:

- Are there any assumptions about specific goals that need to be shared because of the local school context?
- Are there any elements for which proficient performance will depend on factors beyond the control of the principals? If so, how will those dependencies be accounted for in the evaluation process?
- What are the sources of evidence to be used in assessing an administrator's performance?

The evaluator and administrator also discuss the appropriate resources and professional learning needs to support the administrator in accomplishing his/her goals. Together, these components – the goals, the practice areas and the resources and supports – comprise an individual's evaluation and support plan. In the event of any disagreement, the evaluator has the authority and responsibility to finalize the goals, supports and sources of evidence to be used. The following completed form represents a sample evaluation and support plan.

The focus areas, goals, activities, outcomes and time line will be reviewed by the administrator's evaluator prior to beginning work on the goals. The evaluator may suggest additional goals as appropriate.

DOES THE DISTRICT HAVE A GOOD EVALUATION PLAN?

Here are some questions to consider in assessing whether an administrator's evaluation and support plan is likely to drive continuous improvement:

- 1. Are the goals clear and measurable so that an evaluator will know whether the administrator has achieved them?
- 2. Can the evaluator see a through line from district priorities to the school improvement plan to the evaluation and support plan?
- 3. Do the practice focus areas address growth needs for the administrator? Is at least one of the focus areas addressing instructional leadership?



Sample Evaluation AND SUPPORT Plan

| Adminstrator's Name | |
|---------------------|--|
| | |
| Evaluator's Name | |
| | |
| School | |

| Key Findings from Student Achievement and Stakeholder Survey Data | Outcome Goals – 3 SLOs and 1 Survey | Leadership Practice Focus Areas (2) | Strategies | Evidence of Success | Additional Skills, Knowledge and Support Needed | Timeline for Measuring Goal Outcomes |
|--|---|---|--|---|---|--|
| 75% of students report that teachers present material in a way that is easy for them to understand and learn from. EL Cohort Graduation Rate is 65% and the extended graduation rate is 70%. | SLO 1: Increase EL cohort graduation rate by 2% and the extended graduation rate by 3%. | Focus Area 1: Use assessments, data systems and accountability strategies to improve achievement, monitor and evaluate progress, close achievement gaps and communicate progress. (PE: 2, E: C) | Develop Support Service SLOs to address intervention needs and strategies. | EL graduation rate increases by 2% over last year and the extended graduation rate increases by 3%. | Support needed in reaching out to the EL student population and families to increase awareness of the graduation requirements and benefits. | Credit status will be determined after summer school. |
| 80% of students complete 10th grade with 12 credits. | SLO 2: 90% of students complete 10th grade with 12 credits. | Focus Area 2: Improve instruction for the diverse needs of all students; and collaboratively monitor and adjust curriculum and instruction. (PE: 2, E B) Use current data to monitor EL student progress and to target students for intervention. | Develop content teacher SLOs to address CT Common Core reading strategies and expectations | 90% of students have at least 12 credits when entering the 11th grade. | Work with school counselors to ensure students are enrolled in credit earning courses in 9th and 10th grades and that deficient students are contacted re: summer remedial offerings. | |
| 87% of 10th graders are proficient in reading, as evidenced by CAPT scores (if available). | SLO 3: 95% of students are reading at grade level at the end of 10th grade. | | Provide teacher PL experiences as needed to target skills in differentiation of instruction. | STAR assessments indicate that 95% of students are reading on grade level at the end of 10th grade | | |
| 75% of students report that teachers present material in a way that is easy for them to understand and learn from. EL Cohort Graduation Rate is 65% and the extended graduation rate is 70%. | Survey 1: 90% of students report that teachers present material in a way that makes it easy for them to understand and learn. | | | 90% of students report by survey response that teachers present material in a way they can understand and learn from. | | |

Step 3: Plan Implementation and Evidence Collection

As the administrator implements the plan, he/she and the evaluator both collect evidence about the administrator's practice. For the evaluator, this must include at least two and preferably more, school site visits. Periodic, purposeful school visits offer critical opportunities for evaluators to observe, collect evidence and analyze the work of school leaders. At a minimum, fall, winter and spring visits to the school leader's work site will provide invaluable insight into the school leader's performance and offer opportunities for ongoing feedback and dialogue.

Unlike visiting a classroom to observe a teacher, school site visits to observe administrator practice can vary significantly in length and setting. It is recommended that evaluators plan visits carefully to maximize the opportunity to gather evidence relevant to an administrator's practice focus areas. Further, central to this process is providing meaningful feedback based on observed practice: see the SEED website for forms that evaluators may use in recording observations and providing feedback. Evaluators should provide timely feedback after each visit.

Besides the school site visit requirement, there are no prescribed evidence requirements. The model relies on the professional judgment of the administrator and evaluator to determine appropriate sources of evidence and ways to collect evidence.

Building on the sample evaluation and support plan on page 49, this administrator's evaluator may want to consult the following sources of evidence to collect information about the administrator in relation to his or her focus areas and goals:

- Datasystems and reports for student information
- Artifacts of data analysis and plans for response
- Observations of teacher team meetings
- Observations of administrative/leadership team meetings
- Observations of classrooms where the administrator is present
- Communications to parents and community
- Conversations with staff
- Conversations with students
- Conversations with families
- Presentations at Board of Education meetings, community resource centers, parent groups etc.

Further, the evaluator may want to establish a schedule of school site visits with the administrator to collect evidence and observe the administrator's work. The first visit should take place near the beginning of the school year to ground the evaluator in the school context and the administrator's evaluation and support plan. Subsequent visits might be planned at two-to three-month intervals.



A note on the frequency of school site observations:

State guidelines call for an administrator's evaluation to include:

- 2 observations for each administrator.
- 4 observations for any administrator new to their district, school, the profession or who has received ratings of developing or below standard.

School visits should be frequent, purposeful and adequate for sustaining a professional conversation about an administrator's practice.

Step 4: Mid-Year Formative Review

Midway through the school year (especially at a point when interim student assessment data are available for review) is an ideal time for a formal check-in to review progress. In preparation for meeting:

- The administrator analyzes available student achievement data and considers progress toward outcome goals.
- The evaluator reviews observation and feedback forms to identify key themes for discussion.

The administrator and evaluator hold a Mid-Year Formative Conference, with explicit discussion of progress toward student learning targets, as well as any areas of performance related to standards of performance and practice. The meeting is also an opportunity to surface any changes in the context (e.g., a large influx of new students) that could influence accomplishment of outcome goals; goals may be changed at this point. **Mid-Year Conference Discussion Prompts** are available on the SEED website.

Step 5: Self-Assessment

In the spring, the administrator takes an opportunity to assess his/her practice on all 18 elements of the CCL: Connecticut School Leadership Standards. For each element, the administrator determines whether he/she:

- Needs to grow and improve practice on this element;
- Has some strengths on this element but needs to continue to grow and improve;
- Is consistently effective on this element; or
- $\bullet \quad {\sf Canempower others to be effective on this element}.$

The administrator should also review his/her focus areas and determine if he/she considers him/herself on track or not.

In some evaluation systems, self-assessment occurs later in the process after summative ratings but before goal setting for the subsequent year. In this model the administrator submits a self-assessment prior to the End-of-Year Summative Review as an opportunity for the self-reflection to inform the summative rating.



Step 6: Summative Review and Rating

The administrator and evaluator meet in the late spring to discuss the administrator's self-assessment and all evidence collected over the course of the year. While a formal rating follows this meeting, it is recommended that evaluators use the meeting as an opportunity to convey strengths, growth areas and their probable rating. After the meeting, the evaluator assigns a rating based on all available evidence.

Ensuring Fairness and Accuracy: Evaluator Training, Monitoring and Auditing

All evaluators are required to complete training on the SEED evaluation and support model. The purpose of training is to provide evaluators of administrators with the tools that will result in evidence-based school site observations; professional learning opportunities tied to evaluation feedback, improved teacher effectiveness and student performance.

The CSDE will provide districts with training opportunities to support district evaluators of administrators in implementation of the model across their schools. Districts can adapt and build on these tools to provide comprehensive training and support to ensure that evaluators are proficient in conducting administrator evaluations.

School districts who have adopted the SEED model will be expected to engage in the CSDE sponsored multi-day training. This comprehensive training will give evaluators the opportunity to:

- Understand the various components of the SEED administrator evaluation and support system;
- Understand sources of evidence that demonstrate proficiency on the CCL Leader Evaluation Rubric;
- Establish a common language that promotes professionalism and a culture for learning through the lens of the CCL Leader Evaluation Rubric;
- Establish inter-rater reliability through calibrations of observer interpretations of evidence and judgments of leadership practice; and
- Collaborate with colleagues to deepen understanding of the content.

Participants in the training will have opportunities to interact with colleagues and engage in practice and *optional* proficiency exercises to:

- Deepen understanding of the evaluation criteria;
- Define proficient leadership;
- Collect, sortand analyze evidence across a continuum of performance; and
- Determine a final summative rating across multiple indicators.



PLEASE NOTE: School districts who have a locally-developed evaluation and support plan can also choose to participate in the CSDE-sponsored training opportunities for evaluators, however if training opportunities are internally developed or contracted with a reputable vendor, the following are points for consideration:

Points for District Consideration:

- Development or selection of an evaluation framework/rubric to measure and provide feedback on leader performance and practice
- Identification of criteria to demonstrate proficiency (optional)
- Provision of ongoing calibration activities
- Determination of frequency for proficiency status renewal if applicable

The evaluator completes the summative evaluation report, shares it with the administrator and adds it to the administrator's personnel file with any written comments attached that the administrator requests to be added within two weeks of receipt of the report.

Summative ratings must be completed for all administrators by June 30 of a given school year. Should state standardized test data not yet be available at the time of a final rating, a rating must be completed based on evidence that is available. When the summative rating for an administrator may be significantly impacted by state standardized test data or teacher effectiveness ratings, the evaluator should recalculate the administrator's summative rating when the data is available and submit the adjusted rating no later than September 15. This adjustment should take place before the start of the new school year so that prior year results can inform goal setting in the new school year.

Initial ratings are based on all available data and are made in the spring so that they can be used for any employment decisions as needed. Since some components may not be completed at this point, here are rules of thumb to use in arriving at a rating:

- If stakeholder survey results are not yet available, then the observation of practice rating should count for 50% of the preliminary rating.
- If the teacher effectiveness outcomes ratings are not yet available, then the student learning measures should count for 50% of the preliminary rating.
- If the state accountability measures are not yet available, then the Student Learning Objectives should count for the full assessment of student learning.
- If none of the summative student learning indicators can yet be assessed, then the
 evaluator should examine the most recent interim assessment data to assess
 progress and arrive at an assessment of the administrator's performance on this
 component.



Support and Development

Evaluation alone cannot hope to improve leadership practice, teacher effectiveness and student learning. However, when paired with effective, relevant and timely support, the evaluation process has the potential to help move administrators along the path to exemplary practice.

Evaluation-Informed Professional Learning

Student success depends on effective teaching, learning and leadership. The CSDE vision for professional learning is that each and every Connecticut educator engages in continuous learning every day to increase professional effectiveness, resulting in positive outcomes for all students. For Connecticut's students to graduate college and career ready, educators must engage in strategically planned, well supported, standards-based, continuous professional learning focused on improving student outcomes.

Throughout the process of implementing Connecticut's SEED model, in mutual agreement with their evaluators all teachers will identify professional learning needs that support their goal and objectives. The identified needs will serve as the foundation for ongoing conversations about the teacher's practice and impact on student outcomes. The professional learning opportunities identified for each teacher should be based on the individual strengths and needs that are identified through the evaluation process. The process may also reveal areas of common need among teachers, which can then be targeted with school-wide or district- wide professional learning opportunities.

Points for District Consideration:

Professional learning that increases educator effectiveness and results for all students requires skillful leaders who develop capacity, advocate and create support systems for professional learning.

- Learning Forward, 2014 http://learningforward.org/standards/leadership#.Uxn-fD9dXuQ
- Develop Capacity for Learning and Leading- Systems that recognize and advance shared leadership promote leaders from all levels of the organization. Leaders work collaboratively with others to create a vision for academic success and set clear goals for student achievement based on educator and student learning data.
- Advocate for Professional Learning- As advocates of professional learning, leaders make their own career-long learning visible to others. They participate in professional learning within and beyond their own work environment. Leaders consume information in multiple fields to enhance their practice.
- Create Support Systems and Structures- Skillful leaders establish organizational systems and structures that support effective professional learning and ongoing continuous improvement. They equitably distribute resources to accomplish individual, team, school and school system goals through blended learning structures and promoting teacher collaboration and professional development through social media and other technological tools.



Improvement and Remediation Plans

If an administrator's performance is rated as *developing* or *below standard*, it signals the need for focused support and development. Districts must develop a system to support administrators not meeting the proficiency standard. Improvement and remediation plans should be developed in consultation with the administrator and his/her exclusive bargaining representative, when applicable, and be differentiated by the level of identified need and/or stage of development.

Districts may develop a system of stages or levels of support. For example:

- **1. Structured Support:** An administrator would receive structured support when an area(s) of concern is identified during the school year. This support is intended to provide short-term assistance to address a concern in its early stage.
- 2. Special Assistance: An administrator would receive special assistance when he/she earns an overall performance rating of *developing* or *below standard* and/or has received structured support. An educator may also receive special assistance if he/she does not meet the goal(s) of the structured support plan. This support is intended to assist an educator who is having difficulty consistently demonstrating proficiency.
- **3. Intensive Assistance:** An administrator would receive intensive assistance when he/she does not meet the goal(s) of the special assistance plan. This support is intended to build the staff member's competency.

Points for District Consideration:

Well-articulated Improvement and Remediation Plans:

- Clearly identify targeted supports, in consultation with the administrator, which may include specialized professional development, collegial assistance, increased supervisory observations and feedback, and/or special resources and strategies aligned to the improvement outcomes.
- Clearly delineate goals linked to specific indicators and domains within the observation of practice framework/rubric that specify exactly what the administrator must demonstrate at the conclusion of the Improvement and Remediation Plan in order to be considered "proficient."
- Indicate a timeline for implementing such resources, support and other strategies, in the course of the same school year as the plan is developed. Determine dates for interim and final reviews in accordance with stages of support.
- Include indicators of success, including a rating of proficient or better at the conclusion of the improvement and remediation plan.



Career Development and Growth

Rewarding exemplary performance identified through the evaluation process with opportunities for career development and professional growth is a critical step in both building confidence in the evaluation and support system itself and in building the capacity and skills of all leaders.

Examples of such opportunities include, but are not limited to: observation of peers; mentoring aspiring and early-career administrators; participating in development of administrator improvement and remediation plans for peers whose performance is developing or below standard; leading Professional Learning Communities; differentiated career pathways; and focused professional learning based on goals for continuous growth and development.

Points for District Consideration:

- Align job descriptions to school leadership standards.
- Identify replicable practices and inform professional development.
- Support high-quality evaluation that aligns school accountability with teacher and principal evaluation and support.
- Provide focused targeted professional learning opportunities identified through the evaluation process and school/district needs.
- Ensure that the new principal role is sustainable. Explore ways to alleviate administrative and operational duties to allow for greater focus on the role of instructional leader.
- Recognize and reward effective principals.

Leadership Practice Related Indicators

The Leadership Practice Related Indicators evaluate the administrator's knowledge of a complex set of skills and competencies and how these are applied in leadership practice. It is comprised of two components:

- Observation of Leadership Practice, which counts for 40%; and
- StakeholderFeedback, which counts for 10%.

Component #1: Observation of Leadership Practice (40%)

An assessment of an administrator's leadership practice – by direct observation of practice and the collection of other evidence – is 40% of an administrator's summative rating.

Leadership practice is described in the Common Core of Leading (CCL) Connecticut School Leadership Standards adopted by the Connecticut State Board of Education in June of 2012, which use the national Interstate School Leaders Licensure Consortium (ISLLC) standards as their foundation and define effective administrative practice through six performance expectations.

- 1. Vision, Mission and Goals: Education leaders ensure the success and achievement of all students by guiding the development and implementation of a shared vision of learning, a strong organizational mission and high expectations for student performance.
- **2. Teaching and Learning:** Education leaders ensure the success and achievement of all students by monitoring and continuously improving teaching and learning.
- 3. Organizational Systems and Safety: Education leaders ensure the success and a chievement of all students by managing organizational systems and resources for a safe, high-performing learning environment.
- 4. Families and Stakeholders: Education leaders ensure the success and achievement of all students by collaborating with families and stakeholders to respond to diverse community interests and needs and to mobilize community resources.
- **5. Ethics and Integrity:** Education leaders ensure the success and achievement of all students by being ethical and acting with integrity.
- **6. The Education System:** Education leaders ensure the success and achievement of all students and advocate for their students, faculty and staff needs by influencing systems of political, social, economic, legal and cultural contexts affecting education.

All six of these performance expectations contribute to successful schools, but research shows that some have a bigger impact than others. In particular, improving teaching and learning is at the core of what effective educational leaders do. As such, **Performance Expectation 2 (Teaching and Learning)** comprises approximately half of the leadership practice rating and the other five performance expectations are equally weighted.



Figure 3: Leadership Practice – 6 Performance Expectations



These weightings should be consistent for all principals and central office administrators. For assistant principals and other school-based og2 certificate holders in non-teaching roles, the six performance expectations are weighed equally, reflecting the need for emerging leaders to develop the full set of skills and competencies in order to assume greater responsibilities as they move forward in their careers. While assistant principals' roles and responsibilities vary from school to school, creating a robust pipeline of effective principals depends on adequately preparing assistant principals for the principalship.

In order to arrive at these ratings, administrators are measured against the CCL Leader Evaluation Rubric which describes leadership actions across four performance levels for each of the six performance expectations and associated elements. The four performance levels are:

- **Exemplary:** The Exemplary Level focuses on the concepts of developing capacity for action and leadership beyond the individual leader. Collaboration and involvement from a wide range of staff, students and stakeholders is prioritized as appropriate in distinguishing Exemplary performance from Proficient performance.
- •**Proficient:** The rubric is anchored at the Proficient Level using the indicator language from the Connecticut School Leadership Standards. The specific indicator language is highlighted in bold at the Proficient level.
- •Developing: The Developing Level focuses on leaders with a general knowledge of leadership practices but most of those practices do not necessarily lead to positive results.
- •Below Standard: The Below Standard Level focuses on a limited understanding of leadership practices and general inaction on the part of the leader.

Two key concepts, indicated by bullets, are often included as indicators. Each concept demonstrates a continuum of performance across the row, from below standard to exemplary.

Examples of Evidence are provided for each element of the rubric. While these Examples of Evidence can be a guide for evaluator training and discussion, they are only examples and should not be used as a checklist. As evaluators learn and use the rubric, they should review these Examples of Evidence and generate additional examples from their own experience that could also serve as evidence of Proficient practice.

Strategies for Using the CCL Leader Evaluation Rubric:

Helping administrators get better: The rubric is designed to be developmental in use. It contains a detailed continuum of performance for every indicator within the CCL: Connecticut School Leadership Standards in order to serve as a guide and resource for school leaders and evaluators to talk about practice, identify specific areas for growth and development, and have language to use in describing what improved practice would be.

Making judgments about administrator practice: In some cases, evaluators may find that a leader demonstrates one level of performance for one concept and a different level of performance for a second concept within a row. In those cases, the evaluator will use judgment to decide on the level of performance for that particular indicator.

Assigning ratings for each performance expectation: Administrators and evaluators will not be required to complete this rubric at the Indicator level for any self-assessment or evaluation process. Evaluators and administrators will review performance and complete evaluation detail at the Performance Expectation level and may discuss performance at the Element level, using the detailed Indicator rows as supporting information as needed. As part of the evaluation process, evaluators and school leaders should identify a few specific areas for ongoing support and growth.

Assessing the practice of administrators other than principals: All indicators of the evaluation rubric may not apply to assistant principals or central office administrators. Districts may generate ratings using evidence collected from applicable indicators in the CCL: Connecticut School Leadership Standards⁸.

³ Central Office Administrators have been given an additional year before being required to participate in Connecticut's new evaluation and support system while further guidance is being developed. All Central Office Administrators will be required to participate in the new system in the 2015-2016 school year.



Performance Expectation 1: Vision, Mission and Goals

Education leaders ensure the success and achievement of all students by guiding the development and implementation of a shared vision of learning, a strong organizational mission and high expectations for student performance.

Element A: High Expectations for All

Leaders* ensure that the creation of the vision, mission and goals establishes high expectations for all students and staff**.

The Leader...

| Indicator | Below Standard | Developing | Proficient | Exemplary |
|---|---|--|---|--|
| 1. Information & analysis shape vision, mission and goals | relies on their own knowledge and assumptions to shape school- wide vision, mission and goals. | uses data to set goals for students. shapes a vision and mission based on basic data and analysis. | uses varied sources of information and analyzes data about current practices and outcomes to shape a vision, mission and goals. | uses a wide range of data to inform the development of and to collaboratively track progress toward achieving the vision, mission and goals. |
| 2. Alignment to policies | does not align the school's vision, mission and goals to district, state or federal policies. | establishes school vision, mission and goals that are partially aligned to district priorities. | aligns the vision, mission and goals of the school to district, state and federal policies. | builds the capacity of all staff to ensure the vision, mission and goals are aligned to district, state and federal policies. |

^{*}Leader: Connecticut School Leaders who are employed under their immediate administrator og2 certificate (e.g., curriculum coordinator, principal, assistant principal, department head and other supervisory positions.)
**Staff: All educators and non-certified staff

Arriving at a Leadership Practice Summative Rating

Summative ratings are based on the evidence for each performance expectation in the CCL Leader Evaluation Rubric. Evaluators collect written evidence about and observe the administrator's leadership practice across the six performance expectations described in the rubric. Specific attention is paid to leadership performance areas identified as needing development.



This is accomplished through the following steps, undertaken by the administrator being evaluated and by the evaluator completing the evaluation:

The administrator and evaluator meet for a Goal-Setting Conference to identify focus areas for development of the administrator's leadership practice.

- 1. The administrator collects evidence about his/her practice and the evaluator collects evidence about administrator practice with a particular emphasis on the identified focus areas for development. Evaluators of administrators must conduct at least two school site observations for any administrator and should conduct at least four school site observations for administrators who are new to their district, school, the profession or who have received ratings of developing or below standard.
- 2. The administrator and evaluator hold a Mid-Year Formative Conference with a focused discussion of progress toward proficiency in the focus areas identified as needing development.
- 3. Near the end of the school year, the administrator reviews all information and data collected during the year and completes a summative self-assessment for review by the evaluator, identifying areas of strength and continued growth, as well as progress on the focus areas.
- 4. The evaluator and the administrator meet to discuss all evidence collected to date. Following the conference, the evaluator uses the preponderance of evidence to assign a summative rating of exemplary, proficient, developing or below standard for each performance expectation. Then the evaluator assigns a total practice rating based on the criteria in the chart below and generates a summary report of the evaluation before the end of the school year.

Principals and Central Office Administrators:

| Exemplary | Proficient | Developing | Below Standard |
|--|---|---|---|
| Exemplary on Teaching and Learning + | At least <i>Proficient</i> on Teaching and Learning + | At least Developing on Teaching and Learning + | Below Standard on Teaching and Learning or |
| Exemplary on at least 2 other performance expectations + | At least <i>Proficient</i> on at least 3 other performance expectations | At least <i>Developing</i> on at least 3 other performance expectations | Below Standard on at least 3 other performance expectations |
| No rating below Proficient on any performance expectation | No rating below Developing on any performance expectation | | |



Assistant Principals and Other School-Based Administrators:

| Exemplary | Proficient | Developing | Below Standard |
|--|---|---|---|
| Exemplary on at least half of measured performance expectations | At least <i>Proficient</i> on at least a majority of performance expectations | At least <i>Developing</i> on at least a majority of performance expectations | Below Standard on at least half of performance expectations |
| No rating below Proficient on any performance expectation | No rating below Developing on any performance expectation | | |

Component #2: Stakeholder Feedback (10%)

Feedback from stakeholders – assessed by administration of a survey with measures that align to the CCL: Connecticut School Leadership Standards – is 10% of an administrator's summative rating.

For each administrative role, the stakeholders surveyed should be those in the best position to provide meaningful feedback. For school-based administrators, stakeholders solicited for feedback must include teachers and parents, but may include other stakeholders (e.g., other staff, community members, students, etc.). If surveyed populations include students, they can provide valuable input on school practices and climate for inclusion in evaluation of school-based administrative roles.

Applicable Survey Types

There are several types of surveys – some with broader application for schools and districts – that align generally with the areas of feedback that are relevant for administrator evaluation. These include:

•Leadership practice surveys focus directly on feedback related to a leader's performance and the impact on stakeholders. Leadership Practice Surveys for principals and other administrators are available and there are also a number of instruments that are not specific to the education sector, but rather probe for information aligned with broader leadership competencies that are also relevant to Connecticut administrators' practice. Typically, leadership practice surveys for use in principal evaluations collect feedback from teachers and other staff members.

- •School practice surveys capture feedback related to the key strategies, actions and events at a school. They tend to focus on measuring awareness and impact from stakeholders, which can include faculty and staff, students, and parents.
- •School climate surveys cover many of the same subjects as school practice surveys but are also designed to probe for perceptions from stakeholders on the school's prevailing attitudes, standards and conditions. They are typically administered to all staff as well as to students and their family members.

To ensure that districts use effective survey instruments in the administrator evaluation process, and to allow educators to share results across district boundaries, the CSDE has adopted recommended survey instruments as part of the SEED state model for administrator evaluation and support. Panorama Education developed the surveys for use in the State of Connecticut, and districts are strongly encouraged to use these state model surveys.

See the SEED website for examples of each type of survey as well as sample questions that align to the CCL: Connecticut School Leadership Standards. See the SEED website for **Panorama Education surveys.**

The survey(s) selected by a district for gathering feedback must be valid (that is, the instrument measures what it is intended to measure) and reliable (that is, the use of the instrument is consistent among those using it and is consistent overtime). In order to minimize the burden on schools and stakeholders, the surveys chosen need not be implemented exclusively for purposes of administrator evaluation, but may have broader application as part of teacher evaluation systems, school-or district-wide feedback and planning or other purposes. Adequate participation and representation of school stakeholder population is important; there are several strategies districts may choose to use to ensure success in this area, including careful timing of the survey during the year, incentivizing participation and pursuing multiple means of soliciting responses.

Any survey selected must align to some or all of the CCL: Connecticut School Leadership Standards, so that feedback is applicable to measuring performance against those standards. In most cases, only a subset of survey measures will align explicitly to the Leadership Standards, so administrators and their evaluators are encouraged to select relevant portions of the survey's results to incorporate into the evaluation and support model.

For each administrative role, stakeholders providing feedback might include:

SCHOOL-BASED ADMINISTRATORS

Principals:

All family members

All teachers and staff members

All students

Assistant Principals and other school-based administrators:

All or a subset of family members

All or a subset of teachers and staff members

All or a subset of students

CENTRAL OFFICE ADMINISTRATORS

Line managers of instructional staff (e.g., Assistant/Regional Superintendents):

Principals or principal supervisors

Other direct reports

Relevant family members

Leadership for offices of curriculum, assessment, special services and other central academic functions:

Principals

Specific subsets of teachers

Other specialists within the district

Relevant family members

Leadership for offices of finance, human resources and legal/employee relations offices and other central shared services roles

Principals

Specific subsets of teachers

Other specialists within the district



Stakeholder Feedback Summative Rating

Ratings should reflect the degree to which an administrator makes growth on feedback measures, using data from the prior year or beginning of the year as a baseline for setting a growth target.

Exceptions to this include:

- •Administrators with high ratings already, in which case, the rating should reflect the degree to which measures remain high.
- •Administrators new to the role, in which case, the rating should be based on a reasonable target, using district averages or averages of schools in similar situations.

This is accomplished in the following steps, undertaken by the administrator being evaluated and reviewed by the evaluator:

- Select appropriate survey measures aligned to the CCL: Connecticut School Leadership Standards.
- 2. Review baseline data on selected measures, which may require a fall administration of the survey in year one.
- 3. Set 1 target for growth on selected measures (or performance on selected measures when growth is not feasible to assess or performance is already high).
- 4. Later in the school year, administer surveys to relevant stakeholders.
- 5. Aggregate data and determine whether the administrator achieved the established target.
- 6. Assign a rating, using this scale:

| Exemplary | Proficient | Developing | Below Standard |
|-------------------------------|------------|---|---|
| Substantially exceeded target | Met target | Made substantial progress but did not meet target | Made little or no progress against target |

Establishing what results in having "substantially exceeded" the target or what constitutes "substantial progress" is left to the discretion of the evaluator and the administrator being evaluated in the context of the target being set. However, more than half of the rating of an administrator on stakeholder feedback must be based on an assessment of improvement over time.



Examples of Survey Applications

Example #1:

School #1 has mid-range student performance results and is working diligently to improve out-comes for all students. As part of a district-wide initiative, the school administers a climate survey to teachers, students and family members. The results of this survey are applied broadly to inform school and district planning as well as administrator and teacher evaluations. Baseline data from the previous year's survey show general high performance with a few significant gaps in areas aligned to the CCL: Connecticut School Leadership Standards. The principal, district Superintendent and the school leadership team selected one area of focus – building expectations for student achievement – and the principal identified leadership actions related to this focus area which are aligned with the CCL: Connecticut School Leadership Standards. At the end of the year, survey results showed that, although improvement was made, the school failed to meet its target.

| Measure and Target | Results (Target met?) | | | |
|--|---|--|--|--|
| Percentage of teachers and family members agreeing or strongly agreeing with the statement "Students are challenged to meet high expectations at the school" would increase from 71% to 77%. | No; results at the end of the year showed an increase of 3% to 74% of respondents agreeing or strongly agreeing with the statement. | | | |
| Stakeholder Feedback Rating: "Developing" | | | | |

Example #2:

School #2 is a low-performing school in a district that has purchased and implemented a 360° tool measuring a principal's leadership practice which collects feedback from teachers, the principal and the principal's supervisor. The resulting scores from this tool are incorporated in the district's administrator evaluation and support system as stakeholder input.

Baseline data from the prior year reflects room for improvement in several areas and the principal, her supervisor and the school leadership team decides to focus on ensuring a safe, high performing learning environment for staff and students (aligned with Performance Expectation #3). Together, the principal and her supervisor focus on the principal's role in establishing a safe, high-performing environment and identify skills to be developed that are aligned to this growth area. They then set a target for improvement based on specific measures in the survey, aiming for an increase of 7% in the number of stakeholders who agreed or strongly agreed that that there was growth in the identified area. Results at the end of the school year show that the principal had met her target, with an increase of 9%.

| Measure and Target | Results (Target met?) | | | |
|--|---|--|--|--|
| Percentage of teachers, family members and other respondents agreeing or strongly agreeing that the principal had taken effective action to establish a safe, effective learning environment would increase from 71% to 78%. | Yes; results at the end of the year showed an increase of 9% to 80% of respondents agreeing or strongly agreeing. | | | |
| Stakeholder Feedback Rating: "Proficient" | | | | |

The Student Outcomes Related Indicators capture the administrator's impact on student learning and comprise half of the final rating.

Student Outcomes Related Indicators includes two components:

- Student Learning, which counts for 45%; and
- •Teacher Effectiveness Outcomes, which counts for 5%.

Component #3: Student Learning (45%)

Student learning is assessed in equal weight by: (a) performance and progress on the academic learning measures in the state's accountability system for schools and (b) performance and growth on locally-determined measures. Each of these measures will have a weight of 22.5% and together they will account for 45% of the administrator's evaluation.

State Measures of Academic Learning

With the state's new school accountability system, a school's SPI—an average of student performance in all tested grades and subjects for a given school—allows for the evaluation of school performance across all tested grades, subjects and performance levels on state tests. The goal for all Connecticut schools is to achieve an SPI rating of 88, which indicates that on average all students are at the 'target' level.

Currently, the state's accountability system⁹ includes two measures of student academic learning:

1. School Performance Index (SPI) progress – changes from baseline in student achievement on Connecticut's standardized assessments.

PLEASE NOTE: SPI calculations will not be available for the 2015-16 school year due to the transition from state legacy tests to the Smarter Balanced Assessment. Therefore, 45% of an administrator's rating for Student Learning will be based on student growth and performance on locally determined measures.

2. SPI progress for student subgroups – changes from baseline in student achievement for subgroups on Connecticut's standardized assessments.

⁴ All of the current academic learning measures in the state accountability system assess status achievement of students or changes in status achievement from year to year. There are no true growth measures. If the state adds a growth measure to the accountability model, it is recommended that it count as 50% of a principal's state academic learning rating in Excelling schools, 60% in Progressing and Transition schools, and 70% in Review and Turnaround schools.



For a complete **definition of Connecticut's measures of student academic learning,** including a definition of the SPI see the SEED website.

Yearly goals for student achievement should be based on approximately 1/12 of the growth needed to reach 88, capped at 3 points per year. See below for a sample calculation to determine the SPI growth target for a school with an SPI rating of 52.

$$\frac{88 - 52}{12} = 3$$

Evaluation ratings for administrators on these state test measures are generated as follows:

Step 1: Ratings of SPI Progress are applied to give the administrator a score between 1 and 4, using the table below:

SPI Progress (all students and subgroups)

| SPI>=88 | Did not Maintain | Maintain | | |
|---------|--------------------------|---------------------------------------|---|-------------------------------------|
| | 1 | 4 | | |
| SPI<88 | < 50% target progress | 50-99 [%] target progress | 100-125 [%] target progress | > 125 [%] targ progress |
| | 1 | 2 | 3 | 4 |

PLEASE NOTE: Administrators who work in schools with two SPIs will use the average of the two SPI ratings to apply for their score.

Step 2: Scores are weighted to emphasize improvement in schools below the State's SPI target of 88 and to emphasize subgroup progress and performance in schools above the target. While districts may weigh the two measures according to local priorities for administrator evaluation, the following weights are recommended:

| SPI Progress | 100% minus subgroup % |
|------------------------|-----------------------------|
| SPI Subgroup Progress* | 10% per subgroup; up to 50% |

^{*}Subgroup(s) must exist in year prior and in year of evaluation



Below is a sample calculation for a school with two subgroups:

| Measure | Score | Weight | Summary Score |
|-------------------------|-------|--------|---------------|
| SPI Progress | 3 | .8 | 2.4 |
| SPI Subgroup 1 Progress | 2 | .1 | .2 |
| SPI Subgroup 2 Progress | 2 | .1 | .2 |
| | | TOTAL | 2.8 |

Step 3: The weighted scores in each category are summed, resulting in an overall state test rating that is scored on the following scale:

| Exemplary | Proficient | Developing | Below Standard |
|-----------------|------------|------------|----------------|
| At or above 3.5 | 2.5 to 3.4 | 1.5 to 2.4 | Less than 1.5 |

All protections related to the assignment of school accountability ratings (e.g., the minimum number of days a student must be enrolled in order for that student's scores to be included in an accountability measure) shall apply to the use of state test data for administrator evaluation.

For any school that does not have tested grades (such as a K-2 school), the entire 45% of an administrator's rating on student learning indictors is based on the locally-determined indicators described below.

Locally-Determined Measures (Student Learning Objectives)

Administrators establish three Student Learning Objectives (SLOs) on measures they select. In selecting measures, certain parameters apply:

- •All measures must align to Common Core State Standards and Connecticut Content Standards. In instances where there are no such standards that apply to a subject/grade level, districts must provide evidence of alignment to research-based learning standards.
- •At least one of the measures must focus on student outcomes from subjects and/or grades not assessed on state-administered assessments.
- •For administrators in high school, one measure must include the cohort graduation rate and the extended graduation rate, as defined in the State's approved application for flexibility under the Elementary and Secondary Education Act. All protections related to the assignment of school accountability ratings for cohort graduation rate and extended graduation rate shall apply to the use of graduation data for principal evaluation.
- •For administrators assigned to a school in "review" or "turnaround" status, indicators will align with the performance targets set in the school's mandated improvement plan.

| | SLO 1 | SLO ₂ SLO ₃ | |
|---|--|---|--|
| Elementary or Middle School Principal | Non-tested subjects or grades | Broad discretion | |
| High School Principal | Graduation (meets the non- tested grades or subjects | Broad discretion | |
| Elementary or Middle School AP | Non-tested subjects or grades | Broad discretion: Indicators may focus on student results from a subset of teachers, grade levels or subjects, consistent with the job responsibilities of the assistant principal being evaluated. | |
| High School AP | Graduation (meets the non- tested grades or subjects requirement) | Broad discretion: Indicators may focus on student results from a subset of teachers, grad levels or subjects, consistent with the job responsibilities of the assistant principal being evaluated. | |
| Central Office Administrator | (meets the non-tested grades or subjects requirement) Indicators may be based on results in the group of schools, group of students or subject area most relevant to the administrator's job responsibilities, or on district-wide student learning results. | | |

Beyond these parameters, administrators have broad discretion in selecting indicators, including, but not limited to:

- •Student performance or growth on state-administered assessments and/or district-adopted assessments not included in the state accountability measures (e.g., commercial content area assessments, Advanced Placement examinations, International Baccalaureate examinations).
- •Students' progress toward graduation in the school using strong predictive indicators, including but not limited to 9th and/or1oth grade credit accumulation and/or the percentage of students that pass 9th and/or 1oth grade subjects most commonly associated with graduation.



•Students' performance or growth on school-or classroom-developed assessments in subjects and grade levels for which there are not available state assessments. Below are a few examples of indicators, goals and SLOs for administrators:

| Grade Level | SLO |
|---------------------------------|---|
| 2nd Grade | Among second graders who remain enrolled in school and in good attendance from September to May, 80% will make at least one year's growth in reading as measured by MAP/NWEA assessments. |
| Middle School Science | 78 [%] of students will attain <i>proficient</i> or higher on the science inquiry strand of the CMT in May. |
| High School | 9th grade students will accumulate sufficient credits to be in good standing as sophomores by June. |
| Central Office Administrator | By June 1, 2014, the percentage of grade 3 students across the district (in all 5 elementary schools) reading at or above grade level will improve from 78% to 85%. (Curriculum Coordinator) |

The process for selecting measures and creating SLOs should strike a balance between alignment to district student learning priorities and a focus on the most significant school-level student learning needs. To do so, it is critical that the process follow a pre-determined timeline.

- •First, the district establishes student learning priorities for a given school year based on available data. These may be a continuation for multi-year improvement strategies or a new priority that emerges from achievement data.
- •The administrator uses available data to craft an improvement plan for the school/area. This is done in collaboration with other stakeholders and includes a manageable set of clear student learning targets.
- •The administrator chooses student learning priorities for her/his own evaluation that are (a) aligned to district priorities (unless the school is already doing well against those priorities) and (b) aligned with the school improvement plan.
- •The administrator chooses measures that best assess the priorities and develops clear and measurable SLOs for the chosen assessments/indicators (see the Administrator's SLO Handbook, SLO Form and SLO Quality Test).

- •The administrator shares the SLOs with her/his evaluator, informing a conversation designed to ensure that:
 - The objectives are adequately ambitious.
 - There is adequate data that can be collected to make a fair judgment about whether the administrator met the established objectives.
 - The objectives are based on a review of student characteristics (e.g., mobility, attendance, demographic and learning characteristics) relevant to the assessment of the administrator against the objective.
 - The professional resources are appropriate to supporting the administrator in meeting the performance targets.
- •The administrator and evaluator collect interim data on the SLOs to inform a mid-year conversation (which is an opportunity to assess progress and, as needed, adjust targets) and summative data to inform summative ratings.

Based on this process, administrators receive a rating for this portion, as follows

| Exemplary | Proficient | Developing | Below Standard |
|--|--|---|--|
| Met all 3 objectives and substantially exceeded at least 2 targets | Met 2 objectives and made at least substantial progress on the 3rd | Met 1 objective and made substantial progress on at least 1 other | Met o objectives OR Met 1 objective and did not make substantial progress on either of the other 2 |

Arriving at Student Learning Summative Rating

To arrive at an overall student learning rating, the ratings for the state assessment and the locally-determined ratings in the two components are plotted on this matrix:

| | | State Measures of Academic Learning | | | |
|-----------------------|---|-------------------------------------|--------------------|--------------------|----------------------------------|
| | | 4 | 3 | 2 | 1 |
| Logally | 4 | Rate Exemplary | Rate Exemplary | Rate Proficient | Gather further information |
| Locally Determined | 3 | Rate Exemplary | Rate Proficient | Rate Proficient | Rate Developing |
| Measures of Academic | 2 | Rate Proficient | Rate Proficient | Rate Developing | Rate Developing |
| Learning | 1 | Gather further information | Rate Developing | Rate Developing | Rate Below Standard |

Component #4: Teacher Effectiveness Outcomes (5%)

Teacher effectiveness outcomes – as measured by an aggregation of teachers' student learning objectives (SLOs) – make up 5% of an administrator's evaluation.

Improving teacher effectiveness outcomes is central to an administrator's role in driving improved student learning. That is why, in addition to measuring the actions that administrators take to increase teacher effectiveness – from hiring and placement to ongoing professional learning to feedback on performance – the administrator evaluation and support model also assesses the outcomes of all of that work.

As part of Connecticut's teacher evaluation state model, teachers are assessed in part on their accomplishment of SLOs. This is the basis for assessing administrators' contribution to teacher effectiveness outcomes. In order to maintain a strong focus on teachers setting ambitious SLOs for their evaluation, it is imperative that evaluators of administrators discuss with the administrator their strategies in working with teachers to set SLOs. Without attention to this issue, there is a substantial risk of administrators not encouraging teachers to set ambitious SLOs.

| Exemplary | Proficient | Developing | Below Standard |
|-----------------------|-----------------------|-----------------------|-----------------------|
| > 80% of teachers are | > 60% of teachers are | > 40% of teachers are | < 40% of teachers are |
| rated proficient or | rated proficient or | rated proficient or | rated proficient or |
| exemplary on the | exemplary on the | exemplary on the | exemplary on the |
| student learning | student learning | student learning | student learning |
| objectives portion | objectives portion | objectives portion | objectives portion |
| of their evaluation | of their evaluation | of their evaluation | of their evaluation |

- •Central Office Administrators will be responsible for the teachers under their assigned role.
- All other administrators will be responsible for the teachers they directly evaluate.

Summative Administrator Evaluation Rating

Summative Scoring

Every educator will receive one of four performance* ratings:

- 1. **Exemplary:** Substantially exceeding indicators of performance
- 2. Proficient: Meeting indicators of performance
- 3. **Developing**: Meeting some indicators of performance but not others
- 4. Below standard: Not meeting indicators of performance

^{*}The term "performance" in the above shall mean "progress as defined by specified indicators." Such indicators shall be mutually agreed upon, as applicable. Such progress shall be demonstrated by evidence (see Appendix 2).



Proficient represents fully satisfactory performance. It is the rigorous standard expected for most experienced administrators. Specifically, proficient administrators can be characterized as:

- Meeting expectations as an instructional leader;
- Meeting expectations in at least 3 other areas of practice;
- Meeting and making progress on 1 target related to stakeholder feedback;
- Meeting state accountability growth targets on tests of core academic subjects;
- Meeting and making progress on 3 student learning objectives aligned to school and district priorities; and
- Having more than 60% of teachers proficient on the student growth portion of their evaluation.

Supporting administrators to reach proficiency is at the very heart of this evaluation model.

Exemplary ratings are reserved for performance that significantly exceeds proficiency and could serve as a model for leaders district-wide or even statewide. Few administrators are expected to demonstrate exemplary performance on more than a small number of practice elements.

A rating of *developing* means that performance is meeting proficiency in some components but not others. Improvement is necessary and expected and two consecutive years at the developing level is, for an experienced administrator, a cause for concern. On the other hand, for administrators in their first year, performance rating of *developing* is expected. If, by the end of three years, performance is still rated *developing*, there is cause for concern.

A rating of *below standard* indicates performance that is below proficient on all components or unacceptably low on one or more components.

Determining Summative Ratings

The rating will be determined using the following steps:

- Determining a Leader Practice Rating;
- 2. Determining an Student Outcomes Rating; and
- 3. Combining the two into an overall rating using the Summative Matrix.



Each step is illustrated below:

A. PRACTICE: Leadership Practice (40%) + Stakeholder Feedback (10%) = 50%

The practice rating derives from an administrator's performance on the six performance expectations of the Common Core of Leading Evaluation Rubric (CCL) and the one stakeholder feedback target. The observation of administrator performance and practice counts for 40% of the total rating and stakeholder feedback counts for 10% of the total rating. Simply multiply these weights by the component scores to get the category points. The points are then translated to a rating using the rating table below.

| Component | Score (1-4) | Weight | Summary Score | |
|------------------------------------|-------------|--------|---------------|--|
| Observation of Leadership Practice | 2 | 40 | 80 | |
| Stakeholder Feedback | 3 | 10 | 30 | |

TOTAL LEADER PRACTICE-RELATED POINTS

110

| Leader Practice-Related Points | Leader Practice-Related Rating | | |
|--------------------------------|--------------------------------|--|--|
| 50-80 | Below Standard | | |
| 81-126 | Developing | | |
| 127-174 | Proficient | | |
| 175-200 | Exemplary | | |

B. OUTCOMES: Student Learning (45%) + Teacher Effectiveness Outcomes (5%) = 50%

The outcomes rating is derived from student learning – student performance and progress on academic learning measures in the state's accountability system (SPI) and student learning objectives – and teacher effectiveness outcomes. As shown in the **Summative Rating Form**, state reports provide an assessment rating and evaluators record a rating for the student learning objectives agreed to in the beginning of the year. Simply multiply these weights by the component scores to get the category points. The points are then translated to a rating using the rating table page 82.

| Component | Score (1-4) | Weight | Points (score x weight) | |
|--|-------------|--------|----------------------------|--|
| Student Learning (SPI Progress and SLOs) | 3 | 45 | 135 | |
| Teacher Effectiveness Outcomes | 2 | 5 | 10 | |

TOTAL STUDENT OUTCOMES-RELATED POINTS

145

| Student Outcomes Related Indicators Points | Student Outcomes Related Indicators Rating | | |
|---|---|--|--|
| 50-80 | Below Standard | | |
| 81-126 | Developing | | |
| 127-174 | Proficient | | |
| 175-200 | Exemplary | | |

C. OVERALL: Leader Practice + Student Outcomes

The overall rating combines the practice and outcomes ratings using the matrix below. Using the ratings determined for each major category: Student Outcomes-Related Indicators and Leader Practice-Related Indicators, follow the respective column and row to the center of the matrix. The point of intersection indicates the summative rating. For the example provided, the Leader Practice-Related rating is developing and the Student Outcomes-Related rating is proficient. The summative rating is therefore proficient.

If the two major categories are highly discrepant (e.g., a rating of *exemplary* for Leader Practice and a rating of *below standard* for Student Outcomes), then the evaluator should examine the data and gather additional information in order to determine a summative rating.

| | | Overall Leader Practice Rating | | | |
|--|---|----------------------------------|--------------------|--------------------|----------------------------------|
| | | 4 | 3 | 2 | 1 |
| Overall Student Outcomes Rating | 4 | Rate Exemplary | Rate Exemplary | Rate Proficient | Gather further information |
| | 3 | Rate Exemplary | Rate Proficient | Rate Proficient | Rate Developing |
| | 2 | Rate Proficient | Rate Proficient | Rate Developing | Rate Developing |
| | 1 | Gather further information | Rate Developing | Rate Developing | Rate Below Standard |

Adjustment of Summative Rating:

Summative ratings must be completed for all administrators by June 30 of a given school year. Should state standardized test data not yet be available at the time of a summative rating, a rating must be completed based on evidence that is available. When the summative rating for an administrator may be significantly affected by state standardized test data, the evaluator should recalculate the administrator's final summative rating when the data is available and submit the adjusted rating not later than September 15. These adjustments should inform goal setting in the new school year.

Definition of Effectiveness and Ineffectiveness

Each district shall define effectiveness and ineffectiveness utilizing a pattern of summative ratings derived from the new evaluation system. A pattern may consist of a pattern of one rating. The state model recommends the following patterns:

Novice administrators shall generally be deemed effective if said administrator receives at least two sequential proficient ratings, one of which must be earned in the fourth year of a novice administrator's career. A *below standard* rating shall only be permitted in the first year of a novice administrator's career, assuming a pattern of growth of developing in year two and two sequential proficient ratings in years three and four.

An experienced administrator shall generally be deemed ineffective if said administrator receives at least two sequential *developing* ratings or one *below standard* rating at any time.



Dispute-Resolution Process

The local or regional board of education shall include a process for resolving disputes in cases where the evaluator and administrator cannot agree on goals/objectives, the evaluation period, feedback or the professional development plan. When such agreement cannot be reached, the issue in dispute will be referred for resolution to a subcommittee of the professional development and evaluation committee (PDEC). The superintendent and the respective collective bargaining unit for the district will each select one representative from the PDEC to constitute this subcommittee, as well as a neutral party, as mutually agreed upon between the superintendent and the collective bargaining unit. In the event that the designated committee does not reach a unanimous decision, the issue shall be considered by the superintendent whose decision shall be binding (see Appendix 2).

Appendix 1

Flexibilities to the Guidelines for Educator Evaluation Adopted by Connecticut State Board of Education on February 6, 2014

Section 2.9: Flexibility Components

Local and regional school districts may choose to adopt one or more of the evaluation plan flexibility components described within Section 2.9, in mutual agreement with district's professional development and evaluation committee pursuant to 10-151b(b) and 10-220a(b), to enhance implementation. Any district that adopts flexibility components in accordance with this section in the 2013-14 school year shall, within 30 days of adoption of such revisions by its local or regional board of education, and no later than March 30, 2014, submit their plan revisions to the State Department of Education (SDE) for its review and approval. For the 2014-15 and all subsequent school years, the submission of district evaluation plans for SDE review and approval, including flexibility requests, shall take place no later than the annual deadline set by the SDE.

- a. Each teacher, through mutual agreement with his/her evaluator, will select 1 goal/objective for student growth. For each goal/objective, each teacher, through mutual agreement with his/her evaluator, will select multiple Indicators of Academic Growth and Development (IAGD) and evidence of those IAGDs based on the range of criteria used by the district. For any teacher whose primary responsibility is not the direct instruction of students, the mutually agreed upon goal/objective and indicators shall be based on the assigned role of the teacher.
- b. One half (or 22.5%) of the indicators of academic growth and development used as evidence of whether goal/objective is met shall be based on standardized indicators other than the state test (CMT, CAPT, or SBAC) for the 2014-15 academic year, pending federal approval. Other standardized indicators for other grades and subjects, where available, may be used. For the other half (22.5%) of the indicators of academic growth and development, there may be:
- 1. A maximum of one additional standardized indicator other than the state test (CMT, CAPT or SBAC) for the 2014-15 academic year, pending federal approval, if there is mutual agreement, subject to the local dispute resolution procedure as described in 1.3.
- 2. A minimum of one non-standardized indicator.
- c. Teachers who receive and maintain an annual summative performance evaluation designation of proficient or exemplary (or the equivalent annual summative ratings in a pre- existing district evaluation plan) during the 2012-13 or any subsequent school year and who are not first or second year teachers shall be evaluated with a minimum of one formal in-class observation no less frequently than once every three years, and three informal in-class observations conducted in accordance with Section 2.3(2)(b)(1) and 2.3(2)(b)(2) in all other years, and shall complete one review of practice every year. Teachers with proficient or exemplary designations may receive a formal in-class observation if an informal



observation or review of practice in a given year results in a concern about the teacher's practice. For non-classroom teachers, the above frequency of observations shall apply in the same ways, except that the observations need not be in-classroom (they shall instead be conducted in appropriate settings). All other teachers, including first and second year teachers and teachers who receive a performance evaluation designation of below standard or developing, will be evaluated according to the procedures in 2.3(2)(c) and 2.3(2)(d). All observations shall be followed with timely feedback. Examples of non-classroom observations or reviews of practice include but are not limited to: observations of data team meetings, observations of coaching/mentoring other teachers, reviews of lesson plans or other teaching artifacts.

Flexibilities to the Guidelines for Educator Evaluation Adopted by Connecticut State Board of Education on February 6, 2014

Section 2.10: Data Management Protocols

- a. On or before September 15, 2014 and each year thereafter, professional development and evaluation committees established pursuant to 10-220a shall review and report to their board of education the user experience and efficiency of the district's data management systems/platforms being used by teachers and administrators to manage evaluation plans.
- b. For implementation of local evaluation plans for the 2014-15 school year, and each year thereafter, data management systems/platforms to be used by teachers and administrators to manage evaluation plans shall be selected by boards of education with consideration given to the functional requirements/needs and efficiencies identified by professional development and evaluation committees.
- c. For implementation of local evaluation plans for the 2014-15 school year, and each year thereafter, educator evaluation plans shall contain guidance on the entry of data into a district's data management system/platform being used to manage/administer the evaluation plan and on ways to reduce paperwork and documentation while maintaining plan integrity. Such guidance shall:
 - 1. Limit entry only to artifacts, information and data that is specifically identified in a teacher or administrator's evaluation plan as an indicator to be used for evaluating such educators, and to optional artifacts as mutually agreed upon by teacher/administrator and evaluator;
 - 2. Streamline educator evaluation data collection and reporting by teachers and administrators;
 - 3. Prohibit the SDE from accessing identifiable student data in the educator evaluation data management systems/platforms, except as needed to conduct the audits mandated by C.G.S. 10-151b(c) and 10-151i, and ensure that third-party organizations keep all identifiable student data confidential;



- 4. Prohibit the sharing or transference of individual teacher data from one district to another or to any other entity without the teacher or administrator's consent, as prohibited by law;
- 5. Limit the access of teacher or administrator data to only the primary evaluator, superintendent or his/her designee, and to other designated professionals directly involved with evaluation and professional development processes. Consistent with Connecticut General Statutes, this provision does not affect the SDE's data collection authority;
- 6. Include a process for logging the names of authorized individuals who access a teacher or administrator's evaluation information.
- d. The SDE's technical assistance to school districts will be appropriate to the evaluation and support plan adopted by the district, whether or not the plan is the state model.

Appendix 2

CT State Board of Education-Adopted Revisions: Guidelines for Educator Evaluation May 7, 2014

Dispute-Resolution Process

(3) In accordance with the requirement in the 1999 Connecticut Guidelines for Teacher Evaluation and Professional Development, in establishing or amending the local teacher evaluation plan, the local or regional board of education shall include a process for resolving disputes in cases where the evaluator and teacher cannot agree on goals/objectives, the evaluation period, feedback or the professional development plan. As an illustrative example of such a process (which serves as an option and not a requirement for districts), when such agreement cannot be reached, the issue in dispute may be referred for resolution to a subcommittee of the professional development and evaluation committee (PDEC). In this example, the superintendent and the respective collective bargaining unit for the district may each select one representative from the PDEC to constitute this subcommittee, as well as a neutral party as mutually agreed upon between the superintendent and the collective bargaining unit. In the event the designated committee does not reach a unanimous decision, the issue shall be considered by the superintendent whose decision shall be binding. This provision is to be utilized in accordance with the specified processes and parameters regarding goals/objectives, evaluation period, feedback, and professional development contained in this document en- titled "Connecticut Guidelines for Educator Evaluation." Should the process established as required by the document entitled "Connecticut Guidelines for Educator Evaluation," dated June 2012 not result in resolution of a given issue, the determination regarding that issue shall be made by the superintendent. An example will be provided within the State model.

Rating System

2.1: 4-Level Matrix Rating System

- (1) Annual summative evaluations provide each teacher with a summative rating aligned to one of four performance evaluation designators: Exemplary, Proficient, Developing and Below Standard.
 - (a) The performance levels shall be defined as follows:
 - Exemplary Substantially exceeding indicators of performance
 - Proficient Meeting indicators of performance
 - Developing Meeting some indicators of performance but not others
 - Below standard Not meeting indicators of performance



The term "performance" in the above shall mean "progress as defined by specified indicators." Such indicators shall be mutually agreed upon, as applicable. Such progress shall be demonstrated by evidence. The SDE will work with PEAC to identify best practices as well as issues regarding the implementation of the 4-Level Matrix Rating System for further discussion prior to the 2015-16 academic year.

CT State Board of Education-Adopted Revisions: Guidelines for Educator Evaluation

45% Student Growth Component

- (c) One half (22.5%) of the indicators of academic growth and development used as evidence of whether goals/objectives are met shall not be determined by a single, isolated standardized test score, but shall be determined through the comparison of data across assessments administered over time, including the state test for those teaching tested grades and subjects or another standardized indicator for other grades and subjects where available. A state test can be used only if there are interim assessments that lead to that test, and such interim assessments shall be included in the overall score for those teaching tested grades and subjects. Those without an available standardized indicator will select, through mutual agreement, subject to the local dispute-resolution procedure as described in section 1.3, an additional non-standardized indicator.
 - a. For the 2015-16 academic year, the required use of state test data is suspended, pending federal approval, pursuant to PEAC's flexibility recommendation on January 29, 2014 and the State Board of Education's action on February 6, 2014.
 - b. Prior to the 2015-16 academic year, the SDE will work with PEAC to examine and evolve the system of standardized and non-standardized student learning indicators, including the use of interim assessments that lead to the state test to measure growth overtime.

For the other half (22.5%) of the indicators of academic growth and development, there may be:

- a. A maximum of one additional standardized indicator, if there is mutual agreement, subject to the local dispute resolution procedure as described in section 1.3.
- b. A minimum of one non-standardized indicator.

