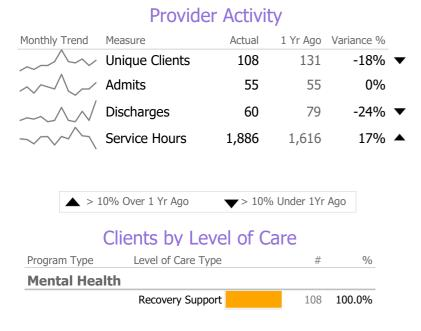
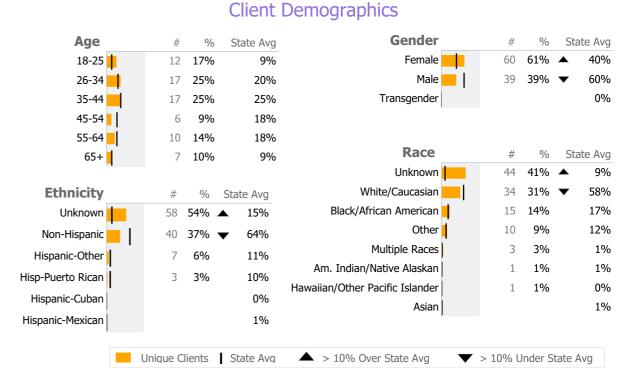
Reporting Period: July 2023 - June 2024 (Data as of Sep 10, 2024)





Survey Data Not Available

Olmstead Program

Advocacy Unlimited

Services

Mental Health - Recovery Support - Other

Connecticut Dept of Mental Health and Addiction Services Program Quality Dashboard

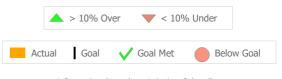
Reporting Period: July 2023 - June 2024 (Data as of Sep 10, 2024)

Program Activity

Measure	Actual	1 Yr Ago	Variance %	
Unique Clients	6	11	-45%	•
Admits	3	4	-25%	•
Discharges	2	8	-75%	•
Service Hours	3	12	-75%	•

Data Submitted to DMHAS by Month Feb Mar Apr May Jun % Months Submitted Admissions Discharges

1 or more Records Submitted to DMHAS



* State Avg based on 1 Active Other Programs

17%

8%

8%

Connecticut Dept of Mental Health and Addiction Services Program Quality Dashboard

Reporting Period: July 2023 - June 2024 (Data as of Sep 10, 2024)

Program Activity

Measure	Actual	1 Yr Ago	Variance %	
Unique Clients	103	121	-15%	▼
Admits	52	51	2%	
Discharges	58	71	-18%	•
Service Hours	1,883	1,604	17%	•

Data Submitted to DMHAS by Month

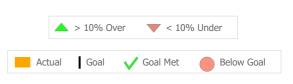
Jul Aug Sep Oct Nov Dec Jan Feb Mar Apr May Jun % Months Submitted

Admissions

Discharges

Services

1 or more Records Submitted to DMHAS



* State Avg based on 2 Active Peer Based Mentoring Programs