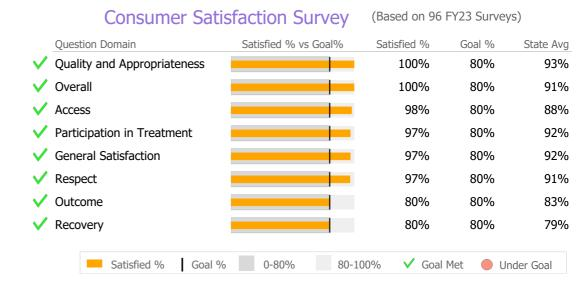
Yale University-Behavioral Health

New Haven, CT

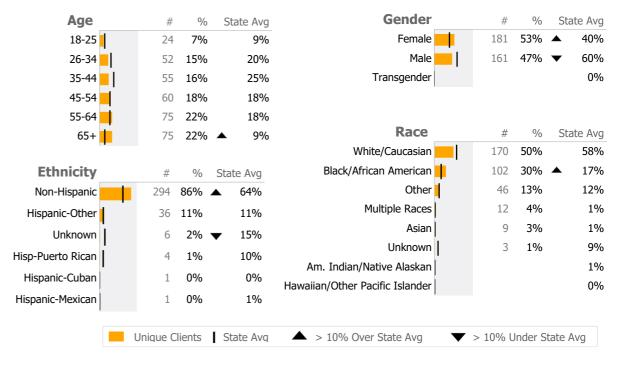
Connecticut Dept of Mental Health and Addiction Services
Provider Quality Dashboard

Reporting Period: July 2023 - June 2024 (Data as of Sep 10, 2024)

Provider Activity Monthly Trend Measure Actual 1 Yr Ago Variance % **Unique Clients** 342 293 17% 98% 🔺 Admits 113 57 Discharges 79 32% 🔺 60 Service Hours 2,327 2,378 -2% ▼ > 10% Under 1Yr Ago ▲ > 10% Over 1 Yr Ago Clients by Level of Care Program Type Level of Care Type % **Mental Health** Outpatient 342 100.0%



Client Demographics



Outpatient Services

Yale University-Behavioral Health

Mental Health - Outpatient - Standard Outpatient Reporting Period: July 2023 - June 2024 (Data as of Sep 10, 2024)

Connecticut Dept of Mental Health and Addiction Services Program Quality Dashboard

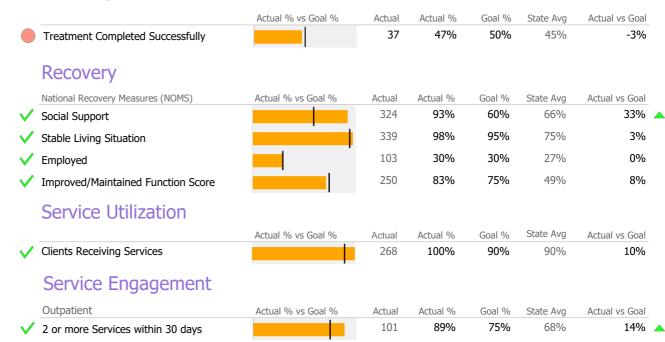
Program Activity

Measure	Actual	1 Yr Ago	Variance %	
Unique Clients	342	293	17%	•
Admits	113	57	98%	•
Discharges	79	60	32%	•
Service Hours	2,327	2,378	-2%	

Data Submission Quality

Data Entry	A	ctual	State Avg	
✓ Valid NOMS Data		99%	89%	
On-Time Periodic		Actual	State Avg	
✓ 6 Month Updates		95%	54%	
Diagnosis		Actual	State Avg	
✓ Valid Axis I Diagnosis		100%	98%	

Discharge Outcomes





	Jul	Aug	Sep	Oct	Nov	Dec	Jan	Feb	Mar	Apr	May	Jun	% Months Submitted
Admissions													100%
Discharges													100%
Services													100%
	1 or mo	ore Reco	rds Subn	nitted to	DMHAS								



^{*} State Avg based on 79 Active Standard Outpatient Programs